THE BOARD OF SUPERVISORS OF THE COUNTY OF STANISLAUS BOARD ACTION SUMMARY

DEPT: Treasurer / Tax Collector

BOARD AGENDA:6.B.16 AGENDA DATE: June 23, 2020

SUBJECT:

Acceptance of the Stanislaus County Treasury Pool April 2020 Monthly Investment Report

BOARD ACTION AS FOLLOWS:

RESOLUTION NO. 2020-0304

		, Seconded by Supervisor	Berryhill
and approved by the	following vote,		
Ayes: Supervisors:	Chiesa, Withrow, Berryh	III, DeMartini and Chairwoman Olsen	
Noes: Supervisors:	None		
Abstaining: Supervis	or: None		

- 1)XApproved as recommended2)Denied3)Approved as amended4)Other:

MOTION:

ATTEST: ELIZABETH A. KING, Clerk of the Board of Supervisors

THE BOARD OF SUPERVISORS OF THE COUNTY OF STANISLAUS AGENDA ITEM

DEPT: Treasurer / Tax Collector

BOARD AGENDA:6.B.16 AGENDA DATE: June 23, 2020

CONSENT: 📈

CEO CONCURRENCE: YES

4/5 Vote Required: No

SUBJECT:

Acceptance of the Stanislaus County Treasury Pool April 2020 Monthly Investment Report

STAFF RECOMMENDATION:

- 1. Accept the April 2020 Investment Report for the Stanislaus County Treasury Pool.
- 2. Authorize the Chairwoman of the Board of Supervisors to sign on behalf of the Board that the report has been reviewed and accepted.

DISCUSSION:

On April 16, 1996, the Board of Supervisors enacted Code Sections 2.30.010 through 2.30.040. This provided for a comprehensive policy of investment delegation and oversight, including:

- Delegation of day-to-day investment to the County Treasurer-Tax Collector;
- Qualifications for the Office of County Treasurer-Tax Collector; and
- Establishment of a Treasury Pool Oversight Committee.

On June 25, 2019, the Board of Supervisors reviewed and adopted revisions to the Investment Policy (Policy), effective July 1, 2019. Revisions to the Policy were prepared by the Stanislaus County Treasurer-Tax Collector and reviewed for conformity with California State law by the Treasury Oversight Committee members comprised of the County Auditor-Controller, the County Superintendent of Schools' designee, and a member of the public familiar with investments.

The Policy includes language that mandates the preparation of the monthly report and provides guidelines for its contents. Each monthly report contains a summary along with sufficient detail to show investment activity and compliance with legal and policy directives. The report is prepared by the Stanislaus County Treasurer-Tax Collector's Office, reviewed by the Treasurer-Tax Collector for conformity with the Stanislaus County Treasury Pool Investment Policy, and distributed to the Treasury Pool Oversight Committee.

The Stanislaus County Treasury Pool yield to maturity for April 2020 was 2.03%. The Average-Days-to-Maturity at the end of April was 464 days. With the current cash flow and investment schedule, the Treasury is projecting sufficient cash to meet historical cash needs for the next six months, through the end of October 2020. To provide

additional information regarding the composition of the Treasury Pool and the diversity of holdings, the Treasurer-Tax Collector's monthly investment report includes the composition of the pool, as provided by the Auditor-Controller, a comparison of the Treasury Pool investment holdings year-on-year, and a comparison of the Stanislaus County Treasury Pool to similar investment pools in the eight comparable counties. It should be noted that differences in size, cash flow, need, and composition of funds greatly impact the strategy used and that earnings rates will fluctuate over time.

During the month of April 2020, the balance in Stanislaus County's Dreyfus money market account exceeded 20% for seven consecutive days. The large receipt of CARES (Covid-19) funding on April 22nd precipitated this overage. On April 30th, our portfolio was brought back into compliance with our current investment policy. As a preventative control, Treasury placed a ceiling on the balance that may accumulate in our money market account.

In addition to retaining the new charts incorporated into March 2020's monthly investment report, two additional charts were added for April 2020. These charts attempt to highlight the county's highest overall cash and investments balance ever attained. This peak is predominately related to the receipt of \$96.1 million of CARES Coronavirus Relief Funds from the United States Treasury. Moreover, the month of April typically results in an apex of cash and investments via increased receipts, being primarily derived from second installment property tax payments.

Upon acceptance and signature of the Chairwoman, the report can be viewed on the Stanislaus County Treasurer-Tax Collector's Office website at <u>http://www.stancounty.com/tr-tax/treasury.shtm</u>.

POLICY ISSUE:

Section 27133(e) of the State of California Government Code requires that the Treasurer of any county having an Oversight Committee prepare an investment report for said Committee. Section 2.30.040 of the Stanislaus County Code establishes the Treasury Oversight Committee and the Stanislaus County Investment Policy further mandates preparation, review, and acceptance of the investment report.

FISCAL IMPACT:

As part of the administration of the Pool, costs associated with the report (estimated at approximately \$800 per month) are deducted from interest earnings before distribution is made to the participating agencies' funds.

BOARD OF SUPERVISORS' PRIORITY:

The recommended actions are consistent with the Board's priority of *Delivering Efficient Public Services and Community Infrastructure* by providing transparency and adherence to the law through the issuance of monthly investment reports.

STAFFING IMPACT:

There is no staffing impact associated with acceptance of the Treasury Pool's April 2020 Monthly Investment Report. Existing Department staff prepares the monthly report.

CONTACT PERSON:

Nathan Amarante, Chief Deputy Treasurer

ATTACHMENT(S):

1. April 2020 Monthly Investment Report

OFFICE OF TREASURER/TAX COLLECTOR

Donna Rilev Treasurer/Tax Collector

PO Box 3052. Modesto, CA 95353-0859 Phone: 209.525.6524 Fax: 209.525-4333



Striving to be the Best

County of Stanislaus Treasury Pool Monthly Investment Report April 2020

The Stanislaus County Treasury Pool yield to maturity for April 2020 was 2.03%. The Average-Days-to-Maturity at the end of April was 464 days.

With our current cash flow and investment schedule, we will have sufficient cash to meet our historical cash needs for the next six months, through the end of October 2020.

The portfolio has been reviewed by both the Treasurer/Tax Collector and the Assistant Treasurer/Tax Collector for compliance with the investment policy. The MUFG Union Bank custodial statement has been reviewed by both the Treasurer/Tax Collector and the Assistant Treasurer/Tax Collector for accuracy and completeness. The custodial statement is the source of market valuation for securities held by our custodial agent. All other securities are valued at cost.

The Treasury Monthly Investment Report for April 2020 has been forwarded to the Treasury Oversight lømmittee members.

Nathan Amarante, Chief Deputy Treasurer Date

olores Sarenana, Assistant Treasurer/Tax Collector

Donna Riley, Treasurer/Tax Collector

Date

The County of Stanislaus Board of Supervisors has reviewed and accepted the April 2020 Treasurer's Monthly Investment Report.

Chairwoman, Board of Supervisors



STANISLAUS COUNTY SHORT-TERM INVESTMENT POOL SUMMARY APRIL 30, 2020

CASHFLOW:	APRIL 2020	YTD FY 2019/2020	APRIL 2019	١	/TD FY 2018/2019
BEG. CASH BALANCE	\$ 1,555,464,244.72	\$ 1,547,839,684.60	\$ 1,437,115,055.20	\$	1,402,455,043.23
RECEIPTS	461,456,505.55	2,818,307,481.07	370,576,869.35		2,597,448,944.49
DISBURSEMENTS	(233,520,961.40)	(2,582,747,376.80)	(252,871,474.11)		(2,445,083,537.28)
ENDING CASH BALANCE	\$ 1,783,399,788.87	\$ 1,783,399,788.87	\$ 1,554,820,450.44	\$	1,554,820,450.44

INTEREST INCOME:	APRIL 2020		YTD FY 2019/2020	APRIL 2019	Y	TD FY 2018/2019
INTEREST RECEIVED	\$ 3,071,406.58	\$	30,006,356.31	\$ 3,255,690.92	\$	22,682,819.80
TREASURY EXPENSE	(62,309.00))	(623,090.00)	(67,765.65)		(676,736.70)
AUDITOR EXPENSE	(12,969.00))	(129,690.00)	(12,605.59)		(125,884.82)
NET DISTRIBUTION	\$ 2,996,128.58	\$	29,253,576.31	\$ 3,175,319.68	\$	21,880,198.28

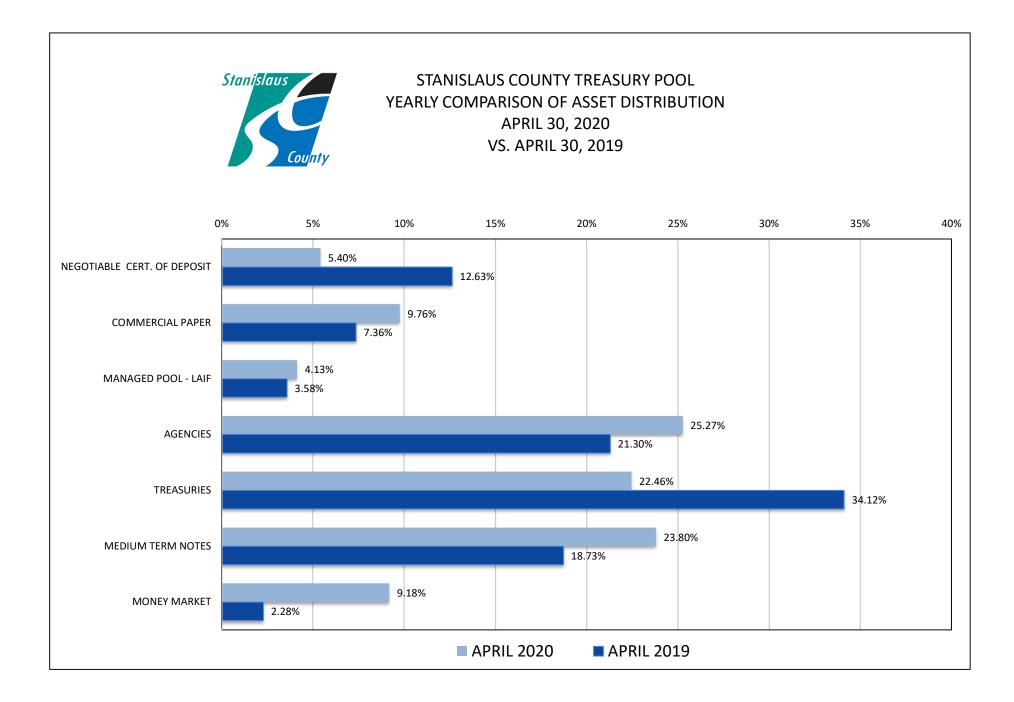
	DOLLAR	MARKET	MAX INVEST.	INVESTMENTS	MAX DAYS	AVG DAYS	YTM
BALANCE - 04/30/2020	COST	VALUE	AS % OF TOTAL	AS % OF TOTAL	TO MATURE	TO MATURE	360 EQUIV.
NEGOTIABLE CERT. OF DEPOSIT	\$ 85,013,879.59	\$ 85,143,570.00	30.00%	5.40%	1,825	103	1.59%
COMMERCIAL PAPER	153,723,115.28	154,755,510.00	40.00%	9.76%	270	89	1.53%
MANAGED POOL - LAIF	65,000,000.00	65,486,265.98		4.13%		1	1.42%
AGENCIES	397,937,107.60	405,862,882.50		25.27%	1,825	878	2.06%
TREASURIES	353,699,147.72	362,365,750.00		22.46%	1,825	394	2.53%
MEDIUM TERM NOTES	374,858,572.81	382,079,895.90	30.00%	23.80%	1,825	586	2.66%
MONEY MARKET	144,630,393.02	144,630,393.02		9.18%		1	0.17%
TOTAL INVESTMENTS	\$ 1,574,862,216.02	\$ 1,600,324,267.40		100.00%		464	2.03%
BOOK CASH BALANCE	208,537,572.85	208,537,572.85					
TOTAL	\$ 1,783,399,788.87	\$ 1,808,861,840.25					

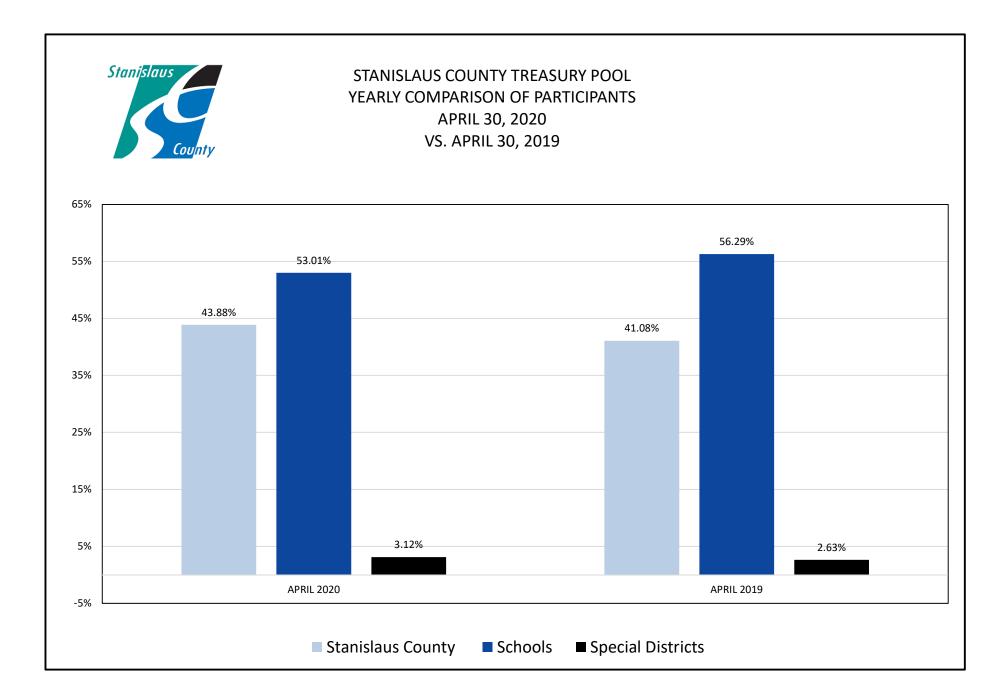
BOOK & BANK BALANCE RECONCILIATION:

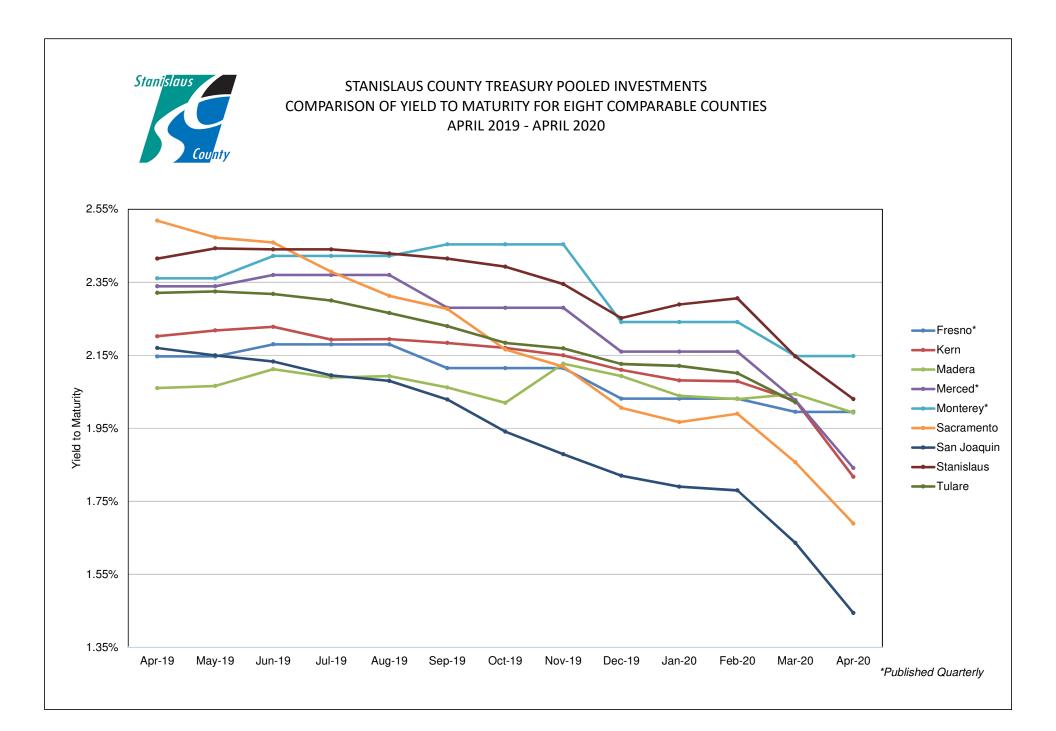
ORACLE FMS/TREASURY ENDING BOOK CASH BALANCE	\$	207,926,252.87
TREASURY DEPOSITS IN TRANSIT (VAULT)	Ŧ	611,319.98
BANK RETURNED CHECKS		0.00
BOOK CASH BALANCE	\$	208,537,572.85
UNRECORDED BANK ITEMS		
TREASURY/TAXES CREDIT CARD REVENUE		(834,618.69)
TREASURY DEPOSITS IN TRANSIT (CASH/COIN SHIPMENTS)		0.00
TREASURY CASH ON HAND (VAULT)		(611,319.98)
UNRECORDED BOOK ITEMS		
BANK CREDITS/REVENUE (4/30)		151,412.44
BANK DEBITS/WITHDRAWALS (4/30)		(6,369,480.62)
BANK RETURNED CHECKS		0.00
BANK BALANCE	\$	200,873,566.00

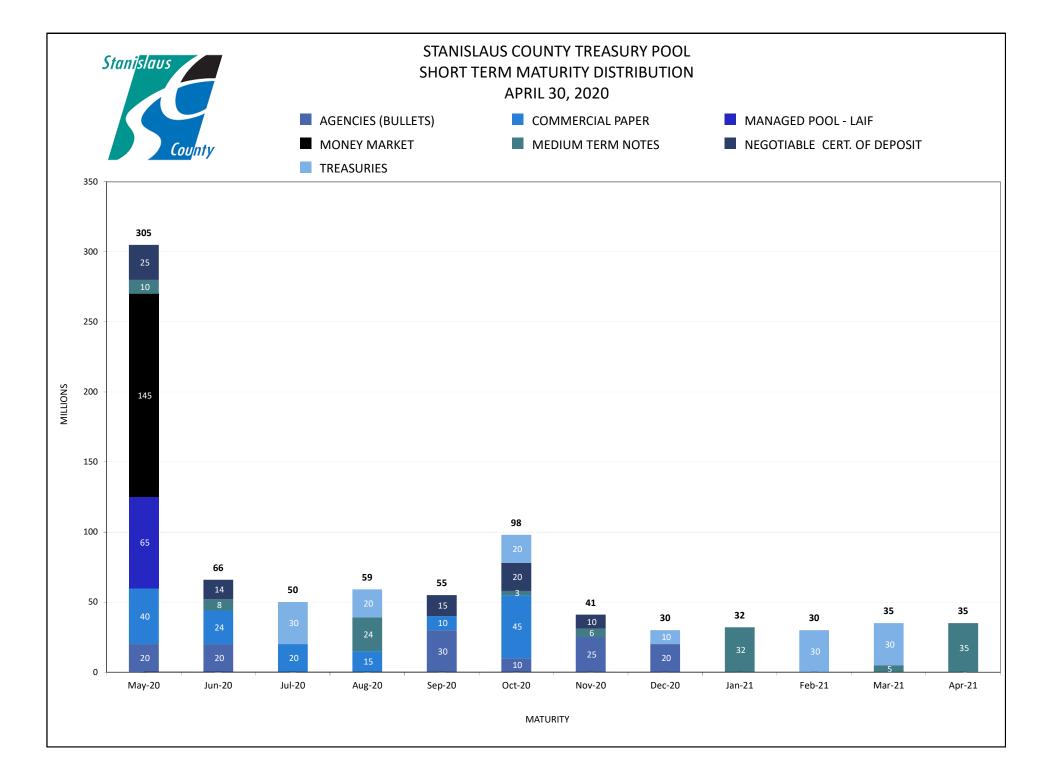
ORACLE FMS TOTAL INVESTMENTS RECONCILIATION:

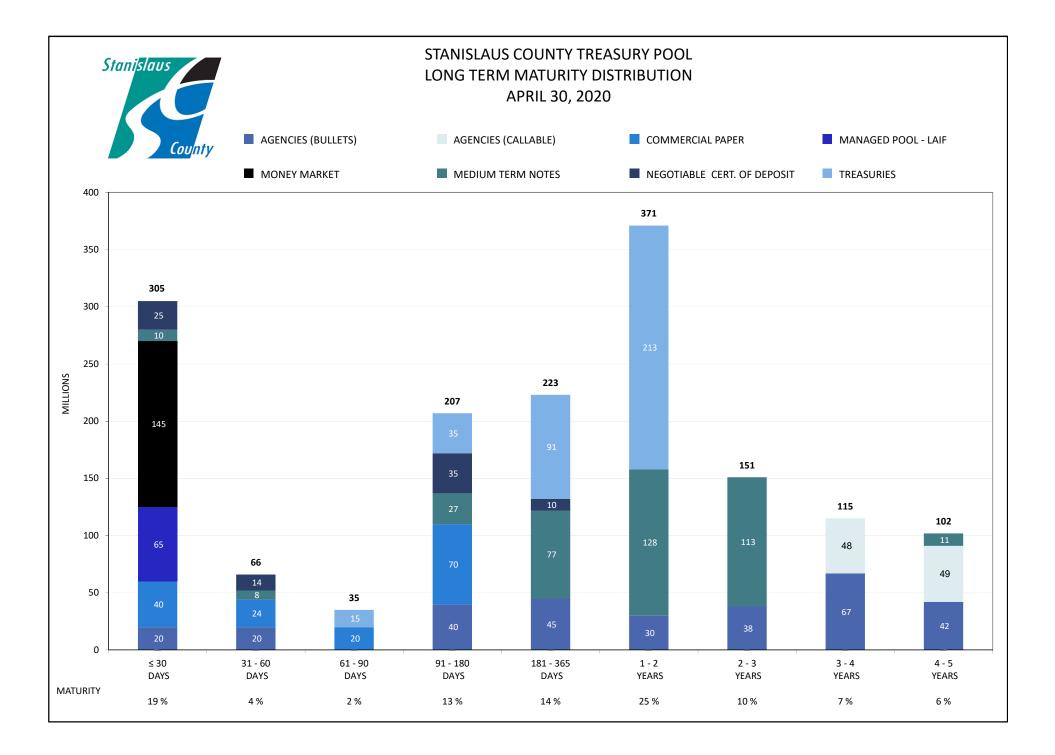
POOLED CASH - ALL FUNDS ON DEPOSIT	\$ 1,753,034,587.60
OUTSTANDING CHECKS/TRANSACTIONS	31,821,269.47
UNDISTRIBUTED YTD INTEREST	3,071,406.58
05/01/2020 DEPOSIT PERMITS (RECEIVABLES) POSTED TO 04/30/2020	(4,527,474.78)
TOTAL	\$ 1,783,399,788.87

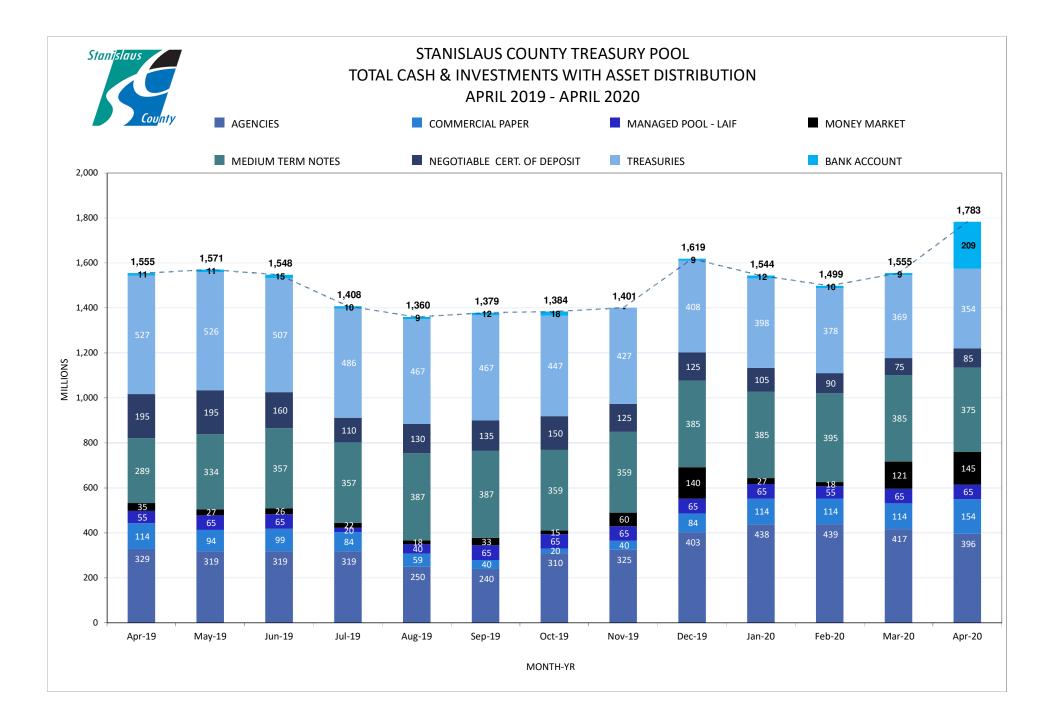


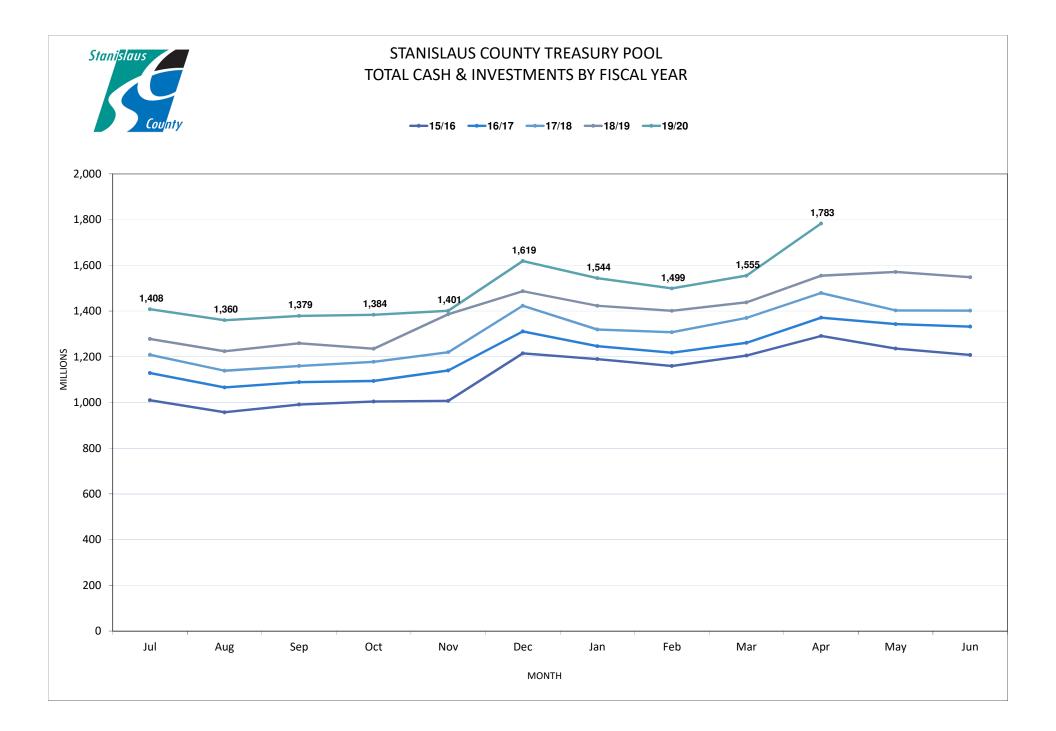














STANISLAUS COUNTY TREASURY POOL INTEREST ON INVESTMENTS APRIL 2020

	90110/11	90115	90125	90130/31	90132/33	90140	90165			
	CERTIFICATE OF	COMMERCIAL	MANAGED	AGENCIES	TREASURIES	MED. TERM	MONEY	SYMPRO		
DATE	DEPOSIT	PAPER	FUNDS	COUP./DISC.	COUP./DISC.	NOTES	MARKET	TOTAL	ORACLE	VARIANCE
1	\$-	\$-	\$-	\$ 131,250.00	\$-	\$-	\$-	\$ 131,250.00	\$ 131,250.00	\$-
2	549,000.00	-	-	-	-	-	14,965.51	563,965.51	563,965.51	-
3	-	-	-	-	-	-	-	-	-	-
4	-	-	-	-	-	-	-	-	-	-
5	-	-	-	-	-	-	-	-	-	-
6	-	-	-	-	-	-	-	-	-	-
7	-	-	-	-	-	-	-	-	-	-
8	-	-	-	-	-	-	-	-	-	-
9	-	-	-	50,000.00	-	-	-	50,000.00	50,000.00	-
10	-	-	-	-	-	-	-	-	-	-
11	-	-	-	-	-	-	-	-	-	-
12	-	-	-	-	-	-	-	-	-	-
13	-	-	-	45,750.00	-	609,900.00	-	655,650.00	655,650.00	-
14	-	-	-	-	-	-	-	-	-	-
15	-	-	-	-	119,852.80	236,250.00	-	356,102.80	356,102.80	-
16	-	-	270,686.79	47,500.00	-	-	-	318,186.79	318,186.79	-
17	-	-	-	-	-	-	-	-	-	-
18	-	-	-	-	-	-	-	-	-	-
19	-	-	-	-	-	-	-	-	-	-
20	-	-	-	-	-	-	-	-	-	-
21	-	-	-	-	-	112,288.46	-	112,288.46	112,288.46	-
22	-	-	-	-	-	-	-	-	-	-
23	-	-	-	-	-	-	-	-	-	-
24	-	-	-	-	-	-	-	-	-	-
25	-	-	-	-	-	-	-	-	-	-
26	-	-	-	-	-	-	-	-	-	-
27	-	-	-	-	-	205,861.25	-	205,861.25	205,861.25	-
28	-	-	-	-	-	350,000.00	-	350,000.00	350,000.00	-
29	-	-	-	-	-	-	-	-	-	-
30	-	-	-	12,765.77	425,041.77	(109,705.77)	-	328,101.77	328,101.77	-
TOTAL	\$ 549,000.00	\$-	\$ 270,686.79	\$ 287,265.77	\$ 544,894.57	\$1,404,593.94	\$ 14,965.51	\$ 3,071,406.58	\$ 3,071,406.58	\$-



Stanislaus County Pool 2019/20 Portfolio Management Portfolio Summary April 30, 2020

	Par	Market	Book	% of		Days to	YTM
Investments	Value	Value	Value	Portfolio	Term	Maturity	360 Equiv.
Negotiable CDs	85,000,000.00	85,143,570.00	85,013,818.64	5.40	226	103	1.593
Commercial Paper DiscAmortizing	155,000,000.00	154,755,510.00	154,524,538.72	9.81	193	89	1.527
Managed Pool Account	65,000,000.00	65,486,265.98	65,000,000.00	4.13	1	1	1.420
Federal Agency Coupon Securities	395,195,000.00	405,862,882.50	397,937,107.60	25.26	1,190	878	2.058
Treasury Coupon Securities	355,000,000.00	362,365,750.00	353,699,147.72	22.45	868	394	2.530
Medium Term Notes	371,350,000.00	382,079,895.90	374,858,572.81	23.79	976	586	2.662
Money Market Accounts	144,630,393.02	144,630,393.02	144,630,393.02	9.18	1	1	0.165
Investments	1,571,175,393.02	1,600,324,267.40	1,575,663,578.51	100.00%	759	464	2.030

Total Earnings	April 30 Month Ending	Fiscal Year To Date
Current Year	2,589,705.36	28,681,142.31
Average Daily Balance	1,676,177,358.94	1,456,766,143.03
Effective Rate of Return	1.88%	2.36%

Run Date: 05/12/2020 - 08:54

CUSIP	Investment #	Issuer	Average Balance	Purchase Date	Par Value	Market Value	Book Value	Stated Rate	ҮТМ 360		Days to Aaturity	Maturity Date
Negotiable CDs												
00851BFB6	3677	AGRI BANK CN NY		04/23/2020	10,000,000.00	10,006,100.00	10,000,000.00	1.050	1.050	1.065	175	10/23/2020
53947CC71	3640	Lloyds TSB Bank PL	CNY	09/26/2019	15,000,000.00	15,036,600.00	15,000,000.00	2.080	2.080	2.109	56	06/26/2020
53947CC89	3641	Lloyds TSB Bank PL	CNY	09/27/2019	15,000,000.00	15,068,250.00	15,000,000.00	2.080	2.080	2.109	140	09/18/2020
63873QBM5	3653	Natixis Banque Popu	lar NY	12/05/2019	25,000,000.00	25,017,000.00	25,000,000.00	1.870	1.870	1.896	13	05/14/2020
21684XFS0	3680	Cooperatieve Raboba	ank UA/NY	04/30/2020	10,000,000.00	10,012,620.00	10,013,818.64	0.650	0.430	0.436	206	11/23/2020
85325V5E6	3678	Standard Chartered E	3k NY	04/24/2020	10,000,000.00	10,003,000.00	10,000,000.00	1.150	1.150	1.166	172	10/20/2020
	Su	Ibtotal and Average	61,000,460.62	_	85,000,000.00	85,143,570.00	85,013,818.64	_	1.593	1.615	103	
Commercial Pap	er DiscAmorti	zing										
22533TKS4	3669	CREDIT AGRI CIB		01/31/2020	15,000,000.00	14,956,950.00	14,880,591.66	1.610	1.650	1.673	178	10/26/2020
22533THX7	3670	CREDIT AGRI CIB		01/31/2020	15,000,000.00	14,970,000.00	14,917,141.67	1.630	1.666	1.689		08/31/2020
53943RF46	3654	Lloyds TSB Bank PLO	CNY	12/05/2019	25,000,000.00	24,989,500.00	24,956,673.61	1.835	1.852	1.878		06/04/2020
53943RJ18	3682	Lloyds TSB Bank PL		04/30/2020	10,000,000.00	9,990,360.00	9,990,433.34	0.280	0.280	0.284	123	09/01/2020
62479LE84	3651	MUFG Bank LTD/NY		11/22/2019	20,000,000.00	19,999,600.00	19,992,805.56	1.850	1.866	1.892	7	05/08/2020
62479LGN9	3652	MUFG Bank LTD/NY		11/25/2019	20,000,000.00	19,972,200.00	19,915,266.67	1.860	1.906	1.933	82	07/22/2020
62479LE68	3657	MUFG Bank LTD/NY		12/06/2019	20,000,000.00	19,999,600.00	19,994,916.67	1.830	1.844	1.870	5	05/06/2020
63873JKL3	3676	Natixis Banque Popu	lar NY	04/23/2020	10,000,000.00	9,972,300.00	9,961,777.78	0.800	0.803	0.814	172	10/20/2020
63873JKT6	3681	Natixis Banque Popu	lar NY	04/30/2020	10,000,000.00	9,977,500.00	9,977,625.00	0.450	0.451	0.457	179	10/27/2020
89233GKT2	3679	Toyota Motor Credit (Corp	04/03/2020	10,000,000.00	9,927,500.00	9,937,306.76	1.261	1.290	1.308	179	10/27/2020
	Su	Ibtotal and Average	127,166,990.84		155,000,000.00	154,755,510.00	154,524,538.72	_	1.527	1.548	89	
Managed Pool A	ccount											
SYS61	61	Local Agency Investn	nent Fund		65,000,000.00	65,486,265.98	65,000,000.00	1.440	1.420	1.440	1	
	Su	ubtotal and Average	65,000,000.00		65,000,000.00	65,486,265.98	65,000,000.00	_	1.420	1.440	1	
Federal Agency	Coupon Securit	ies										
31422BNM8	3647	Farmer Mac		10/30/2019	5,800,000.00	5,964,198.00	5,788,083.22	1.630	1.668	1.691	1,277	10/30/2023
31422BQP8	3656	Farmer Mac		12/16/2019	25,000,000.00	25,651,000.00	25,000,000.00	1.640	1.618	1.640	1,141	06/16/2023
3133EHW58	3481	Federal Farm Credit I	Bank	11/27/2017	25,000,000.00	25,241,250.00	24,994,039.35	1.900	1.916	1.943	210	11/27/2020
3133EJW88	3547	Federal Farm Credit I	Bank	11/26/2018	20,000,000.00	20,048,000.00	19,999,055.56	2.750	2.781	2.820	25	05/26/2020
3133EJ2R9	3559	Federal Farm Credit I	Bank	12/14/2018	20,000,000.00	20,312,600.00	19,994,610.83	2.750	2.757	2.795	227	12/14/2020
3133EGWJ0	3621	Federal Farm Credit I	Bank	05/29/2019	5,695,000.00	5,833,844.10	5,597,411.81	1.400	2.111	2.140	881	09/29/2022
3133EK4X1	3648	Federal Farm Credit I	Bank	11/01/2019	5,000,000.00	5,189,550.00	4,985,838.13	1.600	1.661	1.684	1,279	11/01/2023
3133EK4X1	3650	Federal Farm Credit I	Bank	11/01/2019	10,000,000.00	10,379,100.00	9,980,137.50	1.600	1.636	1.659	1,279	11/01/2023
3133ELGU2	3665	Federal Farm Credit I	Bank	01/10/2020	12,000,000.00	12,367,680.00	11,987,403.00	1.550	1.568	1.590	984	01/10/2023
313383HU8	3548	Federal Home Loan E	Bank	11/26/2018	20,000,000.00	20,037,600.00	19,975,916.19	1.750	2.799	2.838	42	06/12/2020
313370US5	3549	Federal Home Loan E	Bank	11/26/2018	20,000,000.00	20,191,800.00	20,000,000.00	2.875	2.834	2.874	133	09/11/2020

Portfolio POOL AC PM (PRF_PM2) 7.3.0

CUSIP	Investment #	Issuer	Average Balance	Purchase Date	Par Value	Market Value	Book Value	Stated Rate	ҮТМ 360		Days to /laturity	Maturity Date
Federal Agency	Coupon Securitie	es										
3130ACE26	3585	Federal Home Loan B	ank	02/15/2019	9,805,000.00	9,853,044.50	9,759,831.58	1.375	2.498	2.533	150	09/28/2020
313378WG2	3607	Federal Home Loan B	ank	04/10/2019	15,000,000.00	15,632,850.00	15,042,552.33	2.500	2.360	2.393	679	03/11/2022
3130A0EN6	3608	Federal Home Loan B	ank	04/10/2019	9,355,000.00	9,744,729.30	9,434,555.50	2.875	2.294	2.326	588	12/10/2021
3130A0EN6	3620	Federal Home Loan B	ank	05/28/2019	5,260,000.00	5,479,131.60	5,322,279.96	2.875	2.086	2.115	588	12/10/2021
313380GJ0	3627	Federal Home Loan B	ank	05/29/2019	10,000,000.00	10,400,000.00	9,970,463.73	2.000	2.101	2.130	861	09/09/2022
3130AH6Q1	3642	Federal Home Loan B	ank	09/30/2019	10,000,000.00	10,280,600.00	9,989,005.27	1.560	1.590	1.612	796	07/06/2022
3130A2UW4	3644	Federal Home Loan B	ank	10/25/2019	20,000,000.00	21,992,200.00	20,997,746.08	2.875	1.657	1.680	1,596	09/13/2024
3130A1XJ2	3645	Federal Home Loan B	ank	10/25/2019	20,000,000.00	21,893,600.00	20,987,896.58	2.875	1.603	1.625	1,505	06/14/2024
313383QR5	3649	Federal Home Loan B	ank	10/31/2019	5,340,000.00	5,812,963.80	5,597,524.67	3.250	1.621	1.644	1,134	06/09/2023
3130AHQ48	3658	Federal Home Loan B	ank	12/16/2019	25,000,000.00	25,044,000.00	25,000,000.00	1.875	1.849	1.875	1,141	06/16/2023
3130AHP31	3663	Federal Home Loan B	ank	12/16/2019	20,440,000.00	20,536,681.20	20,445,677.78	2.000	1.973	2.000	1,685	12/11/2024
3134GUC65	3660	Federal Home Loan M	ortgage Co	12/19/2019	8,500,000.00	8,516,150.00	8,500,000.00	2.000	1.973	2.000	1,510	06/19/2024
3134GUC65	3661	Federal Home Loan M	ortgage Co	12/19/2019	10,000,000.00	10,019,000.00	10,000,000.00	2.000	1.973	2.000	1,510	06/19/2024
3134GUC65	3662	Federal Home Loan M	ortgage Co	12/19/2019	10,000,000.00	10,019,000.00	10,000,000.00	2.000	1.973	2.000	1,510	06/19/2024
3134GUW30	3664	Federal Home Loan M	ortgage Co	01/10/2020	13,000,000.00	13,034,060.00	13,000,000.00	1.850	1.825	1.850	1,257	10/10/2023
3134GUR85	3667	Federal Home Loan M	ortgage Co	01/13/2020	10,000,000.00	10,061,000.00	10,000,000.00	1.830	1.805	1.830	1,260	10/13/2023
3135G0U43	3646	Federal National Morte	jage Asso	10/30/2019	15,000,000.00	16,241,550.00	15,583,315.73	2.875	1.653	1.676	1,229	09/12/2023
	Sub	ototal and Average	405,620,451.31		395,195,000.00	405,862,882.50	397,937,107.60		2.058	2.086	878	
Treasury Coup	on Securities											
912828WC0	3527	U S Treasury Securitie	S	09/19/2018	20,000,000.00	20,160,200.00	19,897,058.07	1.750	2.777	2.816	183	10/31/2020
912828L32	3529	U S Treasury Securitie	S	09/19/2018	20,000,000.00	20,085,200.00	19,908,301.88	1.375	2.758	2.796	122	08/31/2020
9128282J8	3551	U S Treasury Securitie	S	11/30/2018	15,000,000.00	15,043,200.00	14,960,766.63	1.500	2.772	2.810	75	07/15/2020
912828Y46	3552	U S Treasury Securitie	S	11/30/2018	15,000,000.00	15,094,650.00	14,993,220.70	2.625	2.774	2.812	91	07/31/2020
912828P87	3565	U S Treasury Securitie	S	12/13/2018	15,000,000.00	15,121,950.00	14,869,992.06	1.125	2.732	2.770	303	02/28/2021
9128283X6	3567	U S Treasury Securitie	S	12/13/2018	15,000,000.00	15,250,800.00	14,942,970.75	2.250	2.711	2.749	290	02/15/2021
9128284B3	3569	U S Treasury Securitie	S	12/21/2018	15,000,000.00	15,291,750.00	14,965,821.86	2.375	2.609	2.645	318	03/15/2021
912828C57	3570	U S Treasury Securitie	S	12/21/2018	15,000,000.00	15,288,900.00	14,949,987.18	2.250	2.588	2.624	334	03/31/2021
9128284T4	3571	U S Treasury Securitie	S	12/21/2018	15,000,000.00	15,415,950.00	14,997,559.73	2.625	2.604	2.640	410	06/15/2021
912828R77	3573	U S Treasury Securitie	S	12/26/2018	15,000,000.00	15,195,750.00	14,810,145.52	1.375	2.552	2.588	395	05/31/2021
912828WR7	3574	U S Treasury Securitie	S	12/26/2018	15,000,000.00	15,343,350.00	14,927,759.87	2.125	2.517	2.552	425	06/30/2021
912828WY2	3575	U S Treasury Securitie	S	12/27/2018	15,000,000.00	15,386,700.00	14,944,168.26	2.250	2.522	2.557	456	07/31/2021
9128282F6	3576	U S Treasury Securitie	S	12/27/2018	15,000,000.00	15,188,700.00	14,777,195.31	1.125	2.543	2.578	487	08/31/2021
912828D72	3579	U S Treasury Securitie		01/15/2019	15,000,000.00	15,367,950.00	14,919,856.12	2.000	2.503	2.537	487	08/31/2021
912828Y20	3580	U S Treasury Securitie		01/15/2019	15,000,000.00	15,442,950.00	15,017,800.78	2.625	2.488	2.523	440	07/15/2021
912828A83	3582	U S Treasury Securitie		02/15/2019	10,000,000.00	10,148,400.00	9,990,936.59	2.375	2.480	2.515	244	12/31/2020
9128285A4	3587	U S Treasury Securitie		02/28/2019	15,000,000.00	15,528,000.00	15,051,135.67	2.750	2.458	2.492	502	09/15/2021
912828F21	3588	U S Treasury Securitie		02/28/2019	15,000,000.00	15,414,900.00	14,924,479.45	2.125	2.466	2.500		09/30/2021

Treasury Coupon Securities 912828F96 3604 U S Treasury Securities 04/05/2019 15,000,000.00 15,401,400.00 14,934,445.95 2.000 912828G53 3605 U S Treasury Securities 04/05/2019 20,000,000.00 20,532,000.00 19,869,666.23 1.875 9128285R7 3606 U S Treasury Securities 04/05/2019 15,000,000.00 15,590,700.00 15,077,609.54 2.625 9128286C9 3612 U S Treasury Securities 04/29/2019 15,000,000.00 15,614,700.00 15,063,015.66 2.500 912828W55 3613 U S Treasury Securities 04/29/2019 15,000,000.00 15,457,650.00 14,905,253.91 1.875 Subtotal and Average 360,649,201.09 355,000,000.00 362,365,750.00 353,699,147.72 Medium Term Notes	2.270 2.268 2.262 2.225 2.236 2.530	2.302 2.299 2.294 2.256 2.267	578 593 655	10/31/2021 11/30/2021
912828G53 3605 U S Treasury Securities 04/05/2019 20,000,000.00 20,532,000.00 19,869,666.23 1.875 912828G57 3606 U S Treasury Securities 04/05/2019 15,000,000.00 15,590,700.00 15,077,69.54 2.625 912828BC9 3612 U S Treasury Securities 04/29/2019 15,000,000.00 15,614,700.00 15,063,015.66 2.500 912828W55 3613 U S Treasury Securities 04/29/2019 15,000,000.00 15,457,650.00 14,905,253.91 1.875 Subtotal and Average 360,649,201.09 355,000,000.00 362,365,750.00 353,699,147.72	2.268 2.262 2.225 2.236	2.299 2.294 2.256	578 593 655	11/30/2021
9128285R7 3606 U S Treasury Securities 04/05/2019 15,000,000.00 15,590,700.00 15,077,609.54 2.625 9128288C9 3612 U S Treasury Securities 04/29/2019 15,000,000.00 15,614,700.00 15,063,015.66 2.500 912828W55 3613 U S Treasury Securities 04/29/2019 15,000,000.00 15,457,650.00 14,905,253.91 1.875 Subtotal and Average 360,649,201.09 355,000,000.00 362,365,750.00 353,699,147.72	2.262 2.225 2.236	2.294 2.256	593 655	
9128286C9 3612 U S Treasury Securities 04/29/2019 15,000,000.00 15,614,700.00 15,063,015.66 2.500 912828W55 3613 U S Treasury Securities 04/29/2019 15,000,000.00 15,457,650.00 14,905,253.91 1.875 Subtotal and Average 360,649,201.09 355,000,000.00 362,365,750.00 353,699,147.72	2.225 2.236	2.256	655	
912828W55 3613 U S Treasury Securities 04/29/2019 15,000,000.00 15,457,650.00 14,905,253.91 1.875 Subtotal and Average 360,649,201.09 355,000,000.00 362,365,750.00 353,699,147.72	2.236			12/15/2021
Subtotal and Average 360,649,201.09 355,000,000.00 362,365,750.00 353,699,147.72		2.267		02/15/2022
	2.530		668	02/28/2022
Medium Term Notes		2.565	394	
05253JAU5 3638 AUST & NZ BANKING GRP NY 08/21/2019 15,000,000.00 15,512,400.00 15,247,347.67 2.625	1.920	1.947	922	11/09/2022
084670BF4 3598 Berkshire Hathaway Finance Cor 04/01/2019 10,000,000.00 10,492,900.00 10,188,329.64 3.400	2.246	2.278		01/31/2022
084670BF4 3603 Berkshire Hathaway Finance Cor 04/05/2019 5,000,000.00 5,246,450.00 5,085,364.29 3.400	2.348	2.381		01/31/2022
06406RAG2 3628 Bank of New York Mellon Corp 05/30/2019 20,000,000.00 21,369,200.00 20,483,273.15 3.500	2.608	2.644		04/28/2023
14912L6N6 3546 Caterpillar Financial Service 11/26/2018 6,000,000.00 6,049,680.00 5,977,530.30 2.500	3.186	3.230		11/13/2020
14912L6E6 3563 Caterpillar Financial Service 12/11/2018 9,000,000.00 9,137,520.00 8,945,418.85 2.750	3.194	3.239		08/20/2021
14912L5F4 3614 Caterpillar Financial Service 04/29/2019 5,506,000.00 5,680,705.38 5,537,082.66 2.850	2.531	2.566	761	06/01/2022
40428HPV8 3545 HSBC 11/20/2018 8,000,000.00 8,032,480.00 7,989,506.90 2.750	3.213	3.258	98	08/07/2020
4042Q1AE7 3610 HSBC 04/12/2019 10,804,000.00 10,917,225.92 10,872,486.82 4.875	2.762	2.800	115	08/24/2020
24422ETS8 3534 John Deere 09/26/2018 9,000,000.00 9,015,480.00 8,988,253.71 1.950	2.861	2.900	52	06/22/2020
24422ETZ2 3542 John Deere 11/20/2018 11,695,000.00 11,812,534.75 11,632,261.81 2.350	3.121	3.164	252	01/08/2021
24422ERE1 3562 John Deere 12/11/2018 5,000,000.00 5,167,700.00 5,033,748.55 3.900	3.261	3.306	437	07/12/2021
24422ESL4 3572 John Deere 12/26/2018 5,000,000 5,079,300.00 4,987,426.27 2.800	3.068	3.110	307	03/04/2021
24422ERH4 3594 John Deere 03/27/2019 15,000,000.00 15,507,300.00 15,136,394.12 3.150	2.467	2.501	532	10/15/2021
24422EUQ0 3597 John Deere 03/29/2019 15,000,000.00 15,541,350.00 15,183,703.85 3.200	2.412	2.446	619	01/10/2022
46625HJC5 3655 JP Morgan Chase Bank 12/06/2019 25,000,000.00 25,989,750.00 25,772,761.90 4.350	2.608	2.644	471	08/15/2021
46625HJH4 3637 JP Morgan Chase Bank 08/21/2019 15,000,000.00 15,656,400.00 15,443,278.44 3.200	2.046	2.074	999	01/25/2023
49327M2S2 3616 Key Bank NA 04/30/2019 4,100,000.00 4,185,649.00 4,078,892.51 2.400	2.620	2.656	769	06/09/2022
49327M2U7 3636 Key Bank NA 06/28/2019 22,200,000.00 23,379,264.00 22,856,065.63 3.375	2.256	2.287	1,040	03/07/2023
88579YAF8 3617 3M Company 05/02/2019 10,000,000.00 10,234,100.00 9,892,156.08 2.000	2.489	2.524	786	06/26/2022
63254AAV0 3537 National Australia Bank/NY 09/28/2018 10,000,000.00 10,006,500.00 9,994,396.46 2.125	3.074	3.117	21	05/22/2020
63254ABB3 3596 National Australia Bank/NY 03/29/2019 10,000,000.00 10,325,800.00 10,143,502.99 3.700	2.671	2.708	552	11/04/2021
665859AN4 3629 Northern Trust Corp 05/31/2019 10,000,000.00 10,299,700.00 10,007,676.42 2.375	2.307	2.339	823	08/02/2022
69371RP26 3602 PACCAR Financial Corp 04/05/2019 1,238,000.00 1,266,511.14 1,243,397.16 3.100	2.623	2.659	374	05/10/2021
69371RP83 3626 PACCAR Financial Corp 05/29/2019 9,845,000.00 10,113,374.70 9,889,915.47 2.650	2.382	2.415	739	05/10/2022
21688AAF9 3538 Cooperatieve Rabobank UA/NY 09/28/2018 20,000,000.00 20,226,200.00 19,882,580.51 2.500	3.311	3.357	263	01/19/2021
21688AAN2 3564 Cooperatieve Rabobank UA/NY 12/12/2018 10,000,000.00 10,218,800.00 9,967,492.97 3.125	3.423	3.470	360	04/26/2021
857477AS2 3555 State Street Corp 12/06/2018 5,000,000.00 5,023,600.00 4,989,221.32 2.550	3.255	3.300	109	08/18/2020
857477AV5 3561 State Street Corp 12/11/2018 5,000,000.00 5,050,000.00 4,932,601.48 1.950	3.251	3.296	383	05/19/2021
857477AV5 3577 State Street Corp 12/28/2018 2,709,000.00 2,736,090.00 2,675,282.86 1.950	3.146	3.190	383	05/19/2021

CUSIP	Investment	t# Issuer	Average Balance	Purchase Date	Par Value	Market Value	Book Value	Stated Rate	ҮТМ 360		Days to laturity	Maturity Date
Medium Term N	lotes											
857477AV5	3618	State Street Corp		05/03/2019	5,000,000.00	5,050,000.00	4,972,317.66	1.950	2.460	2.494	383	05/19/2021
89236TEU5	3560	Toyota Motor Credit	Corp	12/11/2018	15,000,000.00	15,222,450.00	14,955,340.97	2.950	3.232	3.277	347	04/13/2021
89236TEU5	3595	Toyota Motor Credit	Corp	03/27/2019	10,000,000.00	10,148,300.00	10,048,419.02	2.950	2.391	2.424	347	04/13/2021
89236TFX8	3609	Toyota Motor Credit	Corp	04/12/2019	12,200,000.00	12,506,220.00	12,195,011.22	2.650	2.635	2.672	711	04/12/2022
89236TFX8	3619	Toyota Motor Credit	Corp	05/06/2019	6,000,000.00	6,150,600.00	6,010,554.83	2.650	2.520	2.555	711	04/12/2022
94974BGA2	3671	Wells Fargo Bank		02/03/2020	10,000,000.00	10,632,100.00	10,563,107.05	3.300	1.915	1.942	1,592	09/09/2024
931142CZ4	3553	Walmart Inc		12/04/2018	3,053,000.00	3,096,261.01	3,056,471.27	3.250	2.964	3.005	177	10/25/2020
		Subtotal and Average	381,578,330.93	_	371,350,000.00	382,079,895.90	374,858,572.81	_	2.662	2.699	586	
Money Market	Accounts											
SYS3505	3505	Dreyfus Treasury/Ag	ency Fund		144,630,393.02	144,630,393.02	144,630,393.02	0.167	0.165	0.167	1	
		Subtotal and Average	275,161,924.15	_	144,630,393.02	144,630,393.02	144,630,393.02	_	0.165	0.167	1	
		Total and Average	1,676,177,358.94		1,571,175,393.02	1,600,324,267.40	1,575,663,578.51		2.030	2.058	464	

Stanislaus County Pool 2019/20 Portfolio Management Activity By Type April 1, 2020 through April 30, 2020

CUSIP	Investment #	Issuer	Stated Rate	Transaction Date	Purchases or Deposits	Redemptions or Withdrawals	Balance	
Negotiable CDs					· ·			
00851BFB6	3677	AGRI BANK CN NY	1.050	04/23/2020	10,000,000.00	0.00		
63873NQ61	3601	Natixis Banque Popular NY	2.700	04/02/2020	0.00	20,000,000.00		
21684XFS0	3680	Cooperatieve Rabobank UA/NY	0.650	04/30/2020	10,012,615.70	0.00		
85325V5E6	3678	Standard Chartered Bk NY	1.150	04/24/2020	10,000,000.00	0.00		
		Subtotal			30,012,615.70	20,000,000.00	85,013,818.64	
Commercial Pap	er DiscAmortizi	ng						
53943RJ18	3682	Lloyds TSB Bank PLC NY	0.280	04/30/2020	9,990,355.56	0.00		
63873JKL3	3676	Natixis Banque Popular NY	0.800	04/23/2020	9,960,000.00	0.00		
63873JKT6	3681	Natixis Banque Popular NY	0.450	04/30/2020	9,977,500.00	0.00		
89233GKT2	3679	Toyota Motor Credit Corp	1.261	04/03/2020	9,927,500.00	0.00		
		Subtotal			39,855,355.56	0.00	154,524,538.72	
Managed Pool A	ccount (Monthly	Summary)						
		Subtotal					65,000,000.00	
Federal Agency	Coupon Securities	S						
3134GUX54	3666	Federal Home Loan Mortgage Co	1.900	04/16/2020	0.00	10,000,000.00		
3134GUU81	3668	Federal Home Loan Mortgage Co	2.000	04/09/2020	0.00	10,000,000.00		
		Subtotal			0.00	20,000,000.00	397,937,107.60	
Treasury Coupo	n Securities							
912828X21	3554	U S Treasury Securities	1.500	04/15/2020	0.00	15,000,000.00		
		Subtotal			0.00	15,000,000.00	353,699,147.72	
Medium Term No	otes							
06051GFN4	3491	Bank of America Corp	2.250	04/21/2020	0.00	10,000,000.00		
		Subtotal			0.00	10,000,000.00	374,858,572.81	
Money Market A	ccounts (Monthly	Summary)						
SYS3505	3505	Dreyfus Treasury/Agency Fund	0.167		366,681,435.28	342,932,242.81		
		Subtotal			366,681,435.28	342,932,242.81	144,630,393.02	
		Total			436,549,406.54	407,932,242.81	1,575,663,578.51	

Stanislaus County Pool 2019/20 Portfolio Management Activity Summary April 2019 through April 2020

				Yield t	o Maturity	Managed	Number	Number			
Month End	Year	Number of Securities	Total Invested	360 365 Equivalent Equivalent		Pool Rate	of Investments Purchased	of Investments Redeemed	Average Term	Average Days to Maturity	
April	2019	106	1,544,486,654.00	2.415	2.448	2.450	17	5	679	411	
Мау	2019	111	1,560,572,231.49	2.443	2.477	2.450	11	4	723	467	
June	2019	109	1,533,381,692.08	2.440	2.474	2.390	2	4	737	470	
July	2019	105	1,399,031,132.21	2.440	2.473	2.370	0	4	784	483	
August	2019	104	1,352,060,569.69	2.429	2.462	2.320	3	6	779	471	
September	2019	101	1,367,346,225.31	2.415	2.448	2.250	3	3	759	452	
October	2019	104	1,366,413,892.41	2.393	2.426	2.140	6	5	809	507	
November	2019	103	1,400,740,971.42	2.336	2.369	2.070	4	3	786	488	
December	2019	111	1,610,767,951.21	2.252	2.283	2.020	11	4	761	507	
January	2020	114	1,532,417,608.96	2.289	2.321	1.930	7	3	837	559	
February	2020	112	1,489,284,681.74	2.306	2.338	1.860	1	2	858	560	
March	2020	110	1,546,899,388.98	2.147	2.177	1.730	0	4	800	510	
April	2020	112	1,575,663,578.51	2.030	2.058	1.440	7	5	759	464	
	Avera	ge 108	1,483,005,121.39	2.333%	2.366%	2.109	6	4	775	488	

Stanislaus County Pool 2019/20 Portfolio Management Distribution of Investments By Type April 2019 through April 2020

Security Type	April 2019	May 2019	June 2019	July 2019	August Se 2019	eptember 2019	October 2019	November 2019	December 2019	January 2020	February 2020	March 2020	April 2020	Average by Period
Certificates of Deposit - Bank														
Negotiable CDs	12.6	12.5	10.4	7.9	9.6	9.9	11.0	8.9	7.8	6.9	6.0	4.9	5.4	8.8%
Commercial Paper DiscAmortizing	7.4	6.1	6.5	6.1	4.4	2.9	1.5	2.8	5.2	7.5	7.7	7.4	9.8	5.8%
Bankers Acceptances -Amortizing														
Managed Pool Account	3.6	4.2	4.2	1.4	3.0	4.8	4.8	4.6	4.0	4.2	3.7	4.2	4.1	3.9%
Federal Agency Coupon Securities	21.3	20.4	20.8	22.8	18.5	17.6	22.7	23.2	25.0	28.6	29.4	27.0	25.3	23.3%
Federal Agency DiscAmortizing														
Treasury Coupon Securities	34.1	33.8	33.1	34.8	34.6	34.2	32.8	30.5	25.3	26.0	25.4	23.8	22.5	30.1%
Treasury Discounts -Amortizing														
Rolling Repurchase Agreements														
Repurchase Agreements - Term														
Medium Term Notes	18.7	21.4	23.3	25.5	28.7	28.3	26.3	25.6	23.9	25.1	26.5	24.9	23.8	24.8%
California Registered Warrants														
Money Market Accounts	2.3	1.7	1.7	1.6	1.3	2.4	1.1	4.3	8.7	1.8	1.2	7.8	9.2	3.5%
Municipal Anticipation Note														
Municipal Bonds														
Calif Local Agency Indebtedness														