# THE BOARD OF SUPERVISORS OF THE COUNTY OF STANISLAUS BOARD ACTION SUMMARY

DEPT: Treasurer / Tax Collector

BOARD AGENDA:6.B.9 AGENDA DATE: September 10, 2019

### SUBJECT:

Acceptance of the Stanislaus County Treasury Pool July 2019 Monthly Investment Report

### **BOARD ACTION AS FOLLOWS:**

### **RESOLUTION NO. 2019-0540**

On motion of Supervisor Chiesa	, Seconded by Supervisor _ <u>Qlsen</u>
and approved by the following vote	),
Ayes: Supervisors: _ Qlsen, Chiesa,	Berryhill, DeMartini, and Chairman Withrow
	None
Excused or Absent: Supervisors:	None
Abstaining: Supervisor:	None
1) X Approved as recommen	nded
2) Denied	
3) Approved as amended	
4) Other:	
MOTION	

**MOTION:** 

Clerk of the Board of Supervisors ATTEST: FIIZA

File No.

### THE BOARD OF SUPERVISORS OF THE COUNTY OF STANISLAUS AGENDA ITEM

DEPT: Treasurer / Tax Collector

BOARD AGENDA:6.B.9 AGENDA DATE: September 10, 2019

CONSENT: 📈

CEO CONCURRENCE: YES

4/5 Vote Required: No

# SUBJECT:

Acceptance of the Stanislaus County Treasury Pool July 2019 Monthly Investment Report

# **STAFF RECOMMENDATION:**

- Accept the July 2019 Investment Report for the Stanislaus County Treasury Pool. The report was prepared by the Stanislaus County Treasurer-Tax Collector's Office, reviewed for conformity with the Stanislaus County Treasury Pool Investment Policy by the Treasurer-Tax Collector, and has been distributed to the Stanislaus County Treasury Pool Oversight Committee.
- 2. Authorize the Chairman of the Board of Supervisors to sign on behalf of the Board that the report has been reviewed and accepted.

### DISCUSSION:

On April 16, 1996, the Board of Supervisors enacted Code Sections 2.30.010 through 2.30.040. This provided for a comprehensive policy of investment delegation and oversight, including:

- Delegation of day-to-day investment to the County Treasurer-Tax Collector;
- Qualifications for the Office of County Treasurer-Tax Collector; and
- Establishment of a Treasury Pool Oversight Committee.

On June 25, 2019, the Board of Supervisors reviewed and adopted revisions to the Investment Policy (Policy), effective July 1, 2019. Revisions to the Policy were prepared by the Stanislaus County Treasurer-Tax Collector and reviewed for conformity with California State law by the Treasury Oversight Committee members comprised of the County Auditor-Controller, the County Superintendent of Schools' designee, and a member of the public familiar with investments.

The Policy includes language that mandates the preparation of the monthly report and provides guidelines for its contents. Each monthly report contains a summary along with sufficient detail to show investment activity and compliance with legal and policy directives. The report is prepared by the Stanislaus County Treasurer-Tax Collector's Office, reviewed by the Treasurer-Tax Collector for conformity with the Stanislaus County Treasury Pool Investment Policy and distributed to the Treasury Pool Oversight Committee.

To provide additional information regarding the composition of the Treasury Pool and the diversity of holdings, the Treasurer-Tax Collector's monthly investment report has been expanded to include the composition of the pool, as provided by the Auditor-Controller, a comparison of the Treasury Pool investment holdings Year-on-Year, and a comparison of the Stanislaus County Treasury Pool to similar investment pools in the eight comparable counties. It should be noted that differences in size, cash flow, need, and composition of funds greatly impact the strategy used and that earnings rates will fluctuate over time.

Upon acceptance and signature of the Chairman, the report can be viewed on the Stanislaus County Treasurer-Tax Collector's Office website at <a href="http://www.stancounty.com/tr-tax/treasury.shtm">http://www.stancounty.com/tr-tax/treasury.shtm</a>.

# POLICY ISSUE:

Section 27133(e) of the State of California Government Code requires that the Treasurer of any county having an Oversight Committee prepare an investment report for said Committee. Section 2.30.040 of the Stanislaus County Code establishes the Treasury Oversight Committee and the Stanislaus County Investment Policy further mandates preparation, review, and acceptance of the investment report.

### FISCAL IMPACT:

As part of the administration of the Pool, costs associated with the report (estimated at approximately \$800 per month) are deducted from interest earnings before distribution is made to the participating agencies' funds.

### BOARD OF SUPERVISORS' PRIORITY:

The recommended actions are consistent with the Board's priority of *Delivering Efficient Public Services and Community Infrastructure* by providing transparency and adherence to the law through the issuance of monthly investment reports.

### **STAFFING IMPACT:**

There is no staffing impact associated with acceptance of the Treasury Pool's July 2019 Monthly Investment Report. Existing Department staff prepares the monthly report.

### CONTACT PERSON:

Nathan Amarante, Chief Deputy Treasurer

Telephone: (209) 525-4466

# ATTACHMENT(S):

1. July 2019 Monthly Investment Report

#### **OFFICE OF TREASURER/TAX COLLECTOR**



PO Box 3052, Modesto, CA 95353-0859 Phone: 209.525.6524 Fax: 209.525-4333



Striving to be the Best

**County of Stanislaus Treasury Pool** Monthly Investment Report July 2019

The Stanislaus County Treasury Pool yield to maturity for July 2019 was 2.44%. The Average-Days-to-Maturity at the end of July was 483 days.

With our current cash flow and investment schedule, we will have sufficient cash to meet our historical cash needs for the next six months, through the end of January 2020.

The portfolio has been reviewed by both the Treasurer/Tax Collector and the Assistant Treasurer/Tax Collector for compliance with the investment policy. The Union Bank custodial statement has been reviewed by both the Treasurer/Tax Collector and the Assistant Treasurer/Tax Collector for accuracy and completeness. The custodial statement is the source of market valuation for securities held by our custodial agent. All other securities are valued at cost.

easury Monthly Investment Report for July 2019 has been forwarded to the Treasury Oversight hittee m<del>em</del>bers.

Nathan Amanante Chid Deputy Treasurer

Dolores Sarenapa, Assistant Treasurer/Tax Collector

Donna Riley, Treasurer) Tax Collector

Dat

Date

The County of Stanislaus Board of Supervisors has reviewed and accepted the July 2019 Treasurer's Monthly Investment Report.

9/10/19 Date

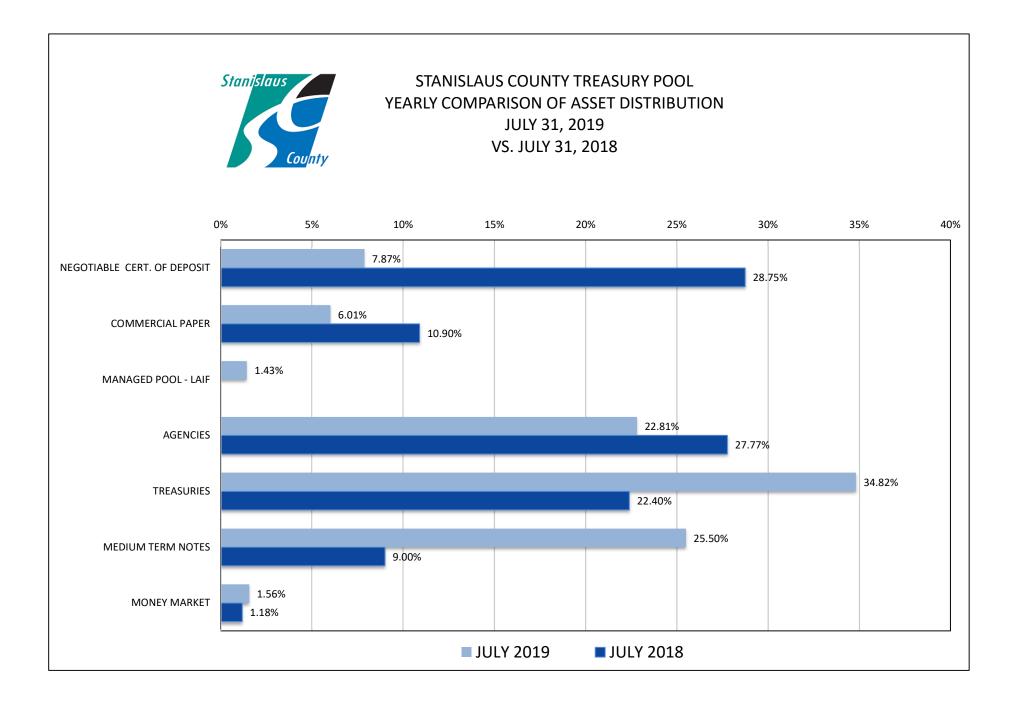


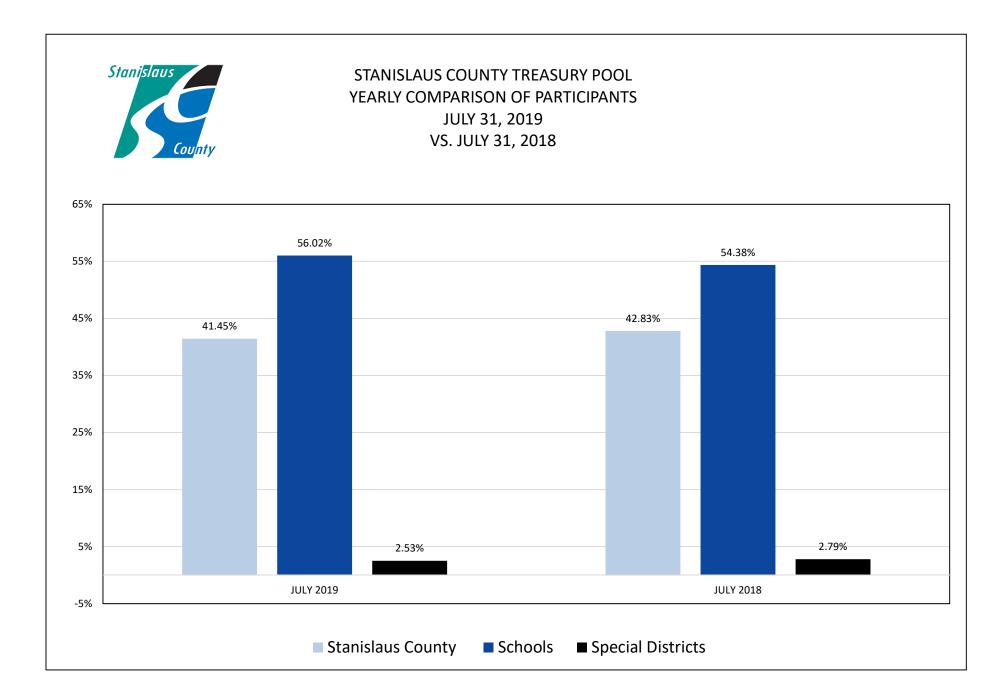
### STANISLAUS COUNTY SHORT-TERM INVESTMENT POOL SUMMARY JULY 31, 2019

CASHFLOW:	JULY 2019	YTD FY 2019/2020	JULY 2018	YTD FY 2018/2019
BEG. CASH BALANCE	1,547,839,684.60	1,547,839,684.60	1,402,455,043.23	1,402,455,043.23
RECEIPTS	178,467,297.98	178,467,297.98	154,077,066.94	154,077,066.94
DISBURSEMENTS	(318,141,023.13)	(318,141,023.13)	(278,427,437.21)	(278,427,437.21)
ENDING CASH BALANCE	1,408,165,959.45	1,408,165,959.45	1,278,104,672.96	1,278,104,672.96

INTEREST INCOME:	JULY 2019	YTD FY 2019/2020	JULY 2018	YTD FY 2018/2019
INTEREST RECEIVED	3,821,024.10	3,821,024.10	1,718,203.70	1,718,203.70
TREASURY EXPENSE	(62,309.00)	(62,309.00)	(66,689.03)	(66,689.03)
AUDITOR EXPENSE	(12,969.00)	(12,969.00)	(12,591.30)	(12,591.30)
NET DISTRIBUTION	3,745,746.10	3,745,746.10	1,638,923.37	1,638,923.37

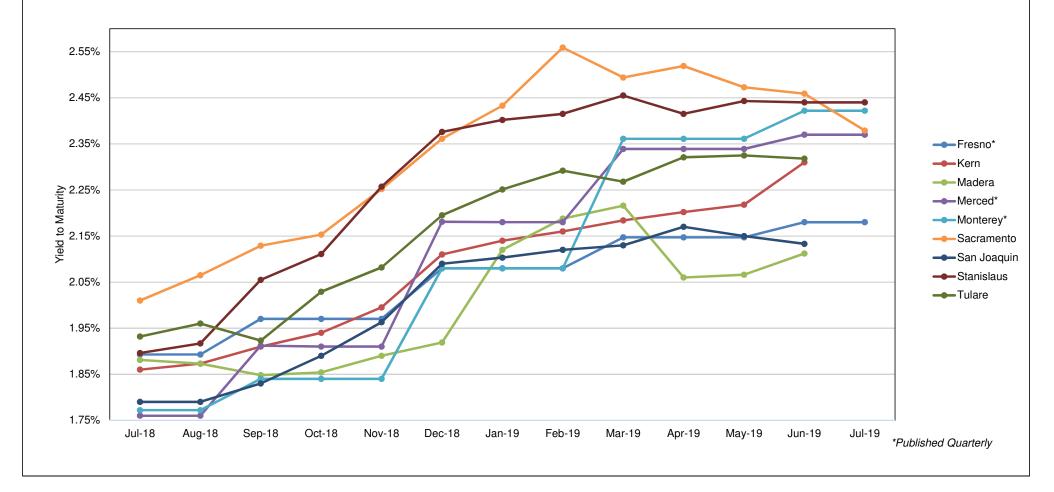
	DOLLAR	MARKET	MAX INVEST.	INVESTMENTS	MAX DAYS	AVG DAYS	YTM
BALANCE - 07/31/19	COST	VALUE	AS % OF TOTAL	AS % OF TOTAL	TO MATURE	TO MATURE	360 EQUIV.
NEGOTIABLE CERT. OF DEPOSIT	110,000,000.00	110,177,050.00	30.00%	7.87%	1,825	145	2.76%
COMMERCIAL PAPER	84,018,877.78	84,661,350.00	40.00%	6.01%	270	64	2.49%
MANAGED POOL - LAIF	20,000,000.00	20,342,358.00		1.43%		1	2.34%
AGENCIES	318,984,160.26	319,841,777.30		22.81%	1,825	461	2.28%
TREASURIES	487,033,526.50	490,570,250.00		34.82%	1,825	522	2.32%
MEDIUM TERM NOTES	356,559,828.23	358,728,780.07	30.00%	25.50%	1,825	711	2.66%
MONEY MARKET	21,814,581.11	21,814,581.11		1.56%		1	2.16%
TOTAL INVESTMENTS	1,398,410,973.88	1,406,136,146.48		100.00%		483	2.44%
CASH/BANK BALANCES	9,754,985.57	9,754,985.57					
TOTAL	1,408,165,959.45	1,415,891,132.05					

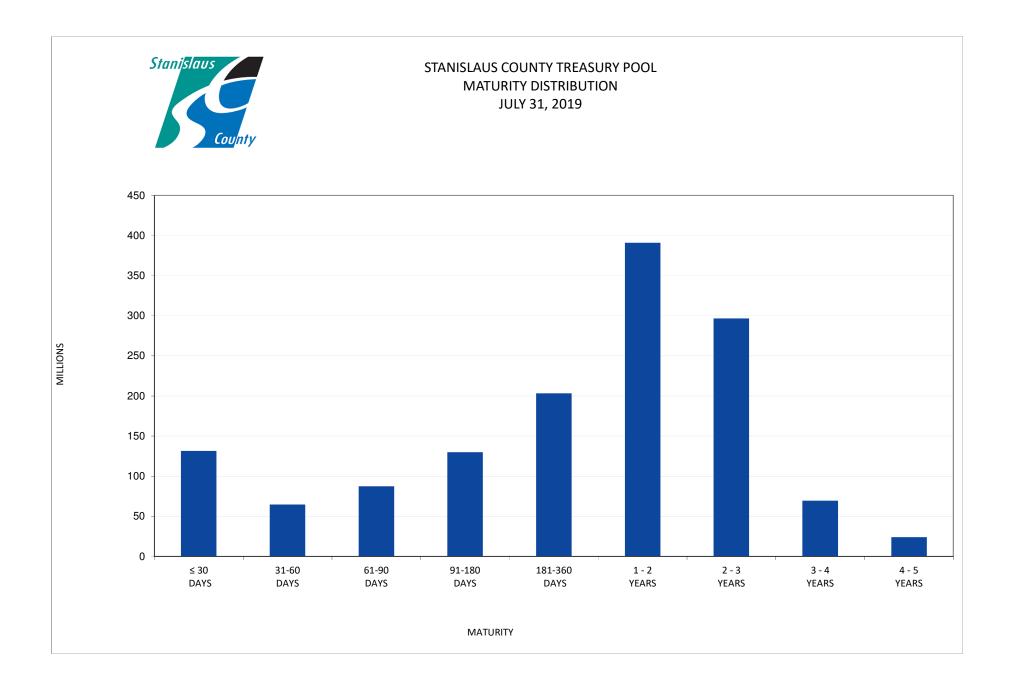






### STANISLAUS COUNTY TREASURY POOLED INVESTMENTS COMPARISON OF YIELD TO MATURITY FOR EIGHT COMPARABLE COUNTIES JULY 2018 - JULY 2019







#### STANISLAUS COUNTY TREASURY POOL INTEREST ON INVESTMENTS JULY 2019

	90110/11	90115	90125	90130/31	90132/33	90140	90165			
	CERTIFICATE OF		MANAGED	AGENCIES	TREASURIES	MED. TERM	MONEY	SYMPRO		
DATE	DEPOSIT	PAPER	FUNDS	COUP./DISC.	COUP./DISC.	NOTES	MARKET	TOTAL	ORACLE	VARIANCE
1					\$ 247,945.44			\$ 247,945.44	\$ 247,945.44	\$-
2							41,319.38	41,319.38	41,319.38	-
3								-		-
4								-		-
5								-		-
6								-		-
7								-		-
8						137,416.25		137,416.25	137,416.25	-
9								-		-
10				155,000.00		134,666.67		289,666.67	289,666.67	-
11		128,100.00						128,100.00	128,100.00	-
12						97,500.00		97,500.00	97,500.00	-
13								-		-
14								-		-
15					388,485.13			388,485.13	388,485.13	-
16			317,895.24					317,895.24	317,895.24	-
17								-		-
18								-		-
19						250,000.00		250,000.00	250,000.00	-
20						-		-		-
21								-		-
22								-		-
23								-		-
24								-		-
25	491,277.78							491,277.78	491,277.78	-
26								-	, -	-
27								-		-
28								-		-
29	566,854.18							566,854.18	566,854.18	-
30	,120							-		-
31				81,448.93	638,243.44	144,871.66		864,564.03	864,564.03	-
TOTAL	\$ 1,058,131.96	\$ 128,100.00	\$ 317,895.24	\$ 236,448.93	\$ 1,274,674.01	\$ 764,454.58	\$ 41,319.38	\$ 3,821,024.10	\$ 3,821,024.10	



Investments	Par Value	Market Value	Book Value	% of Portfolio	Term	Days to Maturity	YTM 360 Equiv.	
Negotiable CDs	110,000,000.00	110,177,050.00	110,000,000.00	7.86	448	145	2.763	
Commercial Paper DiscAmortizing	85,000,000.00	84,661,350.00	84,639,036.11	6.05	168	64	2.486	
Managed Pool Account	20,000,000.00	20,342,358.00	20,000,000.00	1.43	1	1	2.338	
Federal Agency Coupon Securities	319,115,000.00	319,841,777.30	318,984,160.26	22.80	854	461	2.280	
Treasury Coupon Securities	490,000,000.00	490,570,250.00	487,033,526.50	34.81	876	522	2.318	
Medium Term Notes	354,389,000.00	358,728,780.07	356,559,828.23	25.49	938	711	2.660	
Money Market Accounts	21,814,581.11	21,814,581.11	21,814,581.11	1.56	1	1	2.160	
Investments	1,400,318,581.11	1,406,136,146.48	1,399,031,132.21	100.00%	784	483	2.440	

Total Earnings	July 31 Month Ending	Fiscal Year To Date
Current Year	3,055,629.90	3,055,629.90
Average Daily Balance	1,474,525,150.56	1,474,525,150.56
Effective Rate of Return	2.44%	2.44%

#### Reporting period 07/01/2019-07/31/2019

CUSIP	Investment	# Issuer	Average Balance	Purchase Date	Par Value	Market Value	Book Value	Stated Rate	ҮТМ 360		Days to Maturity	
Negotiable CDs												
21685V6F1	3533	Cooperatieve Rabol	oank UA	09/25/2018	25,000,000.00	25,019,000.00	25,000,000.00	2.800	2.800	2.839	56	09/26/2019
53947CAR9	3544	Lloyds Bank Corp		11/16/2018	25,000,000.00	25,000,000.00	25,000,000.00	3.190	3.190	3.234	106	11/15/2019
22549LBD6	3485	Credit Suisse New Y	′ork	12/15/2017	25,000,000.00	25,029,500.00	25,000,000.00	2.370	2.370	2.403	137	12/16/2019
63873NQ20	3591	Natixis Banque Pop	ular NY	03/26/2019	15,000,000.00	15,055,350.00	15,000,000.00	2.730	2.730	2.768	236	03/24/2020
63873NQ61	3601	Natixis Banque Pop	ular NY	04/02/2019	20,000,000.00	20,073,200.00	20,000,000.00	2.700	2.700	2.738	245	04/02/2020
	Su	ubtotal and Average	151,935,483.87	-	110,000,000.00	110,177,050.00	110,000,000.00	-	2.763	2.802	145	
Commercial Pap	er DiscAmor	tizing										
2254EBVT5	3586	Credit Suisse New Y	′ork	02/28/2019	25,000,000.00	24,958,750.00	24,953,597.22	2.570	2.603	2.640	26	08/27/2019
62479MW90	3600	MUFG Union Bank I	NA	04/01/2019	20,000,000.00	19,950,800.00	19,945,400.00	2.520	2.549	2.584	39	09/09/2019
62479MXR9	3611	MUFG Union Bank I	NA	04/29/2019	20,000,000.00	19,894,200.00	19,880,527.78	2.530	2.562	2.598	85	10/25/2019
62479MYR8	3635	MUFG Union Bank I	NA	06/27/2019	20,000,000.00	19,857,600.00	19,859,511.11	2.180	2.200	2.231	116	11/25/2019
	Su	ubtotal and Average	89,389,200.76	-	85,000,000.00	84,661,350.00	84,639,036.11	-	2.486	2.521	64	
Managed Pool A	ccount											
SYS61	61	Local Agency Invest	ment Fund		20,000,000.00	20,342,358.00	20,000,000.00	2.370	2.338	2.370	1	
	Su	ubtotal and Average	40,322,580.65	_	20,000,000.00	20,342,358.00	20,000,000.00	_	2.338	2.370	1	
Federal Agency	Coupon Securi	ities										
3130A8Y72	3515	Federal Home Loan	Bank	04/24/2018	20,000,000.00	19,997,000.00	19,996,659.44	0.875	2.377	2.410	4	08/05/2019
3130A8Y72	3517	Federal Home Loan	Bank	06/25/2018	25,000,000.00	24,996,250.00	24,995,737.50	0.875	2.406	2.439	4	08/05/2019
3130A9EP2	3418	Federal Home Loan	Bank	10/28/2016	20,000,000.00	19,963,800.00	19,997,291.98	1.000	1.092	1.107	56	09/26/2019
3133EJSU4	3519	Federal Farm Credit	Bank	06/26/2018	20,000,000.00	20,025,600.00	20,000,000.00	2.530	2.495	2.530	147	12/26/2019
3133EG3J2	3441	Federal Farm Credit	Bank	04/06/2017	20,000,000.00	19,946,600.00	20,005,214.69	1.550	1.469	1.489	162	01/10/2020
3133EHCS0	3437	Federal Farm Credit	Bank	03/16/2017	20,000,000.00	19,943,400.00	20,000,000.00	1.700	1.677	1.700	228	03/16/2020
3133EJW88	3547	Federal Farm Credit	Bank	11/26/2018	20,000,000.00	20,114,000.00	19,988,855.56	2.750	2.781	2.820	299	05/26/2020
313383HU8	3548	Federal Home Loan	Bank	11/26/2018	20,000,000.00	19,953,200.00	19,817,315.47	1.750	2.799	2.838	316	06/12/2020
313370US5	3549	Federal Home Loan	Bank	11/26/2018	20,000,000.00	20,178,600.00	20,000,000.00	2.875	2.834	2.874	407	09/11/2020
3130ACE26	3585	Federal Home Loan	Bank	02/15/2019	9,805,000.00	9,730,580.05	9,676,869.17	1.375	2.498	2.533	424	09/28/2020
3130AEWA4	3583	Federal Home Loan	Bank	02/15/2019	10,000,000.00	10,069,400.00	10,010,535.84	2.625	2.497	2.531	427	10/01/2020
3133EHW58	3481	Federal Farm Credit	Bank	11/27/2017	25,000,000.00	24,962,250.00	24,986,226.85	1.900	1.916	1.943	484	11/27/2020
3133EJ2R9	3559	Federal Farm Credit	Bank	12/14/2018	20,000,000.00	20,198,400.00	19,988,085.83	2.750	2.757	2.795	501	12/14/2020
3130A0EN6	3608	Federal Home Loan	Bank	04/10/2019	9,355,000.00	9,557,535.75	9,471,653.93	2.875	2.294	2.326	862	12/10/2021
3130A0EN6	3620	Federal Home Loan	Bank	05/28/2019	5,260,000.00	5,373,879.00	5,351,322.42	2.875	2.086	2.115	862	12/10/2021
313378WG2	3607	Federal Home Loan	Bank	04/10/2019	15,000,000.00	15,209,850.00	15,089,908.62	2.500	2.360	2.393	953	03/11/2022
313380GJ0	3627	Federal Home Loan	Bank	05/29/2019	10,000,000.00	10,018,800.00	10,005,503.93	2.000	2.101	2.130	1,135	09/09/2022

Portfolio POOL AC PM (PRF\_PM2) 7.3.0

Run Date: 08/08/2019 - 11:42

Report Ver. 7.3.6.1

Federal Agency	Coupon Securitie	25		Date	Par Value	Market Value	Book Value	Rate	360	365	Maturity	Date
	0001	55										
3133EGWJ0	3621	Federal Farm Credit Bar	nk	05/29/2019	5,695,000.00	5,601,032.50	5,580,344.37	1.400	2.111	2.140	1,155	09/29/2022
3133EKLS3	3630	Federal Farm Credit Bar	nk	05/31/2019	8,000,000.00	8,000,640.00	8,011,874.66	2.690	2.646	2.683	1,567	11/15/2023
3133EKMM5	3631	Federal Farm Credit Bar	nk	05/31/2019	16,000,000.00	16,000,960.00	16,010,760.00	2.690	2.654	2.690	1,666	02/22/2024
	Sub	total and Average	318,946,063.18	-	319,115,000.00	319,841,777.30	318,984,160.26	-	2.280	2.311	461	
Treasury Coupo	n Securities											
9128282B5	3423	U S Treasury Securities		12/02/2016	20,000,000.00	19,989,200.00	19,995,474.14	0.750	1.334	1.352	14	08/15/2019
912828T59	3422	U S Treasury Securities		11/30/2016	20,000,000.00	19,950,000.00	19,985,923.91	1.000	1.329	1.348	75	10/15/2019
912828U32	3430	U S Treasury Securities		12/19/2016	20,000,000.00	19,934,400.00	19,968,779.45	1.000	1.531	1.552	106	11/15/2019
912828U73	3431	U S Treasury Securities		12/28/2016	20,000,000.00	19,942,200.00	19,986,252.31	1.375	1.543	1.564	136	12/15/2019
912828H52	3557	U S Treasury Securities		12/06/2018	10,000,000.00	9,953,500.00	9,927,863.86	1.250	2.689	2.726	183	01/31/2020
912828W22	3442	U S Treasury Securities		04/07/2017	20,000,000.00	19,911,800.00	19,993,955.19	1.375	1.414	1.434	198	02/15/2020
9128283Y4	3556	U S Treasury Securities		12/06/2018	10,000,000.00	10,003,900.00	9,972,224.39	2.250	2.715	2.753	212	02/29/2020
912828X21	3554	U S Treasury Securities		12/03/2018	15,000,000.00	14,933,250.00	14,866,599.18	1.500	2.754	2.793	258	04/15/2020
9128282J8	3551	U S Treasury Securities		11/30/2018	15,000,000.00	14,918,550.00	14,817,617.84	1.500	2.772	2.810	349	07/15/2020
912828Y46	3552	U S Treasury Securities		11/30/2018	15,000,000.00	15,082,650.00	14,972,654.30	2.625	2.774	2.812	365	07/31/2020
912828L32	3529	U S Treasury Securities		09/19/2018	20,000,000.00	19,856,200.00	19,702,356.92	1.375	2.758	2.796	396	08/31/2020
912828WC0	3527	U S Treasury Securities		09/19/2018	20,000,000.00	19,932,800.00	19,742,926.44	1.750	2.777	2.816	457	10/31/2020
912828A83	3582	U S Treasury Securities		02/15/2019	10,000,000.00	10,052,700.00	9,980,697.59	2.375	2.480	2.515	518	12/31/2020
9128283X6	3567	U S Treasury Securities		12/13/2018	15,000,000.00	15,061,500.00	14,888,752.80	2.250	2.711	2.749	564	02/15/2021
912828P87	3565	U S Treasury Securities		12/13/2018	15,000,000.00	14,803,650.00	14,628,073.41	1.125	2.732	2.770	577	02/28/2021
9128284B3	3569	U S Treasury Securities		12/21/2018	15,000,000.00	15,101,400.00	14,936,433.02	2.375	2.609	2.645	592	03/15/2021
912828C57	3570	U S Treasury Securities		12/21/2018	15,000,000.00	15,073,200.00	14,908,943.22	2.250	2.588	2.624	608	03/31/2021
912828R77	3573	U S Treasury Securities		12/26/2018	15,000,000.00	14,847,600.00	14,678,369.92	1.375	2.552	2.588	669	05/31/2021
9128284T4	3571	U S Treasury Securities		12/21/2018	15,000,000.00	15,193,350.00	14,995,928.86	2.625	2.604	2.640	684	06/15/2021
912828WR7	3574	U S Treasury Securities		12/26/2018	15,000,000.00	15,058,050.00	14,881,208.95	2.125	2.517	2.552	699	06/30/2021
912828Y20	3580	U S Treasury Securities		01/15/2019	15,000,000.00	15,202,200.00	15,028,875.00	2.625	2.488	2.523	714	07/15/2021
912828WY2	3575	U S Treasury Securities		12/27/2018	15,000,000.00	15,097,800.00	14,910,594.61	2.250	2.522	2.557	730	07/31/2021
9128282F6	3576	U S Treasury Securities		12/27/2018	15,000,000.00	14,763,300.00	14,567,968.75	1.125	2.543	2.578	761	08/31/2021
912828D72	3579	U S Treasury Securities		01/15/2019	15,000,000.00	15,029,250.00	14,841,636.28	2.000	2.503	2.537	761	08/31/2021
9128285A4	3587	U S Treasury Securities		02/28/2019	15,000,000.00	15,271,350.00	15,079,084.31	2.750	2.458	2.492	776	09/15/2021
912828F21	3588	U S Treasury Securities		02/28/2019	15,000,000.00	15,072,600.00	14,884,419.43	2.125	2.466	2.500	791	09/30/2021
912828F96	3604	U S Treasury Securities		04/05/2019	15,000,000.00	15,036,300.00	14,901,608.11	2.000	2.270	2.302	822	10/31/2021
912828G53	3605	U S Treasury Securities		04/05/2019	20,000,000.00	19,997,600.00	19,807,820.68	1.875	2.268	2.299	852	11/30/2021
9128285R7	3606	U S Treasury Securities		04/05/2019	15,000,000.00	15,265,500.00	15,113,490.66	2.625	2.262	2.294	867	12/15/2021
9128286C9	3612	U S Treasury Securities		04/29/2019	15,000,000.00	15,233,250.00	15,165,056.81	2.500	2.225	2.256	929	02/15/2022

Portfolio POOL AC PM (PRF\_PM2) 7.3.0

CUSIP	Investment #	Issuer	Average Balance	Purchase Date	Par Value	Market Value	Book Value	Stated Rate	YTM 360		Days to Maturity	Maturity Date
Treasury Coup	on Securities											
912828W55	3613	U S Treasury Securities		04/29/2019	15,000,000.00	15,001,200.00	14,901,936.16	1.875	2.236	2.267	942 (	02/28/2022
	Sub	ototal and Average	495,965,506.15	-	490,000,000.00	490,570,250.00	487,033,526.50	-	2.318	2.350	522	
Medium Term	Notes											
89236TDH5	3445	Toyota Motor Credit Cor	D	04/18/2017	10,000,000.00	9,984,400.00	9,995,414.22	1.550	1.746	1.770	78	10/18/2019
89236TDH5	3446	Toyota Motor Credit Cor	D	04/18/2017	7,930,000.00	7,917,629.20	7,926,499.17	1.550	1.738	1.762	78 <sup>-</sup>	10/18/2019
48127HAA7	3490	JP Morgan Chase Bank		12/29/2017	10,003,000.00	9,999,899.07	10,002,429.23	2.200	2.195	2.225	82 <sup>,</sup>	10/22/2019
14912L6J5	3484	Caterpillar Financial Serv	/ice	12/15/2017	7,695,000.00	7,685,304.30	7,687,198.62	2.000	2.145	2.175	217 (	03/05/2020
14912L6J5	3581	Caterpillar Financial Serv	/ice	02/15/2019	2,411,000.00	2,407,962.14	2,401,577.05	2.000	2.634	2.671	217 (	03/05/2020
06051GFN4	3491	Bank of America Corp		12/29/2017	10,000,000.00	9,997,200.00	10,002,750.00	2.250	2.180	2.210	264 (	04/21/2020
63254AAV0	3537	National Australia Bank/I	NY	09/28/2018	10,000,000.00	9,982,100.00	9,922,351.01	2.125	3.074	3.117	295 (	05/22/2020
24422ETS8	3534	John Deere		09/26/2018	9,000,000.00	8,969,040.00	8,926,067.44	1.950	2.861	2.900	326 (	06/22/2020
40428HPV8	3545	HSBC		11/20/2018	8,000,000.00	8,031,200.00	7,959,995.07	2.750	3.213	3.258	372 (	08/07/2020
857477AS2	3555	State Street Corp		12/06/2018	5,000,000.00	5,012,700.00	4,962,022.79	2.550	3.255	3.300	383 (	08/18/2020
4042Q1AE7	3610	HSBC		04/12/2019	10,804,000.00	11,064,376.40	11,106,353.89	4.875	2.762	2.800	389 (	08/24/2020
931142CZ4	3553	Walmart Inc		12/04/2018	3,053,000.00	3,095,345.11	3,061,857.73	3.250	2.964	3.005	451 <sup>-</sup>	10/25/2020
14912L6N6	3546	Caterpillar Financial Serv	/ice	11/26/2018	6,000,000.00	6,020,400.00	5,945,932.28	2.500	3.186	3.230	470 <sup>-</sup>	11/13/2020
24422ETZ2	3542	John Deere		11/20/2018	11,695,000.00	11,732,774.85	11,563,681.60	2.350	3.121	3.164	526 (	01/08/2021
21688AAF9	3538	Rabobank USA		09/28/2018	20,000,000.00	20,033,000.00	19,759,699.64	2.500	3.311	3.357	537 (	01/19/2021
24422ESL4	3572	John Deere		12/26/2018	5,000,000.00	5,045,400.00	4,976,221.95	2.800	3.068	3.110	581 (	03/04/2021
89236TEU5	3560	Toyota Motor Credit Cor	D	12/11/2018	15,000,000.00	15,185,700.00	14,920,083.85	2.950	3.232	3.277	621 (	04/13/2021
89236TEU5	3595	Toyota Motor Credit Cor	D	03/27/2019	10,000,000.00	10,123,800.00	10,086,644.57	2.950	2.391	2.424	621 (	04/13/2021
21688AAN2	3564	Cooperatieve Rabobank	UA	12/12/2018	10,000,000.00	10,117,100.00	9,942,769.32	3.125	3.423	3.470	634 (	04/26/2021
69371RP26	3602	PACCAR Financial Corp		04/05/2019	1,238,000.00	1,256,025.28	1,247,346.29	3.100	2.623	2.659	648 (	05/10/2021
857477AV5	3561	State Street Corp		12/11/2018	5,000,000.00	4,975,100.00	4,884,459.68	1.950	3.251	3.296	657 (	05/19/2021
857477AV5	3577	State Street Corp		12/28/2018	2,709,000.00	2,695,509.18	2,651,199.19	1.950	3.146	3.190	657 (	05/19/2021
857477AV5	3618	State Street Corp		05/03/2019	5,000,000.00	4,975,100.00	4,952,544.57	1.950	2.460	2.494	657 (	05/19/2021
24422ERE1	3562	John Deere		12/11/2018	5,000,000.00	5,151,000.00	5,054,890.33	3.900	3.261	3.306	711 (	07/12/2021
14912L6E6	3563	Caterpillar Financial Serv	/ice	12/11/2018	9,000,000.00	9,089,640.00	8,913,996.87	2.750	3.194	3.239	750 (	08/20/2021
24422ERH4	3594	John Deere		03/27/2019	15,000,000.00	15,276,450.00	15,206,673.53	3.150	2.467	2.501	806 <sup>,</sup>	10/15/2021
63254ABB3	3596	National Australia Bank/I	٧Y	03/29/2019	10,000,000.00	10,313,800.00	10,214,858.07	3.700	2.671	2.708	826 <sup>-</sup>	11/04/2021
24422EUQ0	3597	John Deere		03/29/2019	15,000,000.00	15,319,650.00	15,265,148.90	3.200	2.412	2.446	893 (	01/10/2022
084670BF4	3598	Berkshire Hathaway Fina	ance Cor	04/01/2019	10,000,000.00	10,318,900.00	10,269,170.66	3.400	2.246	2.278	914 (	01/31/2022
084670BF4	3603	Berkshire Hathaway Fina	ance Cor	04/05/2019	5,000,000.00	5,159,450.00	5,122,007.14	3.400	2.348	2.381	914 (	01/31/2022
89236TFX8	3609	Toyota Motor Credit Cor	D	04/12/2019	12,200,000.00	12,345,912.00	12,193,089.72	2.650	2.635	2.672	985 (	04/12/2022
89236TFX8	3619	Toyota Motor Credit Cor	0	05/06/2019	6,000,000.00	6,071,760.00	6,025,220.17	2.650	2.520	2.555	985 (	04/12/2022

Portfolio POOL AC PM (PRF\_PM2) 7.3.0

CUSIP	Investment	t# Issuer	Average Balance	Purchase Date	Par Value	Market Value	Book Value	Stated Rate	YTM 360		Days to Maturity	
Medium Term	lotes											
69371RP83	3626	PACCAR Financial	Corp	05/29/2019	9,845,000.00	9,948,569.40	9,920,320.16	2.650	2.382	2.415	1,013	05/10/2022
14912L5F4	3614	Caterpillar Financia	I Service	04/29/2019	5,506,000.00	5,608,907.14	5,548,272.41	2.850	2.531	2.566	1,035	06/01/2022
49327M2S2	3616	Key Bank NA		04/30/2019	4,100,000.00	4,110,086.00	4,071,374.01	2.400	2.620	2.656	1,043	06/09/2022
88579YAF8	3617	3M Company		05/02/2019	10,000,000.00	9,950,500.00	9,854,584.66	2.000	2.489	2.524	1,060	06/26/2022
665859AN4	3629	Northern Trust Corp	)	05/31/2019	10,000,000.00	10,034,600.00	10,088,739.02	2.375	2.307	2.339	1,097	08/02/2022
49327M2U7	3636	Key Bank NA		06/28/2019	22,200,000.00	22,931,490.00	23,259,733.22	3.375	2.256	2.287	1,314	03/07/2023
06406RAG2	3628	Bank of New York	Vellon Corp	05/30/2019	20,000,000.00	20,791,000.00	20,666,650.20	3.500	2.608	2.644	1,366	04/28/2023
	S	Subtotal and Average	356,686,087.34		354,389,000.00	358,728,780.07	356,559,828.23		2.660	2.697	711	
Money Market	Accounts											
SYS3505	3505	Dreyfus Treasury/A	gency Fund		21,814,581.11	21,814,581.11	21,814,581.11	2.190	2.160	2.190	1	
	S	Subtotal and Average	21,280,228.62		21,814,581.11	21,814,581.11	21,814,581.11		2.160	2.190	1	
		Total and Average	1,474,525,150.56		1,400,318,581.11	1,406,136,146.48	1,399,031,132.21		2.440	2.473	483	

# Stanislaus County Pool 2019/20 Portfolio Management Activity By Type July 1, 2019 through July 31, 2019

Negotiable CDs       53947CAL2     3539     Lloyds Bank Corp     2.990     07/29/2019     0.00     25,000,000 </th <th>00</th>	00
78012UKE4   3550   Royal Bank of Canada NY   2.960   07/25/2019   0.00   25,000,000     Subtotal   0.00   50,000,000	00
Subtotal     0.00     50,000,000       Commercial Paper DiscAmortizing     63873KUB1     3589     Natixis Banque Popular NY     2.520     07/11/2019     0.00     15,000,000       Subtotal     0.00     15,000,000     15,000,000     15,000,000     15,000,000       Managed Pool Account (Monthly Summary)     0.00     15,000,000     15,000,000     15,000,000	
Commercial Paper DiscAmortizing       63873KUB1     3589     Natixis Banque Popular NY     2.520     07/11/2019     0.00     15,000,000       Subtotal     0.00     15,000,000       Managed Pool Account (Monthly Summary)	00
63873KUB1   3589   Natixis Banque Popular NY   2.520   07/11/2019   0.00   15,000,000     Subtotal   0.00   15,000,000     Managed Pool Account (Monthly Summary)	00 110,000,000.00
Subtotal 0.00 15,000,000.   Managed Pool Account (Monthly Summary) 0.00 10,000,000.	
Managed Pool Account (Monthly Summary)	0
	84,639,036.11
SYS61     61     Local Agency Investment Fund     2.370     40,000,000.00     85,000,000.00	
	00
Subtotal 40,000,000.00 85,000,000.	20,000,000.00
Federal Agency Coupon Securities	
Subtotal	318,984,160.26
Treasury Coupon Securities	
912828S43 3420 U S Treasury Securities 0.750 07/15/2019 0.00 20,000,000	00
Subtotal 0.00 20,000,000	 00
Medium Term Notes	
Subtotal	356,559,828.23
Money Market Accounts (Monthly Summary)	
SYS3505     3505     Dreyfus Treasury/Agency Fund     2.190     116,355,271.08     120,946,210	28
Subtotal 116,355,271.08 120,946,210.	
Total 156,355,271.08 290,946,210.	28 21,814,581.11

# Stanislaus County Pool 2019/20 Portfolio Management Activity Summary July 2018 through July 2019

Month End				Yield t	o Maturity	Managed	Number	Number		
	Year	Number of Securities	Total Invested	360 Equivalent	365 Equivalent	Pool Rate	of Investments Purchased	of Investments Redeemed	Average Term	Average Days to Maturity
July	2018	75	1,270,669,294.95	1.851	1.877	1.813	0	5	664	234
August	2018	72	1,212,873,448.84	1.917	1.944	2.040	2	5	662	218
September	2018	80	1,239,656,812.25	2.062	2.090	2.090	13	8	686	279
October	2018	74	1,226,299,259.44	2.111	2.141	2.190	1	4	660	258
November	2018	80	1,373,602,971.28	2.257	2.288	2.260	11	3	627	270
December	2018	100	1,479,729,520.48	2.376	2.409	2.320	23	6	678	358
January	2019	96	1,409,073,455.20	2.402	2.435	2.390	2	6	687	365
February	2019	97	1,393,281,279.33	2.355	2.387	2.430	7	11	668	357
March	2019	92	1,426,513,455.42	2.394	2.427	2.440	6	3	661	361
April	2019	106	1,544,486,654.00	2.415	2.448	2.450	17	5	679	411
Мау	2019	111	1,560,572,231.49	2.443	2.477	2.450	11	4	723	467
June	2019	109	1,533,381,692.08	2.440	2.474	2.390	2	4	737	470
July	2019	105	1,399,031,132.21	2.440	2.473	2.370	0	4	784	483
	Average	e 92	1,389,936,246.69	2.266%	2.298%	2.279	7	5	686	349

# Stanislaus County Pool 2019/20 Portfolio Management Distribution of Investments By Type July 2018 through July 2019

Security Type	July 2018	August September 2018 2018		October 2018	November 2018	December 2018	January 2019	February 2019	March 2019	April 2019	May 2019	June 2019	July 2019	Average by Period
Certificates of Deposit - Bank														
Negotiable CDs	28.7	28.0	26.6	26.9	25.8	17.6	14.9	15.1	15.8	12.6	12.5	10.4	7.9	18.7%
Commercial Paper DiscAmortizing	11.0	9.4	4.0	4.1	5.1	4.0	4.2	4.3	5.2	7.4	6.1	6.5	6.1	5.9%
Bankers Acceptances -Amortizing														
Managed Pool Account		1.7	2.4	4.5	4.7	2.4	2.5	4.3	4.6	3.6	4.2	4.2	1.4	3.1%
Federal Agency Coupon Securities	27.8	28.4	25.9	25.3	25.5	25.1	24.9	25.4	22.7	21.3	20.4	20.8	22.8	24.3%
Federal Agency DiscAmortizing														
Treasury Coupon Securities	22.4	21.8	23.7	21.5	20.6	29.2	32.0	33.9	33.1	34.1	33.8	33.1	34.8	28.8%
Treasury Discounts -Amortizing														
Rolling Repurchase Agreements														
Repurchase Agreements - Term														
Medium Term Notes	9.0	9.4	16.7	16.9	16.9	19.7	20.0	15.1	18.0	18.7	21.4	23.3	25.5	17.7%
California Registered Warrants														
Money Market Accounts	1.2	1.3	0.7	0.9	1.3	2.1	1.5	2.0	0.7	2.3	1.7	1.7	1.6	1.5%
Municipal Anticipation Note														
Municipal Bonds														
Calif Local Agency Indebtedness														