### THE BOARD OF SUPERVISORS OF THE COUNTY OF STANISLAUS BOARD ACTION SUMMARY

DEPT:	Treasurer / Tax Colle	ctor	BOARD AGENDA DATE:	AGENDA:5.B.3 August 13, 2019
SUBJEC Acceptan Report		ounty Treasury P	ool June 2019 Monthly	Investment
BOARD	ACTION AS FOLLOW	'S:	RESOLUTION	NO. 2019-0503
and appro Ayes: Sup Noes: Sup Excused of Abstaining 1)X 2)	oved by the following vote bervisors: _Qlsen, Chiesa, pervisors:	e, Berryhill, DeMartini, None None None	Seconded by Supervisor	

ELIZABETH A. KING, Clerk of the Beard of Supervisors

File No.

### THE BOARD OF SUPERVISORS OF THE COUNTY OF STANISLAUS AGENDA ITEM

DEPT: Treasurer / Tax Collector BOARD AGENDA:5.B.3

AGENDA DATE: August 13, 2019

CONSENT: 📈

CEO CONCURRENCE: YES 4/5 Vote Required: No

### SUBJECT:

Acceptance of the Stanislaus County Treasury Pool June 2019 Monthly Investment Report

### **STAFF RECOMMENDATION:**

- Accept the June 2019 Investment Report for the Stanislaus County Treasury Pool. The report was prepared by the Stanislaus County Treasurer-Tax Collector's Office, reviewed for conformity with the Stanislaus County Treasury Pool Investment Policy by the Treasurer-Tax Collector, and has been distributed to the Stanislaus County Treasury Pool Oversight Committee.
- 2. Authorize the Chairman of the Board of Supervisors to sign on behalf of the Board that the report has been reviewed and accepted.

### **DISCUSSION:**

On April 16, 1996, the Board of Supervisors enacted Code Sections 2.30.010 through 2.30.040. This provided for a comprehensive policy of investment delegation and oversight, including:

- Delegation of day-to-day investment to the County Treasurer-Tax Collector;
- ♦ Qualifications for the Office of County Treasurer-Tax Collector; and
- Establishment of a Treasury Pool Oversight Committee.

On June 26, 2018, the Board of Supervisors reviewed and adopted revisions to the Investment Policy (Policy), effective July 1, 2018. Revisions to the Policy were prepared by the Stanislaus County Treasurer-Tax Collector and reviewed for conformity with California State law by the Treasury Oversight Committee members comprised of the County Auditor-Controller, the County Superintendent of Schools' designee, and a member of the public familiar with investments.

The Policy includes language that mandates the preparation of the monthly report and provides guidelines for its contents. Each monthly report contains a summary along with sufficient detail to show investment activity and compliance with legal and policy directives. The report is prepared by the Stanislaus County Treasurer-Tax Collector's Office, reviewed by the Treasurer-Tax Collector for conformity with the Stanislaus County Treasury Pool Investment Policy and has been distributed to the Treasury Pool Oversight Committee.

To provide additional information regarding the composition of the Treasury Pool and the diversity of holdings, the Treasurer-Tax Collector's monthly investment report has been expanded to include the composition of the pool, as provided by the Auditor-Controller, a comparison of the Treasury Pool investment holdings Year-on-Year, and a comparison of the Stanislaus County Treasury Pool to similar investment pools in the eight comparable counties. It should be noted that differences in size, cash flow, need, and composition of funds greatly impact the strategy used and that earnings rates will fluctuate over time.

Upon acceptance and signature of the Chairman of the Board of Supervisors, the report can be viewed on the Stanislaus County Treasurer-Tax Collector's Office website at <a href="http://www.stancounty.com/tr-tax/treasury.shtm">http://www.stancounty.com/tr-tax/treasury.shtm</a>.

### **POLICY ISSUE:**

Section 27133(e) of the State of California Government Code requires that the Treasurer of any county having an Oversight Committee prepare an investment report for said Committee. Section 2.30.040 of the Stanislaus County Code establishes the Treasury Oversight Committee and the Stanislaus County Investment Policy further mandates preparation, review, and acceptance of the investment report.

### **FISCAL IMPACT:**

As part of the administration of the Pool, costs associated with the report (estimated at approximately \$800 per month) are deducted from interest earnings before distribution is made to the participating agencies' funds.

### **BOARD OF SUPERVISORS' PRIORITY:**

The recommended actions are consistent with the Board's priority of *Delivering Efficient Public Services and Community Infrastructure* by providing transparency and adherence to the law through the issuance of monthly investment reports.

### STAFFING IMPACT:

There is no staffing impact associated with acceptance of the Treasury Pool's June 2019 Monthly Investment Report. Existing Department staff prepares the monthly report.

### **CONTACT PERSON:**

Nathan Amarante, Chief Deputy Treasurer Telephone: (209) 525-4466

### ATTACHMENT(S):

1. June 2019 Monthly Investment Report

### OFFICE OF TREASURER/TAX COLLECTOR



Donna Riley Treasurer/Tax Collector

PO Box 3052, Modesto, CA 95353-0859 Phone: 209.525.6524 Fax: 209.525-4333

### **County of Stanislaus Treasury Pool**

Monthly Investment Report June 2019

The Stanislaus County Treasury Pool yield to maturity for June 2019 was 2.44%. The Average-Days-to-Maturity at the end of June was 470 days.

With our current cash flow and investment schedule, we will have sufficient cash to meet our historical cash needs for the next six months, through the end of December 2019.

The portfolio has been reviewed by both the Treasurer/Tax Collector and the Assistant Treasurer/Tax Collector for compliance with the investment policy. The Union Bank custodial statement has been reviewed by both the Treasurer/Tax Collector and the Assistant Treasurer/Tax Collector for accuracy and completeness. The custodial statement is the source of market valuation for securities held by our custodial agent. All other securities are valued at cost.

The Treasury Monthly Investment Report for June 2019 has been forwarded to the Treasury Oversight Committee members.

Nathan Arkarante, Chief Deputy Treasurer

1/22/13

Donna Riley, Treasurer Tax Collector

The County of Stanislaus Board of Supervisors has reviewed and accepted the June 2019 Treasurer's Monthly Investment Report.

Chairman, Board of Supervisors

Date



TOTAL

### STANISLAUS COUNTY SHORT-TERM INVESTMENT POOL SUMMARY JUNE 30, 2019

CASHFLOW:	JUNE 2019	YTD FY 2018/2019	JUNE 2018	YTD FY 2017/2018
BEG. CASH BALANCE	1,570,999,412.10	1,402,455,043.23	1,403,013,905.04	1,331,853,957.72
RECEIPTS	242,183,026.18	3,116,534,225.63	255,584,463.26	2,910,940,140.43
DISBURSEMENTS	(265,342,753.68)	(2,971,149,584.26)	(256,143,325.07)	(2,840,339,054.92)
ENDING CASH BALANCE	1,547,839,684.60	1,547,839,684.60	1,402,455,043.23	1,402,455,043.23

INTEREST INCOME:	JUNE 2019	YTD FY 2018/2019	JUNE 2018	YTD FY 2017/2018
INTEREST RECEIVED	2,678,231.16	27,885,051.65	1,401,598.34	15,559,422.69
TREASURY EXPENSE	(67,765.65)	(812,268.00)	(57,930.80)	(695,170.00)
AUDITOR EXPENSE	(12,605.59)	(151,096.00)	(12,224.58)	(146,695.00)
NET DISTRIBUTION	2,597,859.92	26,921,687.65	1,331,442.96	14,717,557.69

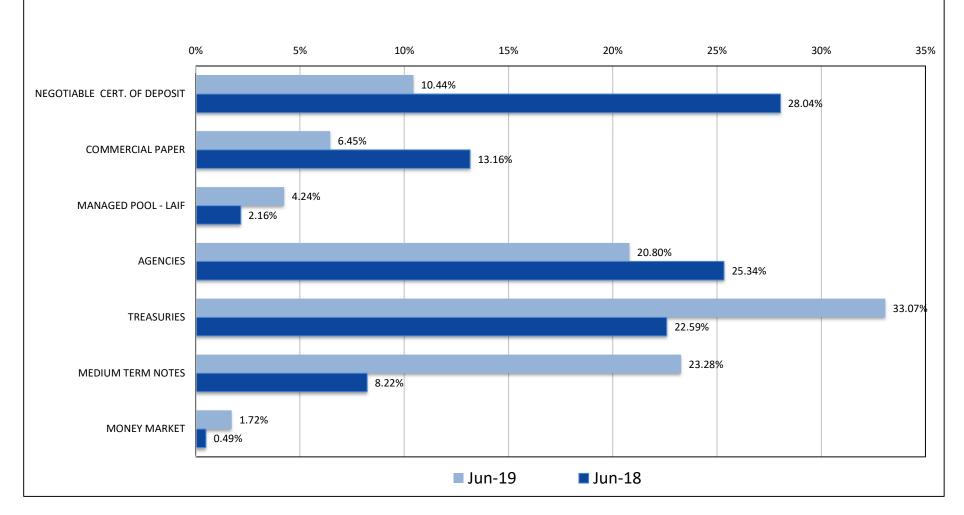
1,547,839,684.60

	DOLLAR	MARKET	MAX INVEST.	INVESTMENTS	MAX DAYS	AVG DAYS	YTM
BALANCE - 06/30/19	COST	VALUE	AS % OF TOTAL	AS % OF TOTAL	TO MATURE	TO MATURE	360 EQUIV.
NEGOTIABLE CERT. OF DEPOSIT	160,000,000.00	160,209,000.00	30.00%	10.44%	1,825	129	2.83%
COMMERCIAL PAPER	98,890,777.78	99,488,250.00	15.00%	6.45%	180	82	2.50%
MANAGED POOL - LAIF	65,000,000.00	65,111,266.35		4.24%		1	2.36%
AGENCIES	318,902,711.33	320,154,766.00		20.80%	1,825	492	2.28%
TREASURIES	506,849,477.49	511,538,050.00		33.07%	1,825	531	2.28%
MEDIUM TERM NOTES	356,775,289.90	359,533,533.89	30.00%	23.28%	1,825	743	2.66%
MONEY MARKET	26,405,520.31	26,405,520.31		1.72%		1	2.16%
TOTAL INVESTMENTS	1,532,823,776.81	1,542,440,386.55		100.00%		470	2.44%
CASH/BANK BALANCES	15,015,907.79	15,015,907.79					_

1,557,456,294.34

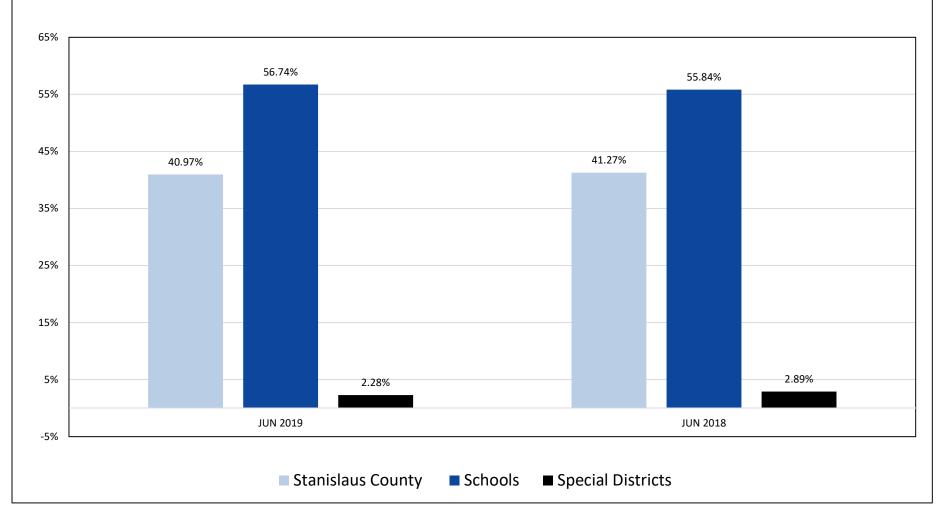


# STANISLAUS COUNTY TREASURY POOL YEARLY COMPARISON OF ASSET DISTRIBUTION JUNE 30, 2019 VS. JUNE 30, 2018



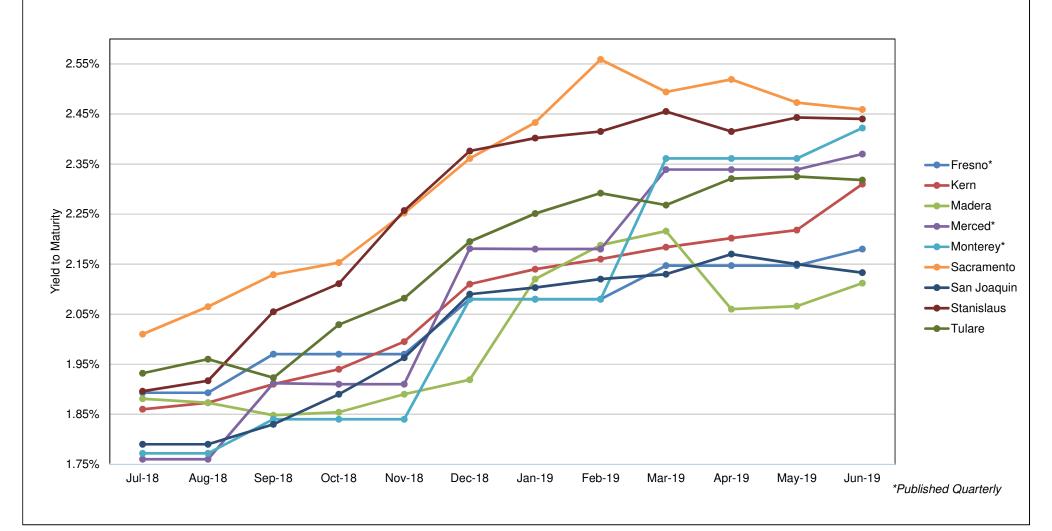


### STANISLAUS COUNTY TREASURY POOL YEARLY COMPARISON OF PARTICIPANTS JUNE 30, 2019 VS. JUNE 30, 2018



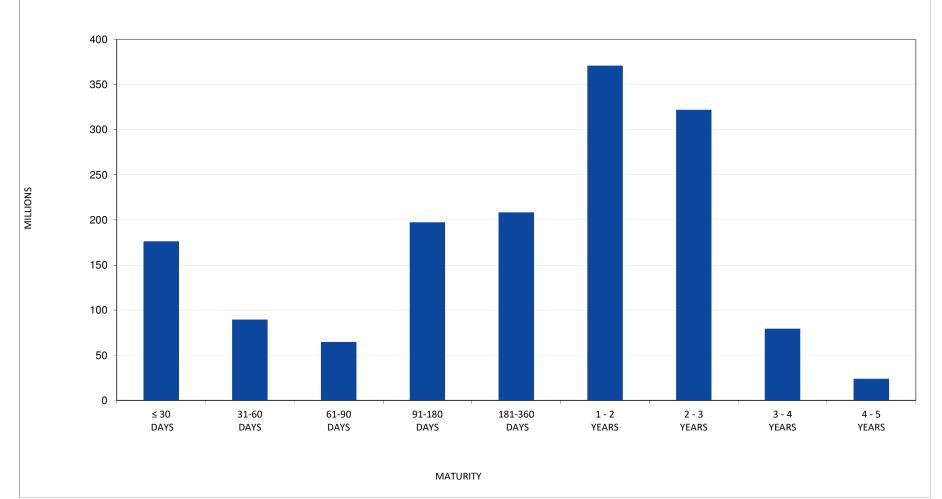


### STANISLAUS COUNTY TREASURY POOLED INVESTMENTS COMPARISON OF YIELD TO MATURITY FOR EIGHT COMPARABLE COUNTIES FISCAL YEAR 2018 - 2019





### STANISLAUS COUNTY TREASURY POOL MATURITY DISTRIBUTION JUNE 30, 2019





### STANISLAUS COUNTY TREASURY POOL INTEREST ON INVESTMENTS JUNE 2019

	90110/11	90115	90125	90130/31	90132/33	90140	90165			
	CERTIFICATE OF	COMMERCIAL	MANAGED	AGENCIES	TREASURIES	MED. TERM	MONEY	SYMPRO		
DATE	DEPOSIT	PAPER	FUNDS	COUP./DISC.	COUP./DISC.	NOTES	MARKET	TOTAL	ORACLE	VARIANCE
1								0.00	0.00	0.00
2								0.00	0.00	0.00
3						13,948.53		13,948.53	13,948.53	0.00
4		193,666.67					73,750.28	267,416.95	267,416.95	0.00
5								0.00	0.00	0.00
6								0.00	0.00	0.00
7								0.00	0.00	0.00
8								0.00	0.00	0.00
9								0.00	0.00	0.00
10				49,866.88		10,660.00		60,526.88	60,526.88	0.00
11								0.00	0.00	0.00
12				175,000.00				175,000.00	175,000.00	0.00
13								0.00	0.00	0.00
14				275,000.00				275,000.00	275,000.00	0.00
15								0.00	0.00	0.00
16								0.00	0.00	0.00
17					494,607.71			494,607.71	494,607.71	0.00
18								0.00	0.00	0.00
19								0.00	0.00	0.00
20	203,933.33							203,933.33	203,933.33	0.00
21								0.00	0.00	0.00
22								0.00	0.00	0.00
23								0.00	0.00	0.00
24						87,750.00		87,750.00	87,750.00	0.00
25								0.00	0.00	0.00
26	523,263.90			253,000.00		30,000.00		806,263.90	806,263.90	0.00
27								0.00	0.00	0.00
28				81,448.93	216,892.85	-4,557.92		293,783.86	293,783.86	0.00
29								0.00	0.00	0.00
30								0.00	0.00	0.00
TOTAL	727,197.23	193,666.67	0.00	834,315.81	711,500.56	137,800.61	73,750.28	2,678,231.16	2,678,231.16	0.00



# Stanislaus County Pool 2018/19 Portfolio Management Portfolio Summary June 30, 2019

Investments	Par Value	Market Value	Book Value	% of Portfolio	Term	Days to Maturity	YTM 360 Equiv.	
Negotiable CDs	160,000,000.00	160,209,000.00	160,000,000.00	10.43	388	129	2.829	
Commercial Paper DiscAmortizing	100,000,000.00	99,488,250.00	99,448,693.05	6.49	161	82	2.495	
Managed Pool Account	65,000,000.00	65,111,266.35	65,000,000.00	4.24	1	1	2.357	
Federal Agency Coupon Securities	319,115,000.00	320,154,766.00	318,902,711.33	20.80	854	492	2.280	
Treasury Coupon Securities	510,000,000.00	511,538,050.00	506,849,477.49	33.05	879	531	2.277	
Medium Term Notes	354,389,000.00	359,533,533.89	356,775,289.90	23.27	938	743	2.660	
Money Market Accounts	26,405,520.31	26,405,520.31	26,405,520.31	1.72	1	1	2.160	
Investments	1,534,909,520.31	1,542,440,386.55	1,533,381,692.08	100.00%	737	470	2.440	

Total Earnings	June 30 Month Ending	Fiscal Year To Date	Fiscal Year Ending
Current Year	3,089,781.71	30,735,703.49	30,735,703.49
Average Daily Balance	1,503,346,211.72	1,359,200,527.15	
Effective Rate of Return	2.50%	2.26%	

### Stanislaus County Pool 2018/19 Portfolio Management Portfolio Details - Investments June 30, 2019

CUSIP	Investment	# Issuer	Average Balance	Purchase Date	Par Value	Market Value	Book Value	Stated Rate	YTM 360		Days to Maturity	Maturity Date
Negotiable CDs												
78012UKE4	3550	Royal Bank of Canada	a NY	11/28/2018	25,000,000.00	25,010,250.00	25,000,000.00	2.960	2.960	3.001	24 (	07/25/2019
53947CAL2	3539	Lloyds Bank Corp		10/29/2018	25,000,000.00	25,012,250.00	25,000,000.00	2.990	2.990	3.032	28 (	07/29/2019
21685V6F1	3533	Cooperatieve Raboba	nk UA	09/25/2018	25,000,000.00	25,026,750.00	25,000,000.00	2.800	2.800	2.839	87 (	09/26/2019
53947CAR9	3544	Lloyds Bank Corp		11/16/2018	25,000,000.00	25,000,000.00	25,000,000.00	3.190	3.190	3.234	137	11/15/2019
22549LBD6	3485	Credit Suisse New Yo	rk	12/15/2017	25,000,000.00	25,020,250.00	25,000,000.00	2.370	2.370	2.403	168	12/16/2019
63873NQ20	3591	Natixis Banque Popula	ar NY	03/26/2019	15,000,000.00	15,060,300.00	15,000,000.00	2.730	2.730	2.768	267 (	03/24/2020
63873NQ61	3601	Natixis Banque Popula	ar NY	04/02/2019	20,000,000.00	20,079,200.00	20,000,000.00	2.700	2.700	2.738	276	04/02/2020
	s	ubtotal and Average	187,166,666.67		160,000,000.00	160,209,000.00	160,000,000.00		2.829	2.869	129	
Commercial Paper	r DiscAmor	tizing										
63873KUB1	3589	Natixis Banque Popula	ar NY	03/11/2019	15,000,000.00	14,990,100.00	14,989,500.00	2.520	2.542	2.577	10 (	07/11/2019
2254EBVT5	3586	Credit Suisse New Yo	rk	02/28/2019	25,000,000.00	24,907,750.00	24,898,270.83	2.570	2.603	2.640	57 (	08/27/2019
62479MW90	3600	MUFG Union Bank NA	A	04/01/2019	20,000,000.00	19,911,400.00	19,902,000.00	2.520	2.549	2.584	70 (	09/09/2019
62479MXR9	3611	MUFG Union Bank NA	A	04/29/2019	20,000,000.00	19,857,000.00	19,836,955.56	2.530	2.562	2.598	116	10/25/2019
62479MYR8	3635	MUFG Union Bank NA	A	06/27/2019	20,000,000.00	19,822,000.00	19,821,966.66	2.180	2.200	2.231	147	11/25/2019
	s	ubtotal and Average	83,687,512.36	_	100,000,000.00	99,488,250.00	99,448,693.05	-	2.495	2.529	82	
Managed Pool Acc	count											
SYS61	61	Local Agency Investm	ent Fund	_	65,000,000.00	65,111,266.35	65,000,000.00	2.390	2.357	2.390	1	
	s	ubtotal and Average	40,250,000.00		65,000,000.00	65,111,266.35	65,000,000.00		2.357	2.390	1	
Federal Agency C	oupon Secur	ities										
3130A8Y72	3515	Federal Home Loan B	ank	04/24/2018	20,000,000.00	19,974,000.00	19,971,605.21	0.875	2.377	2.410	35 (	08/05/2019
3130A8Y72	3517	Federal Home Loan B	ank	06/25/2018	25,000,000.00	24,967,500.00	24,963,768.75	0.875	2.406	2.439	35 (	08/05/2019
3130A9EP2	3418	Federal Home Loan B	ank	10/28/2016	20,000,000.00	19,942,000.00	19,995,814.89	1.000	1.092	1.107	87 (	09/26/2019
3133EJSU4	3519	Federal Farm Credit B	Bank	06/26/2018	20,000,000.00	20,036,200.00	20,000,000.00	2.530	2.495	2.530	178	12/26/2019
3133EG3J2	3441	Federal Farm Credit E	Bank	04/06/2017	20,000,000.00	19,953,400.00	20,006,198.59	1.550	1.469	1.489	193 (	01/10/2020
3133EHCS0	3437	Federal Farm Credit E	Bank	03/16/2017	20,000,000.00	19,945,600.00	20,000,000.00	1.700	1.677	1.700	259 (	03/16/2020
3133EJW88	3547	Federal Farm Credit E	Bank	11/26/2018	20,000,000.00	20,137,400.00	19,987,722.22	2.750	2.781	2.820	330 (	05/26/2020
313383HU8	3548	Federal Home Loan B	ank	11/26/2018	20,000,000.00	19,949,600.00	19,799,693.17	1.750	2.799	2.838	347 (	06/12/2020
313370US5	3549	Federal Home Loan B	ank	11/26/2018	20,000,000.00	20,220,800.00	20,000,000.00	2.875	2.834	2.874	438 (	09/11/2020
3130ACE26	3585	Federal Home Loan B	ank	02/15/2019	9,805,000.00	9,740,287.00	9,667,651.12	1.375	2.498	2.533	455 (	09/28/2020
3130AEWA4	3583	Federal Home Loan B	ank	02/15/2019	10,000,000.00	10,085,700.00	10,011,288.40	2.625	2.497	2.531	458	10/01/2020
3133EHW58	3481	Federal Farm Credit E	Bank	11/27/2017	25,000,000.00	25,006,250.00	24,985,358.80	1.900	1.916	1.943	515	11/27/2020
3133EJ2R9	3559	Federal Farm Credit B	Bank	12/14/2018	20,000,000.00	20,251,600.00	19,987,360.83	2.750	2.757	2.795	532	12/14/2020
3130A0EN6	3608	Federal Home Loan B	lank	04/10/2019	9,355,000.00	9,594,955.75	9,475,775.97	2.875	2.294	2.326	002	12/10/2021

Portfolio POOL AC PM (PRF\_PM2) 7.3.0

Run Date: 07/11/2019 - 16:48

### Stanislaus County Pool 2018/19 Portfolio Management Portfolio Details - Investments June 30, 2019

CUSIP	Investment #	Issuer	Average Balance	Purchase Date	Par Value	Market Value	Book Value	Stated Rate	YTM 360		Days to Maturity	
Federal Agency	Coupon Securit	ies										
3130A0EN6	3620	Federal Home Loan B	Bank	05/28/2019	5,260,000.00	5,394,919.00	5,354,549.37	2.875	2.086	2.115	893	12/10/2021
313378WG2	3607	Federal Home Loan E	Bank	04/10/2019	15,000,000.00	15,272,550.00	15,091,813.94	2.500	2.360	2.393	984	03/11/2022
313380GJ0	3627	Federal Home Loan E	Bank	05/29/2019	10,000,000.00	10,059,000.00	10,004,459.02	2.000	2.101	2.130	1,166	09/09/2022
3133EGWJ0	3621	Federal Farm Credit I	Bank	05/29/2019	5,695,000.00	5,616,124.25	5,576,971.50	1.400	2.111	2.140	1,186	09/29/2022
3133EKLS3	3630	Federal Farm Credit I	Bank	05/31/2019	8,000,000.00	8,003,040.00	8,011,919.55	2.690	2.646	2.683	1,598	11/15/2023
3133EKMM5	3631	Federal Farm Credit I	Bank	05/31/2019	16,000,000.00	16,003,840.00	16,010,760.00	2.690	2.654	2.690	1,697	02/22/2024
	Sul	btotal and Average	318,911,411.47	-	319,115,000.00	320,154,766.00	318,902,711.33		2.280	2.311	492	
Treasury Coupo	on Securities											
912828S43	3420	U S Treasury Securiti	es	11/29/2016	20,000,000.00	19,988,600.00	19,995,889.87	0.750	1.278	1.296	14	07/15/2019
9128282B5	3423	U S Treasury Securiti	es	12/02/2016	20,000,000.00	19,962,400.00	19,985,452.59	0.750	1.334	1.352	45	08/15/2019
912828T59	3422	U S Treasury Securiti	es	11/30/2016	20,000,000.00	19,936,000.00	19,980,217.39	1.000	1.329	1.348	106	10/15/2019
912828U32	3430	U S Treasury Securiti	es	12/19/2016	20,000,000.00	19,915,600.00	19,959,648.92	1.000	1.531	1.552	137	11/15/2019
912828U73	3431	U S Treasury Securiti	es	12/28/2016	20,000,000.00	19,936,800.00	19,983,118.65	1.375	1.543	1.564	167	12/15/2019
912828H52	3557	U S Treasury Securiti	es	12/06/2018	10,000,000.00	9,950,800.00	9,915,774.01	1.250	2.689	2.726	214	01/31/2020
912828W22	3442	U S Treasury Securiti	es	04/07/2017	20,000,000.00	19,914,000.00	19,993,020.43	1.375	1.414	1.434	229	02/15/2020
9128283Y4	3556	U S Treasury Securiti	es	12/06/2018	10,000,000.00	10,012,900.00	9,968,218.30	2.250	2.715	2.753	243	02/29/2020
912828X21	3554	U S Treasury Securiti	es	12/03/2018	15,000,000.00	14,937,900.00	14,850,843.18	1.500	2.754	2.793	289	04/15/2020
9128282J8	3551	U S Treasury Securiti	es	11/30/2018	15,000,000.00	14,930,850.00	14,801,712.42	1.500	2.772	2.810	380	07/15/2020
912828Y46	3552	U S Treasury Securiti	es	11/30/2018	15,000,000.00	15,110,100.00	14,970,369.14	2.625	2.774	2.812	396	07/31/2020
912828L32	3529	U S Treasury Securiti	es	09/19/2018	20,000,000.00	19,876,600.00	19,679,056.57	1.375	2.758	2.796	427	08/31/2020
912828WC0	3527	U S Treasury Securiti	es	09/19/2018	20,000,000.00	19,965,600.00	19,725,488.19	1.750	2.777	2.816	488	10/31/2020
912828A83	3582	U S Treasury Securiti	es	02/15/2019	10,000,000.00	10,078,900.00	10,009,739.48	2.375	2.480	2.515	549	12/31/2020
9128283X6	3567	U S Treasury Securiti	es	12/13/2018	15,000,000.00	15,102,000.00	14,882,728.58	2.250	2.711	2.749	595	02/15/2021
912828P87	3565	U S Treasury Securiti	es	12/13/2018	15,000,000.00	14,830,650.00	14,608,394.76	1.125	2.732	2.770	608	02/28/2021
9128284B3	3569	U S Treasury Securiti	es	12/21/2018	15,000,000.00	15,144,750.00	14,933,167.59	2.375	2.609	2.645	623	03/15/2021
912828C57	3570	U S Treasury Securiti	es	12/21/2018	15,000,000.00	15,116,550.00	14,904,382.78	2.250	2.588	2.624	639	03/31/2021
912828R77	3573	U S Treasury Securiti	es	12/26/2018	15,000,000.00	14,887,500.00	14,663,728.19	1.375	2.552	2.588	700	05/31/2021
9128284T4	3571	U S Treasury Securiti	es	12/21/2018	15,000,000.00	15,250,200.00	14,995,747.65	2.625	2.604	2.640	715	06/15/2021
912828WR7	3574	U S Treasury Securiti	es	12/26/2018	15,000,000.00	15,107,850.00	14,876,036.63	2.125	2.517	2.552	730	06/30/2021
912828Y20	3580	U S Treasury Securiti	es	01/15/2019	15,000,000.00	15,259,650.00	15,030,105.47	2.625	2.488	2.523	745	07/15/2021
912828WY2	3575	U S Treasury Securiti	es	12/27/2018	15,000,000.00	15,148,800.00	14,906,864.20	2.250	2.522	2.557	761	07/31/2021
9128282F6	3576	U S Treasury Securiti	es	12/27/2018	15,000,000.00	14,800,800.00	14,550,664.43	1.125	2.543	2.578	792	08/31/2021
912828D72	3579	U S Treasury Securiti	es	01/15/2019	15,000,000.00	15,079,650.00	14,835,293.28	2.000	2.503	2.537	792	08/31/2021
9128285A4	3587	U S Treasury Securiti	es	02/28/2019	15,000,000.00	15,332,850.00	15,082,189.72	2.750	2.458	2.492	807	09/15/2021
912828F21	3588	U S Treasury Securiti	es	02/28/2019	15,000,000.00	15,126,600.00	14,879,968.31	2.125	2.466	2.500	822	09/30/2021

Portfolio POOL AC PM (PRF\_PM2) 7.3.0

Run Date: 07/11/2019 - 16:48

### Stanislaus County Pool 2018/19 Portfolio Management Portfolio Details - Investments June 30, 2019

CUSIP	Investment #	Issuer	Average Balance	Purchase Date	Par Value	Market Value	Book Value	Stated Rate	YTM 360		Days to Maturity	Maturity Date
Treasury Coup	on Securities											
912828F96	3604	U S Treasury Securiti	ies	04/05/2019	15,000,000.00	15,090,900.00	14,897,959.46	2.000	2.270	2.302	853	10/31/2021
912828G53	3605	U S Treasury Securiti	ies	04/05/2019	20,000,000.00	20,063,200.00	19,800,948.95	1.875	2.268	2.299	883	11/30/2021
9128285R7	3606	U S Treasury Securiti	ies	04/05/2019	15,000,000.00	15,328,650.00	15,117,477.45	2.625	2.262	2.294	898	12/15/2021
9128286C9	3612	U S Treasury Securiti	ies	04/29/2019	15,000,000.00	15,294,750.00	15,167,992.33	2.500	2.225	2.256	960	02/15/2022
912828W55	3613	U S Treasury Securiti	ies	04/29/2019	15,000,000.00	15,055,650.00	14,897,278.57	1.875	2.236	2.267	973	02/28/2022
	Sul	btotal and Average	516,144,954.90	<del>-</del>	510,000,000.00	511,538,050.00	506,849,477.49	•	2.277	2.309	531	
Medium Term N	Notes											
89236TDH5	3445	Toyota Motor Credit (	Corp	04/18/2017	10,000,000.00	9,979,100.00	9,993,627.56	1.550	1.746	1.770	109	10/18/2019
89236TDH5	3446	Toyota Motor Credit (	Corp	04/18/2017	7,930,000.00	7,913,426.30	7,925,135.21	1.550	1.738	1.762	109	10/18/2019
48127HAA7	3490	JP Morgan Chase Ba	•	12/29/2017	10,003,000.00	9,999,699.01	10,002,217.84	2.200	2.195	2.225	113	10/22/2019
14912L6J5	3484	Caterpillar Financial S	Service	12/15/2017	7,695,000.00	7,676,532.00	7,686,104.96	2.000	2.145	2.175	248	03/05/2020
14912L6J5	3581	Caterpillar Financial S	Service	02/15/2019	2,411,000.00	2,405,213.60	2,400,256.08	2.000	2.634	2.671	248	03/05/2020
06051GFN4	3491	Bank of America Corp	0	12/29/2017	10,000,000.00	9,998,300.00	10,003,067.31	2.250	2.180	2.210	295	04/21/2020
63254AAV0	3537	National Australia Ba	nk/NY	09/28/2018	10,000,000.00	9,985,400.00	9,914,345.96	2.125	3.074	3.117	326	05/22/2020
24422ETS8	3534	John Deere		09/26/2018	9,000,000.00	8,976,870.00	8,919,157.86	1.950	2.861	2.900	357	06/22/2020
40428HPV8	3545	HSBC		11/20/2018	8,000,000.00	8,040,320.00	7,956,715.98	2.750	3.213	3.258	403	08/07/2020
857477AS2	3555	State Street Corp		12/06/2018	5,000,000.00	5,022,200.00	4,959,000.74	2.550	3.255	3.300	414	08/18/2020
4042Q1AE7	3610	HSBC		04/12/2019	10,804,000.00	11,102,622.56	11,124,536.23	4.875	2.762	2.800	420	08/24/2020
931142CZ4	3553	Walmart Inc		12/04/2018	3,053,000.00	3,101,817.47	3,062,456.23	3.250	2.964	3.005	482	10/25/2020
14912L6N6	3546	Caterpillar Financial S	Service	11/26/2018	6,000,000.00	6,019,800.00	5,942,421.39	2.500	3.186	3.230	501	11/13/2020
24422ETZ2	3542	John Deere		11/20/2018	11,695,000.00	11,729,968.05	11,556,061.57	2.350	3.121	3.164	557	01/08/2021
21688AAF9	3538	Rabobank USA		09/28/2018	20,000,000.00	20,069,400.00	19,746,046.21	2.500	3.311	3.357	568	01/19/2021
24422ESL4	3572	John Deere		12/26/2018	5,000,000.00	5,044,400.00	4,974,977.03	2.800	3.068	3.110	612 (	03/04/2021
89236TEU5	3560	Toyota Motor Credit (	Corp	12/11/2018	15,000,000.00	15,206,400.00	14,916,166.39	2.950	3.232	3.277	652	04/13/2021
89236TEU5	3595	Toyota Motor Credit (	Corp	03/27/2019	10,000,000.00	10,137,600.00	10,090,891.85	2.950	2.391	2.424	652	04/13/2021
21688AAN2	3564	Cooperatieve Raboba	ank UA	12/12/2018	10,000,000.00	10,159,500.00	9,940,022.25	3.125	3.423	3.470	665 (	04/26/2021
69371RP26	3602	PACCAR Financial C	orp	04/05/2019	1,238,000.00	1,258,699.36	1,247,785.09	3.100	2.623	2.659	679	05/10/2021
857477AV5	3561	State Street Corp		12/11/2018	5,000,000.00	4,986,950.00	4,879,110.59	1.950	3.251	3.296	688	05/19/2021
857477AV5	3577	State Street Corp		12/28/2018	2,709,000.00	2,701,929.51	2,648,523.23	1.950	3.146	3.190	688	05/19/2021
857477AV5	3618	State Street Corp		05/03/2019	5,000,000.00	4,986,950.00	4,950,347.55	1.950	2.460	2.494	688	05/19/2021
24422ERE1	3562	John Deere		12/11/2018	5,000,000.00	5,171,900.00	5,057,239.42	3.900	3.261	3.306	742 (	07/12/2021
14912L6E6	3563	Caterpillar Financial S	Service	12/11/2018	9,000,000.00	9,076,500.00	8,910,505.54	2.750	3.194	3.239	781 (	08/20/2021
24422ERH4	3594	John Deere		03/27/2019	15,000,000.00	15,346,500.00	15,214,482.35	3.150	2.467	2.501	837	10/15/2021
63254ABB3	3596	National Australia Ba	nk/NY	03/29/2019	10,000,000.00	10,314,900.00	10,222,786.42	3.700	2.671	2.708	857	11/04/2021
24422EUQ0	3597	John Deere		03/29/2019	15,000,000.00	15,391,200.00	15,379,531.68	3.200	2.412	2.446	924	01/10/2022

Portfolio POOL AC

Run Date: 07/11/2019 - 16:48

### Stanislaus County Pool 2018/19 Portfolio Management Portfolio Details - Investments June 30, 2019

CUSIP	Investmen	t# Issuer	Average Balance	Purchase Date	Par Value	Market Value	Book Value	Stated Rate	YTM 360		Days to Maturity	
Medium Term N	Notes											
084670BF4	3598	Berkshire Hathaway	/ Finance Cor	04/01/2019	10,000,000.00	10,399,700.00	10,335,764.10	3.400	2.246	2.278	945 (	01/31/2022
084670BF4	3603	Berkshire Hathaway	/ Finance Cor	04/05/2019	5,000,000.00	5,199,850.00	5,156,773.01	3.400	2.348	2.381	945 (	01/31/2022
89236TFX8	3609	Toyota Motor Credi	t Corp	04/12/2019	12,200,000.00	12,391,418.00	12,192,876.22	2.650	2.635	2.672	1,016 (	04/12/2022
89236TFX8	3619	Toyota Motor Credi	t Corp	05/06/2019	6,000,000.00	6,094,140.00	6,025,671.87	2.650	2.520	2.555	1,016 (	04/12/2022
69371RP83	3626	PACCAR Financial	Corp	05/29/2019	9,845,000.00	9,965,404.35	9,922,168.53	2.650	2.382	2.415	1,044 (	05/10/2022
14912L5F4	3614	Caterpillar Financia	I Service	04/29/2019	5,506,000.00	5,609,402.68	5,549,515.72	2.850	2.531	2.566	1,066 (	06/01/2022
49327M2S2	3616	Key Bank NA		04/30/2019	4,100,000.00	4,114,965.00	4,070,538.62	2.400	2.620	2.656	1,074 (	06/09/2022
88579YAF8	3617	3M Company		05/02/2019	10,000,000.00	9,991,300.00	9,850,410.05	2.000	2.489	2.524	1,091 (	06/26/2022
665859AN4	3629	Northern Trust Corp	)	05/31/2019	10,000,000.00	10,095,200.00	10,089,022.98	2.375	2.307	2.339	1,128 (	08/02/2022
49327M2U7	3636	Key Bank NA		06/28/2019	22,200,000.00	23,009,856.00	23,278,916.43	3.375	2.256	2.287	1,345 (	03/07/2023
06406RAG2	3628	Bank of New York N	Mellon Corp	05/30/2019	20,000,000.00	20,858,200.00	20,680,111.85	3.500	2.608	2.644	1,397	04/28/2023
	;	Subtotal and Average	335,899,800.97		354,389,000.00	359,533,533.89	356,775,289.90		2.660	2.697	743	
Money Market	Accounts											
SYS3505	3505	Dreyfus Treasury/A	gency Fund	_	26,405,520.31	26,405,520.31	26,405,520.31	2.190	2.160	2.190	1	
	:	Subtotal and Average	21,285,865.36		26,405,520.31	26,405,520.31	26,405,520.31		2.160	2.190	1	
		Total and Average	1,503,346,211.72		1,534,909,520.31	1,542,440,386.55	1,533,381,692.08		2.440	2.474	470	

# Stanislaus County Pool 2018/19 Portfolio Management Activity By Type June 1, 2019 through June 30, 2019

CUSIP	Investment #	Issuer	Stated Rate	Transaction Date	Purchases or Deposits	Redemptions or Withdrawals	Balance	
Negotiable CDs	5							
78012UHP3	3526	Royal Bank of Canada NY	2.660	06/20/2019	0.00	10,000,000.00		
85325TP90	3532	Standard Chartered Bk NY	2.740	06/26/2019	0.00	25,000,000.00		
		Subtotal			0.00	35,000,000.00	160,000,000.00	
Commercial Pa	per DiscAmortizi	ng						
62479MYR8	3635	MUFG Union Bank NA	2.180	06/27/2019	19,817,122.22	0.00		
63873KT49	3568	Natixis Banque Popular NY	2.800	06/04/2019	0.00	15,000,000.00		
		Subtotal			19,817,122.22	15,000,000.00	99,448,693.05	
Managed Pool	Account (Monthly	Summary)						
SYS61	61	Local Agency Investment Fund	2.390		60,000,000.00	60,000,000.00		
		Subtotal			60,000,000.00	60,000,000.00	65,000,000.00	
Federal Agency	y Coupon Securitie	s						
		Subtotal					318,902,711.33	
Treasury Coup	on Securities							
912828R85	3419	U S Treasury Securities	0.875	06/15/2019	0.00	20,000,000.00		
		Subtotal			0.00	20,000,000.00	506,849,477.49	
Medium Term I	Notes							
49327M2U7	3636	Key Bank NA	3.375	06/28/2019	23,049,816.00	0.00		
		Subtotal			23,049,816.00	0.00	356,775,289.90	
Money Market	Accounts (Monthly	Summary)						
SYS3505	3505	Dreyfus Treasury/Agency Fund	2.190		106,471,013.30	106,773,428.30		
		Subtotal			106,471,013.30	106,773,428.30	26,405,520.31	
		Total			209,337,951.52	236,773,428.30	1,533,381,692.08	

# Stanislaus County Pool 2018/19 Portfolio Management Activity Summary June 2018 through June 2019

Month End				Yield to Maturity		Managed	Number	Number		
	Year	Number of Securities	Total Invested	360 Equivalent	365 Equivalent	Pool Rate	of Investments Purchased	of Investments Redeemed	Average Term	Average Days to Maturity
June	2018	82	1,391,882,553.91	1.893	1.919	1.900	6	7	633	244
July	2018	75	1,270,669,294.95	1.896	1.922	1.813	0	5	664	234
August	2018	72	1,212,873,448.84	1.917	1.944	2.040	2	5	662	218
September	2018	80	1,239,656,812.25	2.062	2.090	2.090	13	8	686	279
October	2018	74	1,226,299,259.44	2.111	2.141	2.190	1	4	660	258
November	2018	80	1,373,602,971.28	2.257	2.288	2.260	11	3	627	270
December	2018	100	1,479,729,520.48	2.376	2.409	2.320	23	6	678	358
January	2019	96	1,409,073,455.20	2.402	2.435	2.390	2	6	687	365
February	2019	97	1,393,281,279.33	2.355	2.387	2.430	7	11	668	357
March	2019	92	1,426,513,455.42	2.394	2.427	2.440	6	3	661	361
April	2019	106	1,544,486,654.00	2.415	2.448	2.450	17	5	679	411
May	2019	111	1,560,572,231.49	2.443	2.477	2.450	11	4	723	467
June	2019	109	1,533,381,692.08	2.440	2.474	2.390	2	4	737	470
	Averag	e 90	1,389,386,356.05	2.228%	2.259%	2.243	8	5	674	330

# Stanislaus County Pool 2018/19 Portfolio Management Distribution of Investments By Type June 2018 through June 2019

On consider Torres	June	July	August Se	•	October	November	December	January	February	March	April	May	June	Average
Security Type	2018	2018	2018	2018	2018	2018	2018	2019	2019	2019	2019	2019	2019	by Period
Certificates of Deposit - Bank														
Negotiable CDs	28.0	28.7	28.0	26.6	26.9	25.8	17.6	14.9	15.1	15.8	12.6	12.5	10.4	20.2%
Commercial Paper DiscAmortizing	13.2	11.0	9.4	4.0	4.1	5.1	4.0	4.2	4.3	5.2	7.4	6.1	6.5	6.5%
Bankers Acceptances -Amortizing														
Managed Pool Account	2.2		1.7	2.4	4.5	4.7	2.4	2.5	4.3	4.6	3.6	4.2	4.2	3.2%
Federal Agency Coupon Securities	25.3	27.8	28.4	25.9	25.3	25.5	25.1	24.9	25.4	22.7	21.3	20.4	20.8	24.5%
Federal Agency DiscAmortizing														
Treasury Coupon Securities	22.6	22.4	21.8	23.7	21.5	20.6	29.2	32.0	33.9	33.1	34.1	33.8	33.1	27.8%
Treasury Discounts -Amortizing														
Rolling Repurchase Agreements														
Repurchase Agreements - Term														
Medium Term Notes	8.2	9.0	9.4	16.7	16.9	16.9	19.7	20.0	15.1	18.0	18.7	21.4	23.3	16.4%
California Registered Warrants														
Money Market Accounts	0.5	1.2	1.3	0.7	0.9	1.3	2.1	1.5	2.0	0.7	2.3	1.7	1.7	1.4%
Municipal Anticipation Note														
Municipal Bonds														
Calif Local Agency Indebtedness														