THE BOARD OF SUPERVISORS OF THE COUNTY OF STANISLAUS BOARD ACTION SUMMARY

AGENDA DATE: January 14, 2020 SUBJECT: Acceptance of the Stanislaus County Treasury Pool November 2019 Monthly Investment Report **BOARD ACTION AS FOLLOWS: RESOLUTION NO. 2020-0018** On motion of Supervisor Withrow , Seconded by Supervisor ____ DeMartini ______ and approved by the following vote. Ayes: Supervisors: Chiesa, DeMartini, Withrow and Chairwoman Olsen Noes: Supervisors: None Excused or Absent: Supervisors: Berryhill Abstaining: Supervisor: None 1) X Approved as recommended Denied Approved as amended Other:

Pam VII I ARREAL Assistant Clerk

File No.

BOARD AGENDA:5.B.5

DEPT.

Treasurer / Tax Collector

THE BOARD OF SUPERVISORS OF THE COUNTY OF STANISLAUS AGENDA ITEM

DEPT: Treasurer / Tax Collector BOARD AGENDA:5.B.5

AGENDA DATE: January 14, 2020

CONSENT: 📈

CEO CONCURRENCE: YES 4/5 Vote Required: No

SUBJECT:

Acceptance of the Stanislaus County Treasury Pool November 2019 Monthly Investment Report

STAFF RECOMMENDATION:

- 1. Accept the November 2019 Investment Report for the Stanislaus County Treasury Pool.
- 2. Authorize the Chairwoman of the Board of Supervisors to sign on behalf of the Board that the report has been reviewed and accepted.

DISCUSSION:

On April 16, 1996, the Board of Supervisors enacted Code Sections 2.30.010 through 2.30.040. This provided for a comprehensive policy of investment delegation and oversight, including:

- Delegation of day-to-day investment to the County Treasurer-Tax Collector;
- Qualifications for the Office of County Treasurer-Tax Collector; and
- Establishment of a Treasury Pool Oversight Committee.

On June 25, 2019, the Board of Supervisors reviewed and adopted revisions to the Investment Policy (Policy), effective July 1, 2019. Revisions to the Policy were prepared by the Stanislaus County Treasurer-Tax Collector and reviewed for conformity with California State law by the Treasury Oversight Committee members comprised of the County Auditor-Controller, the County Superintendent of Schools' designee, and a member of the public familiar with investments.

The Policy includes language that mandates the preparation of the monthly report and provides guidelines for its contents. Each monthly report contains a summary along with sufficient detail to show investment activity and compliance with legal and policy directives. The report is prepared by the Stanislaus County Treasurer-Tax Collector's Office, reviewed by the Treasurer-Tax Collector for conformity with the Stanislaus County Treasury Pool Investment Policy, and distributed to the Treasury Pool Oversight Committee.

The Stanislaus County Treasury Pool yield to maturity for November 2019 was 2.34%. The Average-Days-to-Maturity at the end of November was 488 days. With the current cash flow and investment schedule, the Treasury is projecting sufficient cash to meet historical cash needs for the next six months, through the end of May 2020. To provide

additional information regarding the composition of the Treasury Pool and the diversity of holdings, the Treasurer-Tax Collector's monthly investment report includes the composition of the pool, as provided by the Auditor-Controller, a comparison of the Treasury Pool investment holdings Year-on-Year, and a comparison of the Stanislaus County Treasury Pool to similar investment pools in the eight comparable counties. It should be noted that differences in size, cash flow, need, and composition of funds greatly impact the strategy used and that earnings rates will fluctuate over time.

Upon acceptance and signature of the Chairwoman, the report can be viewed on the Stanislaus County Treasurer-Tax Collector's Office website at http://www.stancounty.com/tr-tax/treasury.shtm.

POLICY ISSUE:

Section 27133(e) of the State of California Government Code requires that the Treasurer of any county having an Oversight Committee prepare an investment report for said Committee. Section 2.30.040 of the Stanislaus County Code establishes the Treasury Oversight Committee and the Stanislaus County Investment Policy further mandates preparation, review, and acceptance of the investment report.

FISCAL IMPACT:

As part of the administration of the Pool, costs associated with the report (estimated at approximately \$800 per month) are deducted from interest earnings before distribution is made to the participating agencies' funds.

BOARD OF SUPERVISORS' PRIORITY:

The recommended actions are consistent with the Board's priority of *Delivering Efficient Public Services and Community Infrastructure* by providing transparency and adherence to the law through the issuance of monthly investment reports.

STAFFING IMPACT:

There is no staffing impact associated with acceptance of the Treasury Pool's November 2019 Monthly Investment Report. Existing Department staff prepares the monthly report.

CONTACT PERSON:

Nathan Amarante, Chief Deputy Treasurer Telephone: (209) 525-4466

ATTACHMENT(S):

1. November 2019 Monthly Investment Report

OFFICE OF TREASURER/TAX COLLECTOR



Donna Riley Treasurer/Tax Collector

PO Box 3052, Modesto, CA 95353-0859 Phone: 209.525.6524 Fax: 209.525-4333

County of Stanislaus Treasury Pool

Monthly Investment Report November 2019

The Stanislaus County Treasury Pool yield to maturity for November 2019 was 2.34%. The Average-Days-to-Maturity at the end of November was 488 days.

With our current cash flow and investment schedule, we will have sufficient cash to meet our historical cash needs for the next six months, through the end of May 2020.

The portfolio has been reviewed by both the Treasurer/Tax Collector and the Assistant Treasurer/Tax Collector for compliance with the investment policy. The Union Bank custodial statement has been reviewed by both the Treasurer/Tax Collector and the Assistant Treasurer/Tax Collector for accuracy and completeness. The custodial statement is the source of market valuation for securities held by our custodial agent. All other securities are valued at cost.

The Treasury Monthly Investment Report for November 2019 has been forwarded to the Treasury Oversight Committee members.

Nathan Amarante, Chief Deputy Treasurer

Date

Dolores Sarenana, Assistant Treasurer/Tax Collector

Date

12/31/2019

The County of Stanislaus Board of Supervisors has reviewed and accepted the November 2019 Treasurer's Monthly Investment Report.

Chairwoman, Board of Supervisors

Donna Riley, Treasure Tax Collector

Date



STANISLAUS COUNTY SHORT-TERM INVESTMENT POOL SUMMARY NOVEMBER 30, 2019

CASHFLOW:	NOVEMBER 2019	YTD FY 2019/2020	NOVEMBER 2018	Υ	YTD FY 2018/2019
BEG. CASH BALANCE	\$ 1,383,786,910.91	\$ 1,547,839,684.60	\$ 1,234,651,870.62	\$	1,402,455,043.23
RECEIPTS	247,957,224.61	1,132,568,178.55	372,250,277.88		1,170,817,383.45
DISBURSEMENTS	(241,307,704.58)	(1,289,971,432.21)	(220,583,329.42)		(1,186,953,607.60)
ENDING CASH BALANCE	\$ 1,390,436,430.94	\$ 1,390,436,430.94	\$ 1,386,318,819.08	\$	1,386,318,819.08

INTEREST INCOME:	1	NOVEMBER 2019	YTD FY 2019/2020	NOVEMBER 2018		YTD FY 2018/2019
INTEREST RECEIVED	\$	2,453,074.23	\$ 14,943,525.25	\$ 1,673,838.38	\$	9,679,552.30
TREASURY EXPENSE		(62,309.00)	(311,545.00)	(67,779.99)	l	(337,809.03)
AUDITOR EXPENSE		(12,969.00)	(64,845.00)	(12,591.25)	L	(62,956.29)
NET DISTRIBUTION	\$	2,377,796.23	\$ 14,567,135.25	\$ 1,593,467.14	\$	9,278,786.98

1,390,436,430.94 \$

	DOLLAR	MARKET	MAX INVEST.	INVESTMENTS	MAX DAYS	AVG DAYS	YTM
BALANCE - 11/30/19	COST	VALUE	AS % OF TOTAL	AS % OF TOTAL	TO MATURE	TO MATURE	360 EQUIV.
NEGOTIABLE CERT. OF DEPOSIT	\$ 125,000,000.00	\$ 125,143,150.00	30.00%	8.92%	1,825	114	2.29%
COMMERCIAL PAPER	39,579,333.33	39,600,200.00	40.00%	2.83%	270	196	1.89%
MANAGED POOL - LAIF	65,000,000.00	65,106,783.11		4.64%		1	2.04%
AGENCIES	324,583,785.71	325,626,235.00		23.17%	1,825	674	2.12%
TREASURIES	427,700,080.51	432,164,500.00		30.55%	1,825	463	2.45%
MEDIUM TERM NOTES	358,902,130.36	362,916,927.33	30.00%	25.62%	1,825	683	2.66%
MONEY MARKET	59,873,359.34	59,873,359.34		4.27%		1	1.47%
TOTAL INVESTMENTS	\$ 1,400,638,689.25	\$ 1,410,431,154.78		100.00%		488	2.34%
BOOK CASH BALANCE*	(10 202 258 31)	(10 202 258 31)					

1,400,228,896.47

BOOK & BANK BALANCE RECONCILIATION:

TOTAL

ORACLE FMS/TREASURY ENDING BOOK CASH BALANCE	\$ (10,351,926.66)
TREASURY DEPOSITS IN TRANSIT	139,324.54
BANK RETURNED CHECKS	10,343.81
BOOK CASH BALANCE*	\$ (10,202,258.31)
<u>UNRECORDED BANK ITEMS</u>	
TREASURY CREDIT CARD REVENUE	(1,070,161.49)
TREASURY DEPOSITS IN TRANSIT (CASH/COIN SHIPMENTS)	(537,600.00)
TREASURY CASH ON HAND	(139,324.54)
<u>UNRECORDED BOOK ITEMS</u>	
BANK CREDITS/REVENUE (11/29/19, HOLIDAY)	15,335,210.38
BANK DEBITS/WITHDRAWALS (11/29/19, HOLIDAY)	(2,023,414.23)
BANK RETURNED CHECKS	(10,343.81)
BANK BALANCE	\$ 1,352,108.00

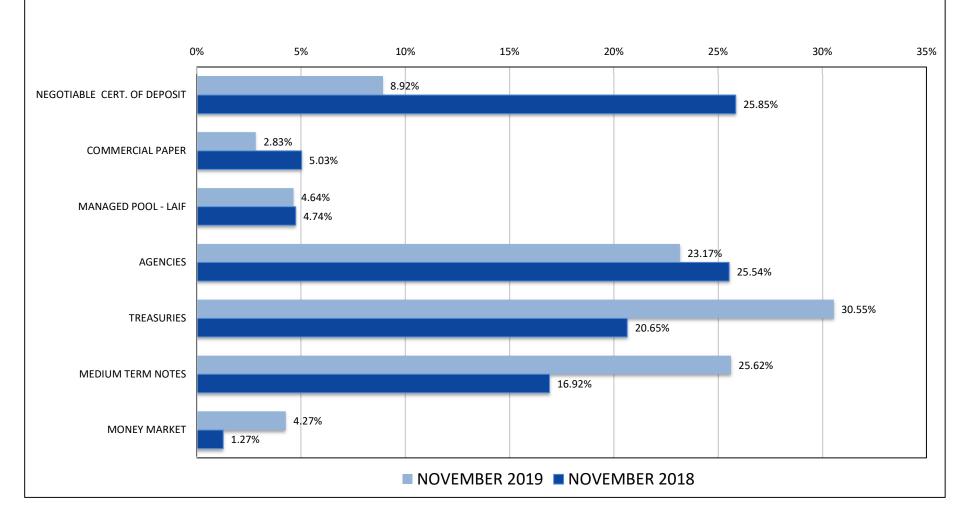
ORACLE FMS TOTAL INVESTMENTS RECONCILIATION:

OKACLE INIS TOTAL INVESTIGENTS RECONCILIATION.	
POOLED CASH - ALL FUNDS	\$ 1,369,805,710.52
OUTSTANDING CHECKS	24,280,593.05
UNDISTRIBUTED INTEREST	5,489,557.13
ORACLE DEPOSITS IN TRANSIT	(9,289,098.11)
TREASURY DEPOSITS IN TRANSIT	139,324.54
BANK RETURNED CHECKS	 10,343.81
TOTAL	\$ 1,390,436,430.94

^{*} TREASURY IS REPORTING A NEGATIVE ENDING CASH BALANCE FOR THE MONTH OF NOVEMBER. THIS IS DUE TO TIMING DIFFERENCES RELATED TO THE THANKSGIVING HOLIDAY. DEPOSITS WERE RECEIVED ON FRIDAY, 11/29/19, (COUNTY HOLIDAY/BANK WORK DAY) BUT NOT RECORDED UNTIL MONDAY, 12/2/19, WHEN STAFF WERE BACK IN THE OFFICE. THE TRUE BANK BALANCE ON 11/30/19 WAS \$1,352,108.00.

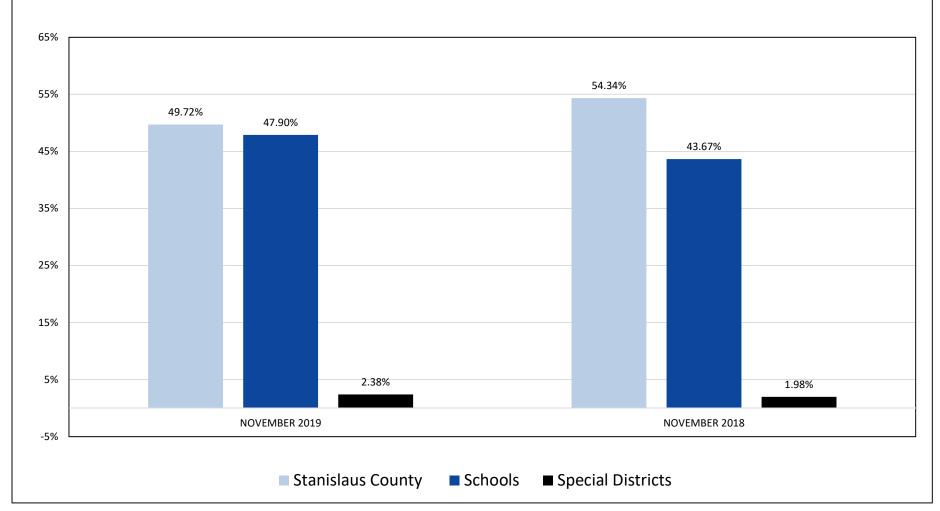


STANISLAUS COUNTY TREASURY POOL YEARLY COMPARISON OF ASSET DISTRIBUTION NOVEMBER 30, 2019 VS. NOVEMBER 30, 2018



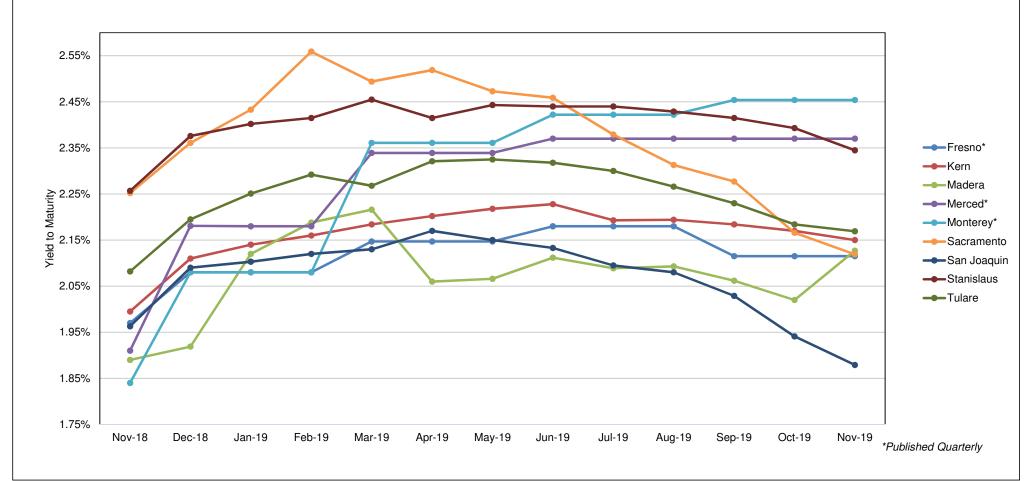


STANISLAUS COUNTY TREASURY POOL YEARLY COMPARISON OF PARTICIPANTS NOVEMBER 30, 2019 VS. NOVEMBER 30, 2018



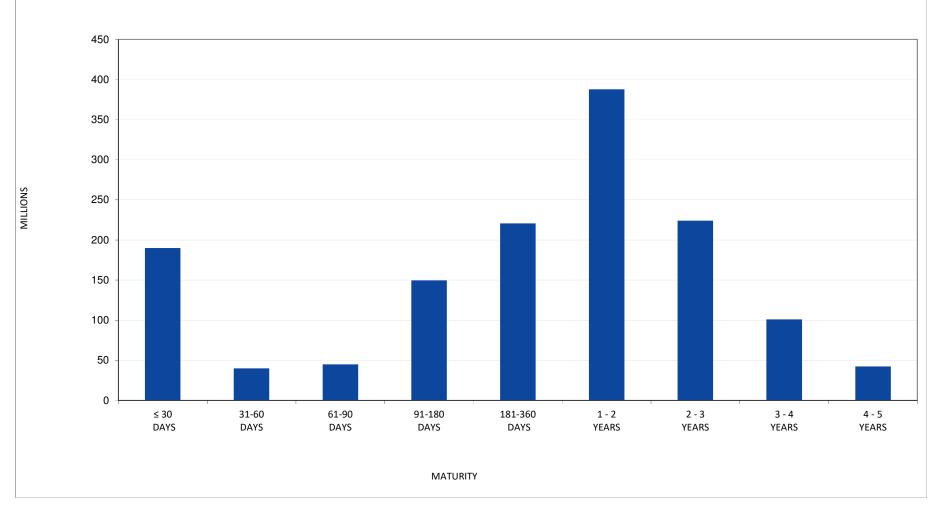


STANISLAUS COUNTY TREASURY POOLED INVESTMENTS COMPARISON OF YIELD TO MATURITY FOR EIGHT COMPARABLE COUNTIES NOVEMBER 2018 - NOVEMBER 2019





STANISLAUS COUNTY TREASURY POOL MATURITY DISTRIBUTION NOVEMBER 30, 2019





STANISLAUS COUNTY TREASURY POOL INTEREST ON INVESTMENTS NOVEMBER 2019

	90110/11	90115	90125	90130/31	90132/33	90140	90165			
	CERTIFICATE OF		MANAGED	AGENCIES	TREASURIES	MED. TERM	MONEY	SYMPRO		
DATE	DEPOSIT	PAPER	FUNDS	COUP./DISC.	COUP./DISC.	NOTES	MARKET	TOTAL	ORACLE	VARIANCE
1	\$ -	\$ -	\$ -	\$ -	\$ -	\$ -	\$ -	\$ -	\$ -	\$ -
2	-	-	-	-	-	-	-	-	-	-
3	-	-	-	-	-	-	-	-	-	-
4	-	-	-	-	-	185,000.00	34,775.93	219,775.93	219,775.93	-
5	-	-	-	-	-	-	-	-	-	-
6	-	-	-	-	-	-	-	-	-	-
7	-	-	-	-	-	-	-	-	-	-
8	-	-	-	-	-	-	-	-	-	-
9	-	-	-	-	-	-	-	-	-	-
10	-	-	-	-	-	-	-	-	-	-
11	-	-	-	-	-	-	-	-	-	-
12	-	-	-	-	-	221,178.42	-	221,178.42	221,178.42	-
13	-	-	-	-	-	75,000.00	-	75,000.00	75,000.00	-
14	-	-	-	-	-	-	-	-	-	-
15	806,361.10	-	-	-	104,123.47	-	-	910,484.57	910,484.57	-
16	-	-	-	-	-	-	-	-	-	-
17	-	-	-	-	-	-	-	-	-	-
18	-	-	-	-	-	-	-	-	-	-
19	-	-	-	-	-	123,912.75	-	123,912.75	123,912.75	-
20	-	-	-	-	-	-	-	-	-	-
21	-	-	-	-	-	-	-	-	-	-
22	-	-	-	-	-	106,250.00	-	106,250.00	106,250.00	-
23	-	-	-	-	-	-	-	-	-	-
24	-	-	-	-	-	-	-	-	-	-
25	-	182,877.78	-	-	-	-	-	182,877.78	182,877.78	-
26	-	-	-	275,000.00	-	-	-	275,000.00	275,000.00	-
27	-	-	-	237,500.00	-	-	-	237,500.00	237,500.00	-
28	-	-	-	-	-	-	-	-	-	-
29	-	-	-	(35,878.18)	183,844.64	(46,871.68)	-	101,094.78	101,094.78	-
30	-	-	-	-	-	-	-	-	-	-
TOTAL	\$ 806,361.10	\$ 182,877.78	\$ -	\$ 476,621.82	\$ 287,968.11	\$ 664,469.49	\$ 34,775.93	\$ 2,453,074.23	\$ 2,453,074.23	\$ -



Stanislaus County Pool 2019/20 Portfolio Management Portfolio Summary November 30, 2019

Investments	Par Value	Market Value	Book Value	% of Portfolio	Term	Days to Maturity	YTM 360 Equiv.	
Negotiable CDs	125,000,000.00	125,143,150.00	125,000,000.00	8.92	361	114	2.289	_
Commercial Paper DiscAmortizing	40,000,000.00	39,600,200.00	39,594,783.33	2.83	204	196	1.886	
Managed Pool Account	65,000,000.00	65,106,783.11	65,000,000.00	4.64	1	1	2.042	
Federal Agency Coupon Securities	321,255,000.00	325,626,235.00	324,583,785.71	23.17	1,032	674	2.122	
Treasury Coupon Securities	430,000,000.00	432,164,500.00	427,700,080.51	30.54	853	463	2.448	
Medium Term Notes	356,456,000.00	362,916,927.33	358,902,130.36	25.62	970	683	2.662	
Money Market Accounts	59,873,359.34	59,873,359.34	59,873,359.34	4.27	1	1	1.470	
Investments	1,397,584,359.34	1,410,431,154.78	1,400,654,139.25	100.00%	786	488	2.336	

Total Earnings	November 30 Month Ending	Fiscal Year To Date
Current Year	2,706,779.16	14,041,410.45
Average Daily Balance	1,354,613,071.28	1,372,112,266.73
Effective Rate of Return	2.43%	2.44%

Stanislaus County Pool 2019/20 Portfolio Management Portfolio Details - Investments November 30, 2019

CUSIP	Investment #	# Issuer	Average Balance	Purchase Date	Par Value	Market Value	Book Value	Stated Rate	YTM 360		Days to Maturity	
Negotiable CDs												
22549LBD6	3485	Credit Suisse New Yo	rk	12/15/2017	25,000,000.00	25,008,750.00	25,000,000.00	2.370	2.370	2.403	15 1	12/16/2019
60710ADX7	3639	Mizuho Bank LTD/NY		08/30/2019	20,000,000.00	20,003,800.00	20,000,000.00	2.000	2.000	2.028	45 (01/15/2020
85325T7E9	3643	Standard Chartered B	k NY	10/22/2019	15,000,000.00	15,001,500.00	15,000,000.00	1.970	1.970	1.997	85 (02/24/2020
63873NQ20	3591	Natixis Banque Popula	ar NY	03/26/2019	15,000,000.00	15,039,450.00	15,000,000.00	2.730	2.730	2.768	114 (03/24/2020
63873NQ61	3601	Natixis Banque Popula	ar NY	04/02/2019	20,000,000.00	20,054,400.00	20,000,000.00	2.700	2.700	2.738	123 (04/02/2020
53947CC71	3640	Lloyds TSB Bank PLC	NY	09/26/2019	15,000,000.00	15,015,300.00	15,000,000.00	2.080	2.080	2.109	208 (06/26/2020
53947CC89	3641	Lloyds TSB Bank PLC	NY	09/27/2019	15,000,000.00	15,019,950.00	15,000,000.00	2.080	2.080	2.109	292 (09/18/2020
	Su	 ibtotal and Average	136,666,666.67	_	125,000,000.00	125,143,150.00	125,000,000.00	·	2.289	2.321	114	
Commercial Pape	er DiscAmort	tizing										
62479LE84	3651	MUFG Bank LTD/NY		11/22/2019	20,000,000.00	19,838,400.00	19,836,583.33	1.850	1.866	1.892	159 (05/08/2020
62479LGN9	3652	MUFG Bank LTD/NY		11/25/2019	20.000.000.00	19.761.800.00	19,758,200.00	1.860	1.906	1.933		07/22/2020
	Su	 ibtotal and Average	25,889,722.78	<u>-</u>	40,000,000.00	39,600,200.00	39,594,783.33	-	1.886	1.912	196	
Managed Pool Ac	ccount											
SYS61	61	Local Agency Investm	ent Fund		65,000,000.00	65,106,783.11	65,000,000.00	2.070	2.042	2.070	1	
	Su	ibtotal and Average	48,666,666.67	_	65,000,000.00	65,106,783.11	65,000,000.00	-	2.042	2.070	1	
Federal Agency C	Coupon Securi	ties										
3133EJSU4	3519	Federal Farm Credit B	Bank	06/26/2018	20,000,000.00	20,013,200.00	20,000,000.00	2.530	2.495	2.530	25 1	12/26/2019
3133EG3J2	3441	Federal Farm Credit B	Bank	04/06/2017	20,000,000.00	19,996,800.00	20,001,279.07	1.550	1.469	1.489	40 (01/10/2020
3133EHCS0	3437	Federal Farm Credit B	Bank	03/16/2017	20,000,000.00	20,006,800.00	20,000,000.00	1.700	1.677	1.700	106 (03/16/2020
3133EJW88	3547	Federal Farm Credit B	Bank	11/26/2018	20,000,000.00	20,105,400.00	19,993,388.89	2.750	2.781	2.820	177 (05/26/2020
313383HU8	3548	Federal Home Loan B	ank	11/26/2018	20,000,000.00	20,014,600.00	19,887,804.68	1.750	2.799	2.838	194 (06/12/2020
313370US5	3549	Federal Home Loan B	ank	11/26/2018	20,000,000.00	20,186,200.00	20,000,000.00	2.875	2.834	2.874	285 (09/11/2020
3130ACE26	3585	Federal Home Loan B	ank	02/15/2019	9,805,000.00	9,780,193.35	9,713,741.35	1.375	2.498	2.533	302 (09/28/2020
3130AEWA4	3583	Federal Home Loan B	ank	02/15/2019	10,000,000.00	10,078,100.00	10,007,525.60	2.625	2.497	2.531	305 1	10/01/2020
3133EHW58	3481	Federal Farm Credit B	Bank	11/27/2017	25,000,000.00	25,053,500.00	24,989,699.07	1.900	1.916	1.943	362 1	11/27/2020
3133EJ2R9	3559	Federal Farm Credit B	Bank	12/14/2018	20,000,000.00	20,235,000.00	19,990,985.83	2.750	2.757	2.795	379 1	12/14/2020
3130A0EN6	3608	Federal Home Loan B	ank	04/10/2019	9,355,000.00	9,575,029.60	9,455,165.74	2.875	2.294	2.326	740 1	12/10/2021
3130A0EN6	3620	Federal Home Loan B	ank	05/28/2019	5,260,000.00	5,383,715.20	5,338,414.66	2.875	2.086	2.115	740 1	12/10/2021
313378WG2	3607	Federal Home Loan B	ank	04/10/2019	15,000,000.00	15,279,000.00	15,052,078.97	2.500	2.360	2.393	831 (03/11/2022
3130AH6Q1	3642	Federal Home Loan B	ank	09/30/2019	10,000,000.00	9,980,400.00	9,988,637.70	1.560	1.590	1.612	948 (07/06/2022
313380GJ0	3627	Federal Home Loan B	ank	05/29/2019	10,000,000.00	10,088,100.00	9,965,239.15	2.000	2.101	2.130	1,013 (09/09/2022
3133EGWJ0	3621	Federal Farm Credit B	Bank	05/29/2019	5,695,000.00	5,654,622.45	5,580,547.49	1.400	2.111	2.140	1,033 (09/29/2022
313383QR5	3649	Federal Home Loan B	ank	10/31/2019	5,340,000.00	5,628,146.40	5,700,532.11	3.250	1.621	1.644	1 286 (06/09/2023

Portfolio POOL AC

PM (PRF_PM2) 7.3.0

Stanislaus County Pool 2019/20 Portfolio Management Portfolio Details - Investments November 30, 2019

31422BNM8 3647 Farmer Mac 10/30/2019 5,800,000.00 5,796,578.00 5,786,663.42 1 3133EK4X1 3648 Federal Farm Credit Bank 11/01/2019 5,000,000.00 4,996,000.00 4,984,152.19 1 3133EK4X1 3650 Federal Farm Credit Bank 11/01/2019 10,000,000.00 9,992,000.00 9,977,772.92 1 3130A1XJ2 3645 Federal Home Loan Bank 10/25/2019 20,000,000.00 21,046,000.00 21,297,054.80 2 3130A2UW4 3644 Federal Home Loan Bank 10/25/2019 20,000,000.00 21,071,600.00 21,160,034.18 2 Subtotal and Average 324,601,126.83 321,255,000.00 325,626,235.00 324,583,785.71 Treasury Coupon Securities 912828U73 3431 U.S. Treasury Securities 12/28/2016 20,000,000.00 19,997,400.00 19,998,584.80 1 912828W22 3442 U.S. Treasury Securities 12/06/2018 10,000,000.00 19,998,5200.00 19,997,694.25 1 912828X21 <td< th=""><th>0.075 4.650</th><th></th><th></th><th></th></td<>	0.075 4.650			
31422BNM8 3647 Farmer Mac 10/30/2019 5,800,000.00 5,796,578.00 5,786,663.42 1 3133EK4X1 3648 Federal Farm Credit Bank 11/01/2019 5,000,000.00 4,996,000.00 4,984,152.19 1 3133EK4X1 3650 Federal Farm Credit Bank 11/01/2019 10,000,000.00 9,992,000.00 9,977,772.92 1 3130A1XJ2 3645 Federal Home Loan Bank 10/25/2019 20,000,000.00 21,046,000.00 21,297,054.80 2 3130A2UW4 3644 Federal Home Loan Bank 10/25/2019 20,000,000.00 21,071,600.00 21,160,034.18 2 Subtotal and Average 324,601,126.83 321,255,000.00 325,626,235.00 324,583,785.71 Treasury Coupon Securities 912828U73 3431 U S Treasury Securities 12/28/2016 20,000,000.00 19,997,400.00 19,998,584.80 1 912828W22 3442 U S Treasury Securities 12/06/2018 10,000,000.00 19,985,200.00 19,997,694.25 1 912828X21 3554 U S Treasury Securities 12/06/2018 10,000,000.00 14,991	0.075 4.650			
3133EK4X1 3648 Federal Farm Credit Bank 11/01/2019 5,000,000.00 4,996,000.00 4,984,152.19 1 3133EK4X1 3650 Federal Farm Credit Bank 11/01/2019 10,000,000.00 9,992,000.00 9,977,772.92 1 3130A1XJ2 3645 Federal Home Loan Bank 10/25/2019 20,000,000.00 21,046,000.00 21,297,054.80 2 3130A2UW4 3644 Federal Home Loan Bank 10/25/2019 20,000,000.00 21,071,600.00 21,160,034.18 2 Subtotal and Average 324,601,126.83 321,255,000.00 325,626,235.00 324,583,785.71 Treasury Coupon Securities 912828U73 3431 U S Treasury Securities 12/28/2016 20,000,000.00 19,997,400.00 19,998,584.80 1 912828W22 3557 U S Treasury Securities 12/06/2018 10,000,000.00 19,985,200.00 19,997,694.25 1 9128283Y4 3556 U S Treasury Securities 12/06/2018 10,000,000.00 10,012,500.00 9,988,248.78 2 91	2.875 1.653	1.676	1,381	09/12/2023
3133EK4X1 3650 Federal Farm Credit Bank 11/01/2019 10,000,000.00 9,992,000.00 9,977,772.92 1 3130A1XJ2 3645 Federal Home Loan Bank 10/25/2019 20,000,000.00 21,046,000.00 21,297,054.80 2 3130A2UW4 3644 Federal Home Loan Bank 10/25/2019 20,000,000.00 21,071,600.00 21,160,034.18 2 Subtotal and Average 324,601,126.83 321,255,000.00 325,626,235.00 324,583,785.71 Treasury Coupon Securities 912828U73 3431 U S Treasury Securities 12/28/2016 20,000,000.00 19,997,400.00 19,998,584.80 1 912828H52 3557 U S Treasury Securities 12/06/2018 10,000,000.00 9,993,100.00 9,976,223.29 1 912828W22 3442 U S Treasury Securities 04/07/2017 20,000,000.00 19,985,200.00 19,997,694.25 1 9128283Y4 3556 U S Treasury Securities 12/06/2018 10,000,000.00 10,012,500.00 9,988,248.78 2 912828X21 3554 U S Treasury Securities 12/03/2018 15,000,000.00 14,991,750.00 14,929,623.19 1 9128282J8 3551 U S Treasury Securities 11/30/2018 15,000,000.00 14,984,700.00 14,881,239.53 1	1.630 1.668	1.691	1,429	10/30/2023
3130A1XJ2 3645 Federal Home Loan Bank 10/25/2019 20,000,000.00 21,046,000.00 21,297,054.80 22 3130A2UW4 3644 Federal Home Loan Bank 10/25/2019 20,000,000.00 21,071,600.00 21,160,034.18 22 20,000,000.00 325,626,235.00 324,583,785.71 Treasury Coupon Securities 12/28/2016 20,000,000.00 19,997,400.00 19,998,584.80 1912828H52 3557 U S Treasury Securities 12/06/2018 10,000,000.00 9,993,100.00 9,976,223.29 1912828W22 3442 U S Treasury Securities 04/07/2017 20,000,000.00 19,985,200.00 19,997,694.25 19128283Y4 3556 U S Treasury Securities 12/06/2018 10,000,000.00 10,012,500.00 9,988,248.78 2912828X21 3554 U S Treasury Securities 12/03/2018 15,000,000.00 14,991,750.00 14,929,623.19 19128282J8 3551 U S Treasury Securities 11/30/2018 15,000,000.00 14,984,700.00 14,881,239.53 1	1.600 1.661	1.684	1,431	11/01/2023
3130A2UW4 3644 Federal Home Loan Bank 10/25/2019 20,000,000.00 21,071,600.00 21,160,034.18 22	1.600 1.636	1.659	1,431	11/01/2023
Subtotal and Average 324,601,126.83 321,255,000.00 325,626,235.00 324,583,785.71 Treasury Coupon Securities 912828U73 3431 U S Treasury Securities 12/28/2016 20,000,000.00 19,997,400.00 19,998,584.80 1 912828H52 3557 U S Treasury Securities 12/06/2018 10,000,000.00 9,993,100.00 9,976,223.29 1 912828W22 3442 U S Treasury Securities 04/07/2017 20,000,000.00 19,985,200.00 19,997,694.25 1 9128283Y4 3556 U S Treasury Securities 12/06/2018 10,000,000.00 10,012,500.00 9,988,248.78 2 912828X21 3554 U S Treasury Securities 12/03/2018 15,000,000.00 14,991,750.00 14,929,623.19 1 9128282J8 3551 U S Treasury Securities 11/30/2018 15,000,000.00 14,984,700.00 14,881,239.53 1	2.875 1.603	1.625	1,657	06/14/2024
Treasury Coupon Securities 912828U73 3431 U S Treasury Securities 12/28/2016 20,000,000.00 19,997,400.00 19,998,584.80 1 912828H52 3557 U S Treasury Securities 12/06/2018 10,000,000.00 9,993,100.00 9,976,223.29 1 912828W22 3442 U S Treasury Securities 04/07/2017 20,000,000.00 19,985,200.00 19,997,694.25 1 9128283Y4 3556 U S Treasury Securities 12/06/2018 10,000,000.00 10,012,500.00 9,988,248.78 2 912828X21 3554 U S Treasury Securities 12/03/2018 15,000,000.00 14,991,750.00 14,929,623.19 1 9128282J8 3551 U S Treasury Securities 11/30/2018 15,000,000.00 14,984,700.00 14,881,239.53 1	2.875 1.657	1.680	1,748	09/13/2024
912828U73 3431 U S Treasury Securities 12/28/2016 20,000,000.00 19,997,400.00 19,998,584.80 1 912828H52 3557 U S Treasury Securities 12/06/2018 10,000,000.00 9,993,100.00 9,976,223.29 1 912828W22 3442 U S Treasury Securities 04/07/2017 20,000,000.00 19,985,200.00 19,997,694.25 1 9128283Y4 3556 U S Treasury Securities 12/06/2018 10,000,000.00 10,012,500.00 9,988,248.78 2 912828X21 3554 U S Treasury Securities 12/03/2018 15,000,000.00 14,991,750.00 14,929,623.19 1 9128282J8 3551 U S Treasury Securities 11/30/2018 15,000,000.00 14,984,700.00 14,881,239.53 1	2.122	2.151	674	
912828H52 3557 U S Treasury Securities 12/06/2018 10,000,000.00 9,993,100.00 9,976,223.29 1 912828W22 3442 U S Treasury Securities 04/07/2017 20,000,000.00 19,985,200.00 19,997,694.25 1 9128283Y4 3556 U S Treasury Securities 12/06/2018 10,000,000.00 10,012,500.00 9,988,248.78 2 912828X21 3554 U S Treasury Securities 12/03/2018 15,000,000.00 14,991,750.00 14,929,623.19 1 9128282J8 3551 U S Treasury Securities 11/30/2018 15,000,000.00 14,984,700.00 14,881,239.53 1				
912828W22 3442 U S Treasury Securities 04/07/2017 20,000,000.00 19,985,200.00 19,997,694.25 1 9128283Y4 3556 U S Treasury Securities 12/06/2018 10,000,000.00 10,012,500.00 9,988,248.78 2 912828X21 3554 U S Treasury Securities 12/03/2018 15,000,000.00 14,991,750.00 14,929,623.19 1 9128282J8 3551 U S Treasury Securities 11/30/2018 15,000,000.00 14,984,700.00 14,881,239.53 1	1.375 1.543	1.564	14	12/15/2019
9128283Y4 3556 U S Treasury Securities 12/06/2018 10,000,000.00 10,012,500.00 9,988,248.78 2 912828X21 3554 U S Treasury Securities 12/03/2018 15,000,000.00 14,991,750.00 14,929,623.19 1 9128282J8 3551 U S Treasury Securities 11/30/2018 15,000,000.00 14,984,700.00 14,881,239.53 1	1.250 2.689	2.726	61	01/31/2020
912828X21 3554 U S Treasury Securities 12/03/2018 15,000,000.00 14,991,750.00 14,929,623.19 1 9128282J8 3551 U S Treasury Securities 11/30/2018 15,000,000.00 14,984,700.00 14,881,239.53 1	1.375 1.414	1.434	76	02/15/2020
9128282J8 3551 U.S. Treasury Securities 11/30/2018 15,000,000.00 14,984,700.00 14,881,239.53 1	2.250 2.715	2.753	90	02/29/2020
	1.500 2.754	2.793	136	04/15/2020
912828Y46 3552 U.S. Treasury Securities 11/30/2018 15 000 000 00 15 093 750 00 14 981 794 92 2	1.500 2.772	2.810	227	07/15/2020
	2.625 2.774	2.812	243	07/31/2020
912828L32 3529 U.S. Treasury Securities 09/19/2018 20,000,000.00 19,954,600.00 19,794,055.04 1	1.375 2.758	2.796	274	08/31/2020
912828WC0 3527 U.S. Treasury Securities 09/19/2018 20,000,000.00 20,011,000.00 19,811,554.40 1	1.750 2.777	2.816	335	10/31/2020
912828A83 3582 U.S. Treasury Securities 02/15/2019 10,000,000.00 10,070,700.00 9,985,248.26 2	2.375 2.480	2.515	396	12/31/2020
9128283X6 3567 U.S. Treasury Securities 12/13/2018 15,000,000.00 15,097,200.00 14,912,849.66 2	2.250 2.711	2.749	442	02/15/2021
912828P87 3565 U.S. Treasury Securities 12/13/2018 15,000,000.00 14,893,950.00 14,706,788.03 1	1.125 2.732	2.770	455	02/28/2021
9128284B3 3569 U.S. Treasury Securities 12/21/2018 15,000,000.00 15,130,650.00 14,949,494.73 2	2.375 2.609	2.645	470	03/15/2021
912828C57 3570 U.S. Treasury Securities 12/21/2018 15,000,000.00 15,110,100.00 14,927,184.98 2	2.250 2.588	2.624	486	03/31/2021
912828R77 3573 U.S. Treasury Securities 12/26/2018 15,000,000.00 14,933,250.00 14,736,936.86 1	1.375 2.552	2.588	547	05/31/2021
9128284T4 3571 U.S. Treasury Securities 12/21/2018 15,000,000.00 15,212,700.00 14,996,653.69 2	2.625 2.604	2.640	562	06/15/2021
912828WR7 3574 U.S. Treasury Securities 12/26/2018 15,000,000.00 15,106,650.00 14,901,898.25 2	2.125 2.517	2.552	577	06/30/2021
912828Y20 3580 U.S. Treasury Securities 01/15/2019 15,000,000.00 15,225,600.00 15,023,953.12 2	2.625 2.488	2.523	592	07/15/2021
912828WY2 3575 U.S. Treasury Securities 12/27/2018 15,000,000.00 15,140,700.00 14,925,516.23 2	2.250 2.522	2.557	608	07/31/2021
9128282F6 3576 U.S. Treasury Securities 12/27/2018 15,000,000.00 14,859,900.00 14,637,186.04 1	1.125 2.543	2.578	639	08/31/2021
912828D72 3579 U.S. Treasury Securities 01/15/2019 15,000,000.00 15,087,300.00 14,867,008.31 2	2.000 2.503	2.537	639	08/31/2021
9128285A4 3587 U.S. Treasury Securities 02/28/2019 15,000,000.00 15,285,900.00 15,066,662.69 2	2.750 2.458	2.492	654	09/15/2021
912828F21 3588 U.S. Treasury Securities 02/28/2019 15,000,000.00 15,126,000.00 14,902,223.88 2	2.125 2.466	2.500	669	09/30/2021
912828F96 3604 U.S. Treasury Securities 04/05/2019 15,000,000.00 15,100,800.00 14,916,202.70 2	2.000 2.270	2.302	700	10/31/2021
912828G53 3605 U.S. Treasury Securities 04/05/2019 20,000,000.00 20,094,600.00 19,835,307.59 1	1.875 2.268	2.299	730	11/30/2021
9128285R7 3606 U.S. Treasury Securities 04/05/2019 15,000,000.00 15,301,200.00 15,097,543.49 2				
9128286C9 3612 U.S. Treasury Securities 04/29/2019 15,000,000.00 15,281,850.00 15,077,693.22 2	2.625 2.262	2.294	745	12/15/2021

Portfolio POOL AC

Run Date: 12/10/2019 - 15:55

Stanislaus County Pool 2019/20 Portfolio Management Portfolio Details - Investments November 30, 2019

CUSIP	Investment #	Issuer	Average Balance	Purchase Date	Par Value	Market Value	Book Value	Stated Rate	YTM 360		Days to Maturity	
Treasury Coup	on Securities											
912828W55	3613	U S Treasury Secur	ities	04/29/2019	15,000,000.00	15,081,450.00	14,874,710.58	1.875	2.236	2.267	820	02/28/2022
	Subto	otal and Average	436,943,662.18	_	430,000,000.00	432,164,500.00	427,700,080.51	•	2.448	2.482	463	
Medium Term N	Notes											
14912L6J5	3484	Caterpillar Financia	Service	12/15/2017	7,695,000.00	7,695,769.50	7,691,573.22	2.000	2.145	2.175	95	03/05/2020
14912L6J5	3581	Caterpillar Financia	Service	02/15/2019	2,411,000.00	2,411,241.10	2,406,860.95	2.000	2.634	2.671	95	03/05/2020
06051GFN4	3491	Bank of America Co	orp	12/29/2017	10,000,000.00	10,012,000.00	10,001,480.77	2.250	2.180	2.210	142	04/21/2020
63254AAV0	3537	National Australia B	ank/NY	09/28/2018	10,000,000.00	10,007,200.00	9,954,371.21	2.125	3.074	3.117	173	05/22/2020
24422ETS8	3534	John Deere		09/26/2018	9,000,000.00	9,002,700.00	8,953,705.78	1.950	2.861	2.900	204	06/22/2020
40428HPV8	3545	HSBC		11/20/2018	8,000,000.00	8,039,440.00	7,973,111.44	2.750	3.213	3.258	250	08/07/2020
857477AS2	3555	State Street Corp		12/06/2018	5,000,000.00	5,023,350.00	4,974,111.03	2.550	3.255	3.300	261	08/18/2020
4042Q1AE7	3610	HSBC		04/12/2019	10,804,000.00	11,020,620.20	10,963,398.53	4.875	2.762	2.800	267	08/24/2020
931142CZ4	3553	Walmart Inc		12/04/2018	3,053,000.00	3,091,864.69	3,059,463.75	3.250	2.964	3.005	329	10/25/2020
14912L6N6	3546	Caterpillar Financia	Service	11/26/2018	6,000,000.00	6,032,520.00	5,959,975.84	2.500	3.186	3.230	348	11/13/2020
24422ETZ2	3542	John Deere		11/20/2018	11,695,000.00	11,751,019.05	11,594,161.69	2.350	3.121	3.164	404	01/08/2021
21688AAF9	3538	Rabobank USA		09/28/2018	20,000,000.00	20,121,200.00	19,814,313.36	2.500	3.311	3.357	415	01/19/2021
24422ESL4	3572	John Deere		12/26/2018	5,000,000.00	5,056,950.00	4,981,201.65	2.800	3.068	3.110	459	03/04/2021
89236TEU5	3560	Toyota Motor Credit	Corp	12/11/2018	15,000,000.00	15,231,600.00	14,935,753.68	2.950	3.232	3.277	499	04/13/2021
89236TEU5	3595	Toyota Motor Credit	Corp	03/27/2019	10,000,000.00	10,154,400.00	10,069,655.43	2.950	2.391	2.424	499	04/13/2021
21688AAN2	3564	Cooperatieve Rabo	bank UA	12/12/2018	10,000,000.00	10,158,600.00	9,953,757.61	3.125	3.423	3.470	512	04/26/2021
69371RP26	3602	PACCAR Financial	Corp	04/05/2019	1,238,000.00	1,258,587.94	1,245,591.12	3.100	2.623	2.659	526	05/10/2021
857477AV5	3561	State Street Corp		12/11/2018	5,000,000.00	5,006,500.00	4,905,856.04	1.950	3.251	3.296	535	05/19/2021
857477AV5	3577	State Street Corp		12/28/2018	2,709,000.00	2,712,521.70	2,661,903.04	1.950	3.146	3.190	535	05/19/2021
857477AV5	3618	State Street Corp		05/03/2019	5,000,000.00	5,006,500.00	4,961,332.61	1.950	2.460	2.494	535	05/19/2021
24422ERE1	3562	John Deere		12/11/2018	5,000,000.00	5,151,700.00	5,045,493.98	3.900	3.261	3.306	589	07/12/2021
14912L6E6	3563	Caterpillar Financia	Service	12/11/2018	9,000,000.00	9,122,940.00	8,927,962.20	2.750	3.194	3.239	628	08/20/2021
24422ERH4	3594	John Deere		03/27/2019	15,000,000.00	15,339,750.00	15,175,438.24	3.150	2.467	2.501	684	10/15/2021
63254ABB3	3596	National Australia B	ank/NY	03/29/2019	10,000,000.00	10,310,800.00	10,183,144.71	3.700	2.671	2.708	704	11/04/2021
24422EUQ0	3597	John Deere		03/29/2019	15,000,000.00	15,395,850.00	15,228,951.10	3.200	2.412	2.446	771	01/10/2022
084670BF4	3598	Berkshire Hathaway	Finance Cor	04/01/2019	10,000,000.00	10,356,500.00	10,233,241.32	3.400	2.246	2.278	792	01/31/2022
084670BF4	3603	Berkshire Hathaway	Finance Cor	04/05/2019	5,000,000.00	5,178,250.00	5,105,721.43	3.400	2.348	2.381	792	01/31/2022
89236TFX8	3609	Toyota Motor Credit	Corp	04/12/2019	12,200,000.00	12,429,238.00	12,193,943.72	2.650	2.635	2.672	863	04/12/2022
89236TFX8	3619	Toyota Motor Credit	Corp	05/06/2019	6,000,000.00	6,112,740.00	6,012,813.35	2.650	2.520	2.555	863	04/12/2022
69371RP83	3626	PACCAR Financial	Corp	05/29/2019	9,845,000.00	10,017,189.05	9,899,157.34	2.650	2.382	2.415	891	05/10/2022
14912L5F4	3614	Caterpillar Financia		04/29/2019	5,506,000.00	5,634,565.10	5,543,299.19	2.850	2.531	2.566	913	06/01/2022
49327M2S2	3616	Key Bank NA		04/30/2019	4,100,000.00	4,137,925.00	4,074,715.57	2.400	2.620	2.656	921	06/09/2022

Portfolio POOL AC

Run Date: 12/10/2019 - 15:55

PM (PRF_PM2) 7.3.0

Stanislaus County Pool 2019/20 Portfolio Management Portfolio Details - Investments November 30, 2019

CUSIP	Investmen	t# Issuer	Average Balance	Purchase Date	Par Value	Market Value	Book Value	Stated Rate	YTM 360		Days to Maturity	
Medium Term I	Notes											
88579YAF8	3617	3M Company		05/02/2019	10,000,000.00	10,043,000.00	9,871,283.07	2.000	2.489	2.524	938	06/26/2022
665859AN4	3629	Northern Trust Corp)	05/31/2019	10,000,000.00	10,108,900.00	10,009,096.23	2.375	2.307	2.339	975	08/02/2022
05253JAU5	3638	AUST & NZ BANKII	NG GRP NY	08/21/2019	15,000,000.00	15,242,100.00	15,288,209.07	2.625	1.920	1.947	1,074	11/09/2022
46625HJH4	3637	JP Morgan Chase E	Bank	08/21/2019	15,000,000.00	15,508,950.00	15,545,518.05	3.200	2.046	2.074	1,151	01/25/2023
49327M2U7	3636	Key Bank NA		06/28/2019	22,200,000.00	23,075,346.00	22,951,981.65	3.375	2.256	2.287	1,192	03/07/2023
06406RAG2	3628	Bank of New York N	Mellon Corp	05/30/2019	20,000,000.00	20,956,600.00	20,550,581.39	3.500	2.608	2.644	1,244	04/28/2023
	;	Subtotal and Average	358,970,739.99		356,456,000.00	362,916,927.33	358,902,130.36		2.662	2.699	683	
Money Market	Accounts											
SYS3505	3505	Dreyfus Treasury/A	gency Fund		59,873,359.34	59,873,359.34	59,873,359.34	1.490	1.470	1.490	1	
	:	Subtotal and Average	22,874,486.18		59,873,359.34	59,873,359.34	59,873,359.34		1.470	1.490	1	
		Total and Average	1,354,613,071.28		1,397,584,359.34	1,410,431,154.78	1,400,654,139.25		2.336	2.369	488	

Portfolio POOL AC PM (PRF_PM2) 7.3.0

Run Date: 12/10/2019 - 15:55

Stanislaus County Pool 2019/20 Portfolio Management Activity By Type November 1, 2019 through November 30, 2019

CUSIP	Investment #	Issuer	Stated Rate	Transaction Date	Purchases or Deposits	Redemptions or Withdrawals	Balance	
Negotiable CDs	;							
53947CAR9	3544	Lloyds Bank Corp	3.190	11/15/2019	0.00	25,000,000.00		
		Subtotal			0.00	25,000,000.00	125,000,000.00	
Commercial Pa	per DiscAmortizi	ng						
62479MYR8	3635	MUFG Union Bank NA	2.180	11/25/2019	0.00	20,000,000.00		
62479LE84	3651	MUFG Bank LTD/NY	1.850	11/22/2019	19,827,333.33	0.00		
62479LGN9	3652	MUFG Bank LTD/NY	1.860	11/25/2019	19,752,000.00	0.00		
		Subtotal			39,579,333.33	20,000,000.00	39,594,783.33	
Managed Pool	Account (Monthly	Summary)						
SYS61	61	Local Agency Investment Fund	2.070		45,000,000.00	45,000,000.00		
		Subtotal			45,000,000.00	45,000,000.00	65,000,000.00	
Federal Agency	Coupon Securities	s						
3133EK4X1	3648	Federal Farm Credit Bank	1.600	11/01/2019	4,983,815.00	0.00		
3133EK4X1	3650	Federal Farm Credit Bank	1.600	11/01/2019	9,977,300.00	0.00		
		Subtotal			14,961,115.00	0.00	324,583,785.71	
Treasury Coup	on Securities							
912828U32	3430	U S Treasury Securities	1.000	11/15/2019	0.00	20,000,000.00		
		Subtotal			0.00	20,000,000.00	427,700,080.51	
Medium Term N	lotes							
		Subtotal					358,902,130.36	
Money Market	Accounts (Monthly	Summary)						
SYS3505	3505	Dreyfus Treasury/Agency Fund	1.490		149,193,591.60	104,379,374.33		
		Subtotal			149,193,591.60	104,379,374.33	59,873,359.34	
		Total			248,734,039.93	214,379,374.33	1,400,654,139.25	

Stanislaus County Pool 2019/20 Portfolio Management Activity Summary November 2018 through November 2019

				Yield t	o Maturity	Managed	Number	Number		Average Days to Maturity	
Month End	Year	Number of Securities	Total Invested	360 Equivalent	365 Equivalent	Pool Rate	of Investments Purchased	of Investments Redeemed	Average Term		
November	2018	80	1,373,602,971.28	2.257	2.288	2.260	11	3	627	270	
December	2018	100	1,479,729,520.48	2.376	2.409	2.320	23	6	678	358	
January	2019	96	1,409,073,455.20	2.402	2.435	2.390	2	6	687	365	
February	2019	97	1,393,281,279.33	2.355	2.387	2.430	7	11	668	357	
March	2019	92	1,426,513,455.42	2.394	2.427	2.440	6	3	661	361	
April	2019	106	1,544,486,654.00	2.415	2.448	2.450	17	5	679	411	
May	2019	111	1,560,572,231.49	2.443	2.477	2.450	11	4	723	467	
June	2019	109	1,533,381,692.08	2.440	2.474	2.390	2	4	737	470	
July	2019	105	1,399,031,132.21	2.440	2.473	2.370	0	4	784	483	
August	2019	104	1,352,060,569.69	2.429	2.462	2.320	3	6	779	471	
September	2019	101	1,367,346,225.31	2.415	2.448	2.250	3	3	759	452	
October	2019	104	1,366,275,070.56	2.393	2.426	2.140	6	5	809	507	
November	2019	103	1,400,654,139.25	2.336	2.369	2.070	4	3	786	488	
	Averag	e 101	1,431,231,415.10	2.392%	2.425%	2.329	7	5	721	420	

Stanislaus County Pool 2019/20 Portfolio Management Distribution of Investments By Type November 2018 through November 2019

Security Type	November 2018		January 2019	February 2019	March 2019	April 2019	May 2019	June 2019	July 2019	August Se 2019	eptember 2019	October 2019	November 2019	Average by Period
Certificates of Deposit - Bank														
Negotiable CDs	25.8	17.6	14.9	15.1	15.8	12.6	12.5	10.4	7.9	9.6	9.9	11.0	8.9	13.2%
Commercial Paper DiscAmortizing	5.1	4.0	4.2	4.3	5.2	7.4	6.1	6.5	6.1	4.4	2.9	1.5	2.8	4.7%
Bankers Acceptances -Amortizing														
Managed Pool Account	4.7	2.4	2.5	4.3	4.6	3.6	4.2	4.2	1.4	3.0	4.8	4.8	4.6	3.8%
Federal Agency Coupon Securities	25.5	25.1	24.9	25.4	22.7	21.3	20.4	20.8	22.8	18.5	17.6	22.7	23.2	22.4%
Federal Agency DiscAmortizing														
Treasury Coupon Securities	20.6	29.2	32.0	33.9	33.1	34.1	33.8	33.1	34.8	34.6	34.2	32.8	30.5	32.0%
Treasury Discounts -Amortizing														
Rolling Repurchase Agreements														
Repurchase Agreements - Term														
Medium Term Notes	16.9	19.7	20.0	15.1	18.0	18.7	21.4	23.3	25.5	28.7	28.3	26.3	25.6	22.1%
California Registered Warrants														
Money Market Accounts	1.3	2.1	1.5	2.0	0.7	2.3	1.7	1.7	1.6	1.3	2.4	1.1	4.3	1.8%
Municipal Anticipation Note														
Municipal Bonds														
Calif Local Agency Indebtedness														