THE BOARD OF SUPERVISORS OF THE COUNTY OF STANISLAUS BOARD ACTION SUMMARY

DEPT: Treasurer / Tax Collector

BOARD AGENDA:5.B.4 AGENDA DATE: December 10, 2019

SUBJECT:

Acceptance of the Stanislaus County Treasury Pool October 2019 Monthly Investment Report

BOARD ACTION AS FOLLOWS:

RESOLUTION NO. 2019-0720

	Seconded by SupervisorChiesa
, Chiesa, Berryhill, DeMartin	i, and Chairman Withrow
None	
visors: None	
None	
ecommended	
mended	
E	ving vote, Chiesa, Berryhill, DeMartin None None Rone

MOTION:

ATTEST: ELIZABETH A. KING, Clerk of the Board of Supervisors

THE BOARD OF SUPERVISORS OF THE COUNTY OF STANISLAUS AGENDA ITEM

DEPT: Treasurer / Tax Collector

BOARD AGENDA:5.B.4 AGENDA DATE: December 10, 2019

CONSENT: 📈

CEO CONCURRENCE: YES

4/5 Vote Required: No

SUBJECT:

Acceptance of the Stanislaus County Treasury Pool October 2019 Monthly Investment Report

STAFF RECOMMENDATION:

- 1. Accept the October 2019 Investment Report for the Stanislaus County Treasury Pool.
- 2. Authorize the Chairman of the Board of Supervisors to sign on behalf of the Board that the report has been reviewed and accepted.

DISCUSSION:

On April 16, 1996, the Board of Supervisors enacted Code Sections 2.30.010 through 2.30.040. This provided for a comprehensive policy of investment delegation and oversight, including:

- Delegation of day-to-day investment to the County Treasurer-Tax Collector;
- Qualifications for the Office of County Treasurer-Tax Collector; and
- Establishment of a Treasury Pool Oversight Committee.

On June 25, 2019, the Board of Supervisors reviewed and adopted revisions to the Investment Policy (Policy), effective July 1, 2019. Revisions to the Policy were prepared by the Stanislaus County Treasurer-Tax Collector and reviewed for conformity with California State law by the Treasury Oversight Committee members comprised of the County Auditor-Controller, the County Superintendent of Schools' designee, and a member of the public familiar with investments.

The Policy includes language that mandates the preparation of the monthly report and provides guidelines for its contents. Each monthly report contains a summary along with sufficient detail to show investment activity and compliance with legal and policy directives. The report is prepared by the Stanislaus County Treasurer-Tax Collector's Office, reviewed by the Treasurer-Tax Collector for conformity with the Stanislaus County Treasury Pool Investment Policy, and distributed to the Treasury Pool Oversight Committee.

The Stanislaus County Treasury Pool yield to maturity for October 2019 was 2.39%. The Average-Days-to-Maturity at the end of October was 507 days. With the current cash flow and investment schedule, the Treasury is projecting sufficient cash to meet historical cash needs for the next six months, through the end of April 2020. To provide

additional information regarding the composition of the Treasury Pool and the diversity of holdings, the Treasurer-Tax Collector's monthly investment report includes the composition of the pool, as provided by the Auditor-Controller, a comparison of the Treasury Pool investment holdings Year-on-Year, and a comparison of the Stanislaus County Treasury Pool to similar investment pools in the eight comparable counties. It should be noted that differences in size, cash flow, need, and composition of funds greatly impact the strategy used and that earnings rates will fluctuate over time.

Upon acceptance and signature of the Chairman, the report can be viewed on the Stanislaus County Treasurer-Tax Collector's Office website at http://www.stancounty.com/tr-tax/treasury.shtm.

POLICY ISSUE:

Section 27133(e) of the State of California Government Code requires that the Treasurer of any county having an Oversight Committee prepare an investment report for said Committee. Section 2.30.040 of the Stanislaus County Code establishes the Treasury Oversight Committee and the Stanislaus County Investment Policy further mandates preparation, review, and acceptance of the investment report.

FISCAL IMPACT:

As part of the administration of the Pool, costs associated with the report (estimated at approximately \$800 per month) are deducted from interest earnings before distribution is made to the participating agencies' funds.

BOARD OF SUPERVISORS' PRIORITY:

The recommended actions are consistent with the Board's priority of *Delivering Efficient Public Services and Community Infrastructure* by providing transparency and adherence to the law through the issuance of monthly investment reports.

STAFFING IMPACT:

There is no staffing impact associated with acceptance of the Treasury Pool's October 2019 Monthly Investment Report. Existing Department staff prepares the monthly report.

CONTACT PERSON:

Nathan Amarante, Chief Deputy Treasurer

Telephone: (209) 525-4466

ATTACHMENT(S):

1. October 2019 Monthly Investment Report

OFFICE OF TREASURER/TAX COLLECTOR

Donna Riley Treasurer/Tax Collector

PO Box 3052, Modesto, CA 95353-0859 Phone: 209.525.6524 Fax: 209.525-4333



Striving to be the Best

County of Stanislaus Treasury Pool Monthly Investment Report October 2019

The Stanislaus County Treasury Pool yield to maturity for October 2019 was 2.39%. The Average-Daysto-Maturity at the end of October was 507 days.

With our current cash flow and investment schedule, we will have sufficient cash to meet our historical cash needs for the next six months, through the end of April 2020.

The portfolio has been reviewed by both the Treasurer/Tax Collector and the Assistant Treasurer/Tax Collector for compliance with the investment policy. The Union Bank custodial statement has been reviewed by both the Treasurer/Tax Collector and the Assistant Treasurer/Tax Collector for accuracy and completeness. The custodial statement is the source of market valuation for securities held by our custodial agent. All other securities are valued, at cost.

Treasury Monthly Investment Report for October 2019 has been forwarded to the Treasury he versight Committee members.

Date an Amarante, Chief Deputy Treasurer Dolores Sarenana, Assistant Treasurer/Tax Collector Date

Donna Riley, Treasorer/Tax Collector

Date

The County of Stanislaus Board of Supervisors has reviewed and accepted the October 2019 Treasurer's Monthly Investment Report.

Chairman, Board of Supervisors

12/18/19

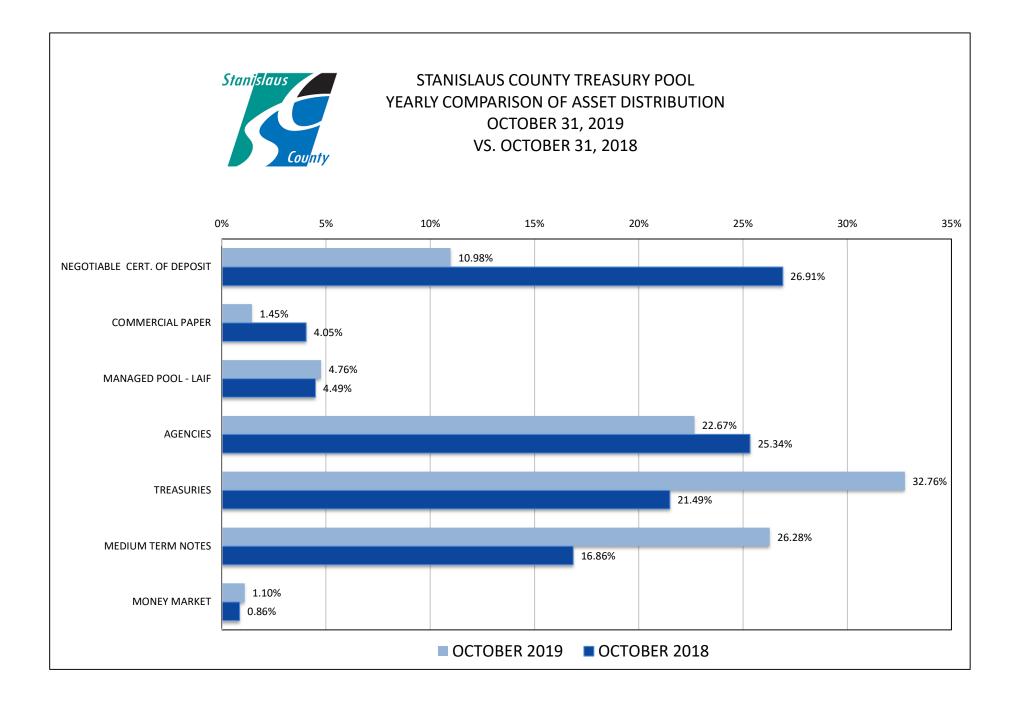


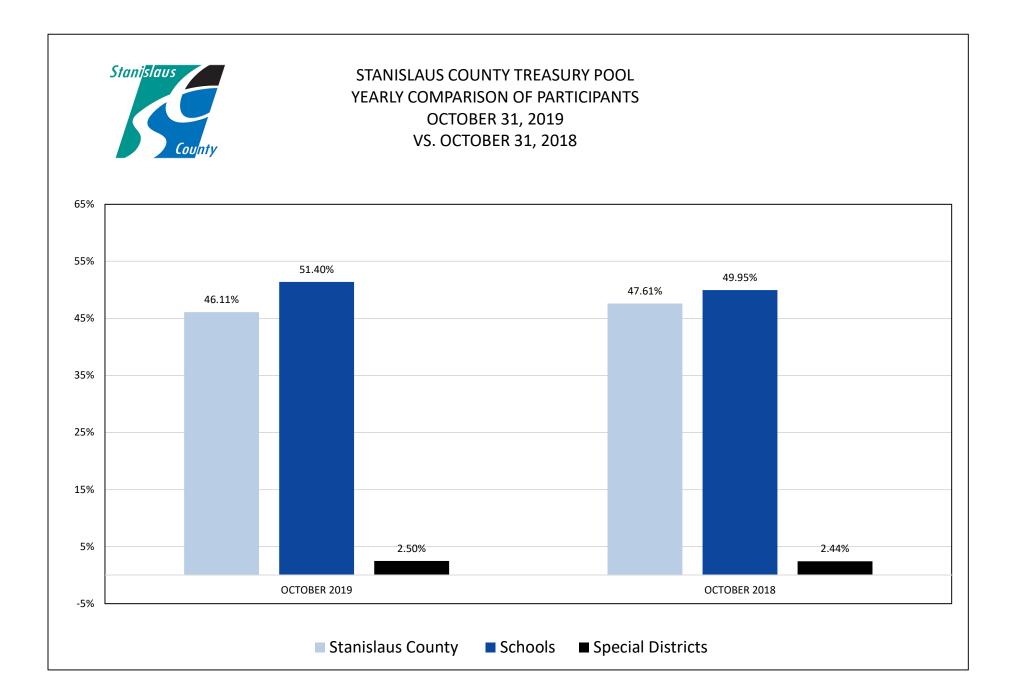
STANISLAUS COUNTY SHORT-TERM INVESTMENT POOL SUMMARY OCTOBER 31, 2019

CASHFLOW:	OCTOBER 2019	YTD FY 2019/2020	OCTOBER 2018	YTD FY 2018/2019
BEG. CASH BALANCE	1,379,362,493.95	1,547,839,684.60	1,258,680,095.09	1,402,455,043.23
RECEIPTS	260,255,199.72	884,610,953.94	226,273,201.66	798,567,105.57
DISBURSEMENTS	(255,830,782.76)	(1,048,663,727.63)	(250,301,426.13)	(966,370,278.18)
ENDING CASH BALANCE	1,383,786,910.91	1,383,786,910.91	1,234,651,870.62	1,234,651,870.62

INTEREST INCOME:	OCTOBER 2019	YTD FY 2019/2020	OCTOBER 2018	YTD FY 2018/2019
INTEREST RECEIVED	3,036,482.90	12,490,451.02	1,902,383.80	8,005,713.92
TREASURY EXPENSE	(62,309.00)	(249,236.00)	(67,780.00)	(270,029.04)
AUDITOR EXPENSE	(12,969.00)	(51,876.00)	(12,591.25)	(50,365.04)
NET DISTRIBUTION	2,961,204.90	12,189,339.02	1,822,012.55	7,685,319.84

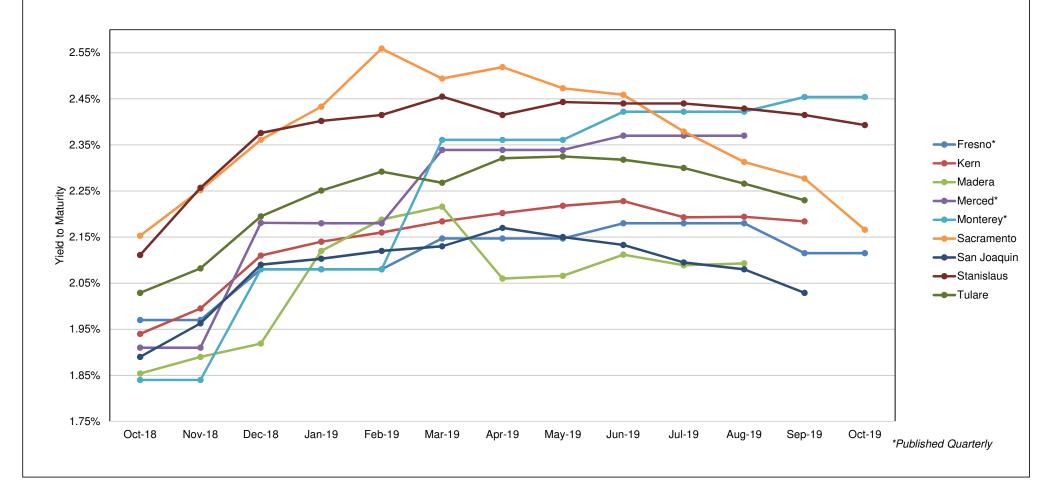
	DOLLAR	MARKET	MAX INVEST.	INVESTMENTS	MAX DAYS	AVG DAYS	YTM
BALANCE - 10/31/19	COST	VALUE	AS % OF TOTAL	AS % OF TOTAL	TO MATURE	TO MATURE	360 EQUIV.
NEGOTIABLE CERT. OF DEPOSIT	150,000,000.00	150,158,750.00	30.00%	10.98%	1,825	122	2.44%
COMMERCIAL PAPER	19,817,122.22	19,975,000.00	40.00%	1.45%	270	24	2.20%
MANAGED POOL - LAIF	65,000,000.00	65,106,783.11		4.76%		1	2.11%
AGENCIES	309,658,548.89	311,212,798.65		22.67%	1,825	668	2.15%
TREASURIES	447,512,112.40	452,766,750.00		32.76%	1,825	472	2.41%
MEDIUM TERM NOTES	359,074,333.87	363,589,483.27	30.00%	26.28%	1,825	713	2.66%
MONEY MARKET	15,059,142.07	15,059,142.07		1.10%		1	1.68%
TOTAL INVESTMENTS	1,366,121,259.45	1,377,868,707.10		100.00%		507	2.39%
CASH/BANK BALANCES	17,665,651.46	17,665,651.46					
TOTAL	1,383,786,910.91	1,395,534,358.56					

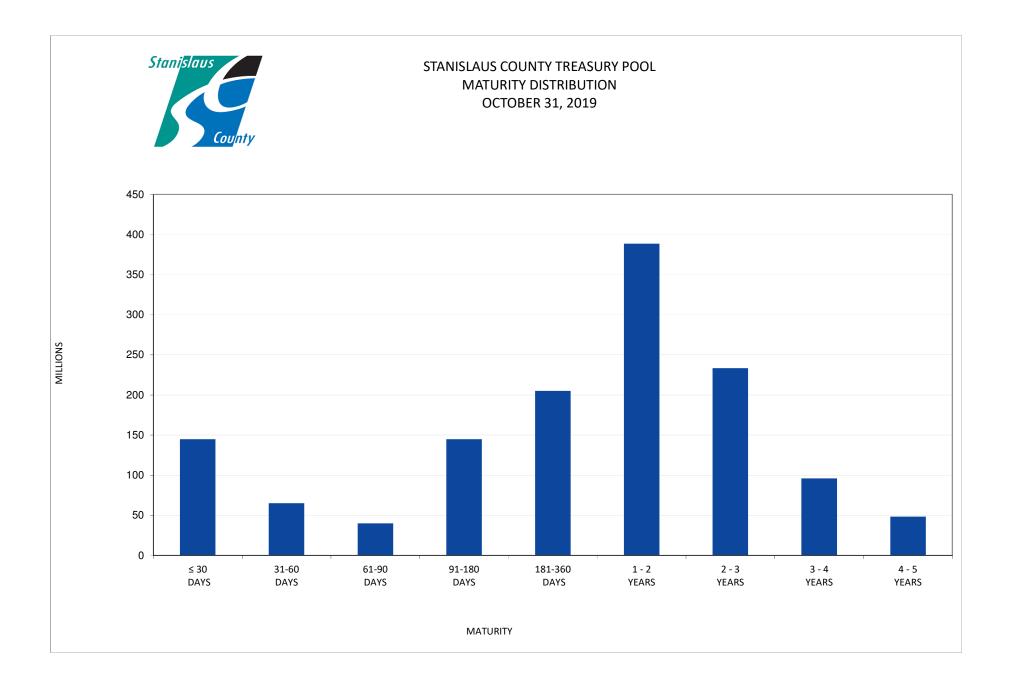






STANISLAUS COUNTY TREASURY POOLED INVESTMENTS COMPARISON OF YIELD TO MATURITY FOR EIGHT COMPARABLE COUNTIES OCTOBER 2018 - OCTOBER 2019







STANISLAUS COUNTY TREASURY POOL INTEREST ON INVESTMENTS OCTOBER 2019

	90110/11	90115	90125	90130/31	90132/33	90140	90165			
	CERTIFICATE OF	COMMERCIAL	MANAGED	AGENCIES	TREASURIES	MED. TERM	MONEY	SYMPRO		
DATE	DEPOSIT	PAPER	FUNDS	COUP./DISC.	COUP./DISC.	NOTES	MARKET	TOTAL	ORACLE	VARIANCE
1	\$-	\$-	\$-	\$ 131,250.00	\$-	\$-	\$-	\$ 131,250.00	\$ 131,250.00	\$-
2	-	-	-	-	-	-	34,680.49	34,680.49	34,680.49	-
3	-	-	-	-	-	-	-	-	-	-
4	-	-	-	-	-	-	-	-	-	-
5	-	-	-	-	-	-	-	-	-	-
6	-	-	-	-	-	-	-	-	-	-
7	-	-	-	-	-	-	-	-	-	-
8	-	-	-	-	-	-	-	-	-	-
9	-	-	-	-	-	-	-	-	-	-
10	-	-	-	-	-	-	-	-	-	-
11	-	-	-	-	-	-	-	-	-	-
12	-	-	-	-	-	-	-	-	-	-
13	-	-	-	-	-	-	-	-	-	-
14	-	-	-	-	-	-	-	-	-	-
15	-	-	-	-	215,163.04	835,550.00	-	1,050,713.04	1,050,713.04	-
16	-	-	-	-	-	-	-	-	-	-
17	-	-	-	-	-	-	-	-	-	-
18	-	-	223,526.59	-	-	140,742.85	-	364,269.44	364,269.44	-
19	-	-	-	-	-	-	-	-	-	-
20	-	-	-	-	-	-	-	-	-	-
21	-	-	-	-	-	112,500.00	-	112,500.00	112,500.00	-
22	-	-	-	-	-	110,180.98	-	110,180.98	110,180.98	-
23	-	-	-	-	-	-	-	-	-	-
24	-	-	-	-	-	-	-	-	-	-
25	-	251,594.44	-	-	-	49,611.25	-	301,205.69	301,205.69	-
26	-	-	-	-	-	-	-	-	-	-
27	-	-	-	-	-	-	-	-	-	-
28	-	-	-	-	-	444,027.78	-	444,027.78	444,027.78	-
29	-	-	-	-	-	-	-	-	-	-
30	-	-	-	-	-	-	-	-	-	-
31	-	-	-	15,136.66	519,390.44	(46,871.62)		487,655.48	487,655.48	-
TOTAL	\$-	\$ 251,594.44	\$ 223,526.59	\$ 146,386.66	\$ 734,553.48	\$ 1,645,741.24	\$ 34,680.49	\$ 3,036,482.90	\$ 3,036,482.90	\$-



Investments	Par Value	Market Value	Book Value	% of Portfolio	Term	Days to Maturity	YTM 360 Equiv.	
Negotiable CDs	150,000,000.00	150,158,750.00	150,000,000.00	10.98	362	122	2.439	
Commercial Paper DiscAmortizing	20,000,000.00	19,975,000.00	19,970,933.33	1.46	151	24	2.200	
Managed Pool Account	65,000,000.00	65,106,783.11	65,000,000.00	4.76	1	1	2.111	
Federal Agency Coupon Securities	306,255,000.00	311,212,798.65	309,658,548.89	22.66	1,011	668	2.145	
Treasury Coupon Securities	450,000,000.00	452,766,750.00	447,512,112.40	32.75	863	472	2.407	
Medium Term Notes	356,456,000.00	363,589,483.27	359,074,333.87	26.28	970	713	2.661	
Money Market Accounts	15,059,142.07	15,059,142.07	15,059,142.07	1.10	1	1	1.677	
- Investments	1,362,770,142.07	1,377,868,707.10	1,366,275,070.56	100.00%	809	507	2.393	

Total Earnings	October 31 Month Ending	Fiscal Year To Date
Current Year	2,749,517.45	11,329,804.63
Average Daily Balance	1,341,447,299.86	1,376,380,363.18
Effective Rate of Return	2.41%	2.44%

Reporting period 10/01/2019-10/31/2019

CUSIP	Investment #	Issuer	Average Balance	Purchase Date	Par Value	Market Value	Book Value	Stated Rate	ҮТМ 360		Days to Maturity	Maturity Date
Negotiable CDs												
53947CAR9	3544	Lloyds Bank Corp		11/16/2018	25,000,000.00	25,000,000.00	25,000,000.00	3.190	3.190	3.234	14	11/15/2019
22549LBD6	3485	Credit Suisse New Y	′ork	12/15/2017	25,000,000.00	25,023,500.00	25,000,000.00	2.370	2.370	2.403	45	12/16/2019
60710ADX7	3639	Mizuho Bank LTD/N	Y	08/30/2019	20,000,000.00	20,001,400.00	20,000,000.00	2.000	2.000	2.028	75 (01/15/2020
85325T7E9	3643	Standard Chartered	Bk NY	10/22/2019	15,000,000.00	14,998,050.00	15,000,000.00	1.970	1.970	1.997	115 (02/24/2020
63873NQ20	3591	Natixis Banque Pop	ular NY	03/26/2019	15,000,000.00	15,054,150.00	15,000,000.00	2.730	2.730	2.768	144 (03/24/2020
63873NQ61	3601	Natixis Banque Pop	ular NY	04/02/2019	20,000,000.00	20,072,800.00	20,000,000.00	2.700	2.700	2.738	153 (04/02/2020
53947CC71	3640	Lloyds TSB Bank PL	C NY	09/26/2019	15,000,000.00	15,002,100.00	15,000,000.00	2.080	2.080	2.109	238 (06/26/2020
53947CC89	3641	Lloyds TSB Bank PL	.C NY	09/27/2019	15,000,000.00	15,006,750.00	15,000,000.00	2.080	2.080	2.109	322 (09/18/2020
	Sub	total and Average	139,838,709.68		150,000,000.00	150,158,750.00	150,000,000.00		2.439	2.473	122	
Commercial Pa	per DiscAmortiz	zing										
62479MYR8	3635	MUFG Union Bank	NA	06/27/2019	20,000,000.00	19,975,000.00	19,970,933.33	2.180	2.200	2.231	24	11/25/2019
	Sub	total and Average	35,424,123.65		20,000,000.00	19,975,000.00	19,970,933.33	_	2.200	2.231	24	
Managed Pool A	Account											
SYS61	61	Local Agency Invest	ment Fund	_	65,000,000.00	65,106,783.11	65,000,000.00	2.140	2.111	2.140	1	
	Sub	total and Average	58,709,677.42		65,000,000.00	65,106,783.11	65,000,000.00		2.111	2.140	1	
Federal Agency	Coupon Securitie	es										
3133EJSU4	3519	Federal Farm Credit	Bank	06/26/2018	20,000,000.00	20,026,000.00	20,000,000.00	2.530	2.495	2.530	55	12/26/2019
3133EG3J2	3441	Federal Farm Credit	Bank	04/06/2017	20,000,000.00	19,995,400.00	20,002,262.98	1.550	1.469	1.489	70 (01/10/2020
3133EHCS0	3437	Federal Farm Credit	Bank	03/16/2017	20,000,000.00	20,010,200.00	20,000,000.00	1.700	1.677	1.700	136 (03/16/2020
3133EJW88	3547	Federal Farm Credit	Bank	11/26/2018	20,000,000.00	20,129,400.00	19,992,255.56	2.750	2.781	2.820	207 (05/26/2020
313383HU8	3548	Federal Home Loan	Bank	11/26/2018	20,000,000.00	20,023,000.00	19,870,182.37	1.750	2.799	2.838	224 (06/12/2020
313370US5	3549	Federal Home Loan	Bank	11/26/2018	20,000,000.00	20,213,600.00	20,000,000.00	2.875	2.834	2.874	315 (09/11/2020
3130ACE26	3585	Federal Home Loan	Bank	02/15/2019	9,805,000.00	9,782,056.30	9,704,523.30	1.375	2.498	2.533	332 (09/28/2020
3130AEWA4	3583	Federal Home Loan	Bank	02/15/2019	10,000,000.00	10,089,300.00	10,008,278.16	2.625	2.497	2.531	335	10/01/2020
3133EHW58	3481	Federal Farm Credit	Bank	11/27/2017	25,000,000.00	25,080,250.00	24,988,831.02	1.900	1.916	1.943	392 ⁻	11/27/2020
3133EJ2R9	3559	Federal Farm Credit	Bank	12/14/2018	20,000,000.00	20,218,800.00	19,990,260.83	2.750	2.757	2.795	409	12/14/2020
3130A0EN6	3608	Federal Home Loan	Bank	04/10/2019	9,355,000.00	9,607,304.35	9,459,287.79	2.875	2.294	2.326	770	12/10/2021
3130A0EN6	3620	Federal Home Loan	Bank	05/28/2019	5,260,000.00	5,401,862.20	5,341,641.60	2.875	2.086	2.115	770	12/10/2021
313378WG2	3607	Federal Home Loan	Bank	04/10/2019	15,000,000.00	15,319,650.00	15,053,984.30	2.500	2.360	2.393	861 (03/11/2022
3130AH6Q1	3642	Federal Home Loan	Bank	09/30/2019	10,000,000.00	10,005,500.00	9,988,217.52	1.560	1.590	1.612	978 (07/06/2022
313380GJ0	3627	Federal Home Loan	Bank	05/29/2019	10,000,000.00	10,127,900.00	9,964,194.24	2.000	2.101	2.130	1,043 (09/09/2022
3133EGWJ0	3621	Federal Farm Credit	Bank	05/29/2019	5,695,000.00	5,680,876.40	5,577,174.63	1.400	2.111	2.140	1,063 (09/29/2022
313383QR5	3649	Federal Home Loan	Bank	10/31/2019	5,340,000.00	5,663,657.40	5,707,442.43	3.250	1.621	1.644	1,316 (06/09/2023

Portfolio POOL AC

Report Ver. 7.3.6.1

PM (PRF_PM2) 7.3.0

CUSIP	Investment #	Issuer	Average Balance	Purchase Date	Par Value	Market Value	Book Value	Stated Rate	YTM 360		Days to Maturity	Maturity Date
Federal Agency	y Coupon Securitie	s										
3135G0U43	3646	Federal National Me	ortgage Asso	10/30/2019	15,000,000.00	15,732,600.00	15,727,518.32	2.875	1.653	1.676	1,411 (09/12/2023
31422BNM8	3647	Farmer Mac		10/30/2019	5,800,000.00	5,820,242.00	5,786,379.47	1.630	1.668	1.691	1,459 ⁻	10/30/2023
3130A1XJ2	3645	Federal Home Loar	Bank	10/25/2019	20,000,000.00	21,142,800.00	21,317,039.23	2.875	1.603	1.625	1,687 (06/14/2024
3130A2UW4	3644	Federal Home Loar	Bank	10/25/2019	20,000,000.00	21,142,400.00	21,179,075.14	2.875	1.657	1.680	1,778 (09/13/2024
	Subt	otal and Average	251,098,773.00	-	306,255,000.00	311,212,798.65	309,658,548.89	-	2.145	2.174	668	
Treasury Coup	on Securities											
912828U32	3430	U S Treasury Secu	rities	12/19/2016	20,000,000.00	19,993,400.00	19,995,876.53	1.000	1.531	1.552	14	11/15/2019
912828U73	3431	U S Treasury Secu		12/28/2016	20,000,000.00	19,989,400.00	19,995,552.22	1.375	1.543	1.564	44	12/15/2019
912828H52	3557	U S Treasury Secu		12/06/2018	10,000,000.00	9,991,400.00	9,964,133.43	1.250	2.689	2.726		01/31/2020
912828W22	3442	U S Treasury Secu		04/07/2017	20,000,000.00	19,982,800.00	19,996,759.48	1.375	1.414	1.434		02/15/2020
9128283Y4	3556	U S Treasury Secu		12/06/2018	10,000,000.00	10,019,900.00	9,984,242.68	2.250	2.715	2.753		02/29/2020
912828X21	3554	U S Treasury Secu	rities	12/03/2018	15,000,000.00	14,994,750.00	14,913,867.19	1.500	2.754	2.793	166 (04/15/2020
9128282J8	3551	U S Treasury Secu		11/30/2018	15,000,000.00	14,987,700.00	14,865,334.11	1.500	2.772	2.810		07/15/2020
912828Y46	3552	U S Treasury Secu	rities	11/30/2018	15,000,000.00	15,111,900.00	14,979,509.77	2.625	2.774	2.812	273 (07/31/2020
912828L32	3529	U S Treasury Secu	rities	09/19/2018	20,000,000.00	19,962,600.00	19,771,506.32	1.375	2.758	2.796	304 (08/31/2020
912828WC0	3527	U S Treasury Secu	rities	09/19/2018	20,000,000.00	20,027,400.00	19,794,678.67	1.750	2.777	2.816	365 ⁻	10/31/2020
912828A83	3582	U S Treasury Secu	rities	02/15/2019	10,000,000.00	10,085,900.00	9,984,110.59	2.375	2.480	2.515	426 ⁻	12/31/2020
9128283X6	3567	U S Treasury Secu	rities	12/13/2018	15,000,000.00	15,124,800.00	14,906,825.45	2.250	2.711	2.749	472 (02/15/2021
912828P87	3565	U S Treasury Secu	rities	12/13/2018	15,000,000.00	14,908,650.00	14,687,109.38	1.125	2.732	2.770	485 (02/28/2021
9128284B3	3569	U S Treasury Secu	rities	12/21/2018	15,000,000.00	15,157,050.00	14,946,229.30	2.375	2.609	2.645	500 (03/15/2021
912828C57	3570	U S Treasury Secu	rities	12/21/2018	15,000,000.00	15,136,500.00	14,922,624.54	2.250	2.588	2.624	516 (03/31/2021
912828R77	3573	U S Treasury Secu	rities	12/26/2018	15,000,000.00	14,948,400.00	14,722,295.12	1.375	2.552	2.588	577 (05/31/2021
9128284T4	3571	U S Treasury Secu	rities	12/21/2018	15,000,000.00	15,246,750.00	14,996,472.48	2.625	2.604	2.640	592 (06/15/2021
912828WR7	3574	U S Treasury Secu	rities	12/26/2018	15,000,000.00	15,134,250.00	14,896,725.93	2.125	2.517	2.552	607 (06/30/2021
912828Y20	3580	U S Treasury Secu	rities	01/15/2019	15,000,000.00	15,260,700.00	15,025,183.59	2.625	2.488	2.523	622 (07/15/2021
912828WY2	3575	U S Treasury Secu	rities	12/27/2018	15,000,000.00	15,173,400.00	14,921,785.83	2.250	2.522	2.557	638 (07/31/2021
9128282F6	3576	U S Treasury Secu	rities	12/27/2018	15,000,000.00	14,879,850.00	14,619,881.72	1.125	2.543	2.578	669 (08/31/2021
912828D72	3579	U S Treasury Secu	rities	01/15/2019	15,000,000.00	15,115,950.00	14,860,665.30	2.000	2.503	2.537	669 (08/31/2021
9128285A4	3587	U S Treasury Secu	rities	02/28/2019	15,000,000.00	15,328,200.00	15,069,768.10	2.750	2.458	2.492	684 (09/15/2021
912828F21	3588	U S Treasury Secu	rities	02/28/2019	15,000,000.00	15,156,450.00	14,897,772.77	2.125	2.466	2.500	699 (09/30/2021
912828F96	3604	U S Treasury Secu	rities	04/05/2019	15,000,000.00	15,130,050.00	14,912,554.05	2.000	2.270	2.302	730 ⁻	10/31/2021
912828G53	3605	U S Treasury Secu	rities	04/05/2019	20,000,000.00	20,139,800.00	19,828,435.86	1.875	2.268	2.299	760 [~]	11/30/2021
9128285R7	3606	U S Treasury Secu	rities	04/05/2019	15,000,000.00	15,343,950.00	15,101,530.28	2.625	2.262	2.294	775 <i>'</i>	12/15/2021
9128286C9	3612	U S Treasury Secu	rities	04/29/2019	15,000,000.00	15,321,750.00	15,080,628.73	2.500	2.225	2.256	837 (02/15/2022
912828W55	3613	U S Treasury Secur	rities	04/29/2019	15,000,000.00	15,113,100.00	14,870,052.98	1.875	2.236	2.267	850 (02/28/2022

Portfolio POOL AC PM (PRF_PM2) 7.3.0

CUSIP	Investment #	Issuer	Average Balance	Purchase Date	Par Value	Market Value	Book Value	Stated Rate	YTM 360		Days to Maturity	
	Subto	otal and Average 456	,451,913.76		450,000,000.00	452,766,750.00	447,512,112.40		2.407	2.440	472	
Medium Term	Notes											
14912L6J5	3484	Caterpillar Financial Service		12/15/2017	7,695,000.00	7,696,077.30	7,690,479.57	2.000	2.145	2.175	125 (03/05/2020
14912L6J5	3581	Caterpillar Financial Service		02/15/2019	2,411,000.00	2,411,337.54	2,405,539.97	2.000	2.634	2.671	125 (03/05/2020
06051GFN4	3491	Bank of America Corp		12/29/2017	10,000,000.00	10,017,000.00	10,001,798.08	2.250	2.180	2.210	172 (04/21/2020
63254AAV0	3537	National Australia Bank/NY		09/28/2018	10,000,000.00	10,013,400.00	9,946,366.16	2.125	3.074	3.117	203 (05/22/2020
24422ETS8	3534	John Deere		09/26/2018	9,000,000.00	8,999,100.00	8,946,796.20	1.950	2.861	2.900	234 (06/22/2020
40428HPV8	3545	HSBC		11/20/2018	8,000,000.00	8,056,400.00	7,969,832.35	2.750	3.213	3.258	280 (08/07/2020
857477AS2	3555	State Street Corp		12/06/2018	5,000,000.00	5,026,850.00	4,971,088.97	2.550	3.255	3.300	291 (08/18/2020
4042Q1AE7	3610	HSBC		04/12/2019	10,804,000.00	11,052,600.04	10,981,580.87	4.875	2.762	2.800	297 (08/24/2020
931142CZ4	3553	Walmart Inc		12/04/2018	3,053,000.00	3,097,146.38	3,060,062.25	3.250	2.964	3.005	359 <i>`</i>	10/25/2020
14912L6N6	3546	Caterpillar Financial Service		11/26/2018	6,000,000.00	6,035,940.00	5,956,464.95	2.500	3.186	3.230	378 <i>`</i>	11/13/2020
24422ETZ2	3542	John Deere		11/20/2018	11,695,000.00	11,771,485.30	11,586,541.67	2.350	3.121	3.164	434 (01/08/2021
21688AAF9	3538	Rabobank USA		09/28/2018	20,000,000.00	20,151,400.00	19,800,659.93	2.500	3.311	3.357	445 (01/19/2021
24422ESL4	3572	John Deere		12/26/2018	5,000,000.00	5,062,250.00	4,979,956.73	2.800	3.068	3.110	489 (03/04/2021
89236TEU5	3560	Toyota Motor Credit Corp		12/11/2018	15,000,000.00	15,235,200.00	14,931,836.22	2.950	3.232	3.277	529 (04/13/2021
89236TEU5	3595	Toyota Motor Credit Corp		03/27/2019	10,000,000.00	10,156,800.00	10,073,902.72	2.950	2.391	2.424	529 (04/13/2021
21688AAN2	3564	Cooperatieve Rabobank UA		12/12/2018	10,000,000.00	10,179,100.00	9,951,010.54	3.125	3.423	3.470	542 (04/26/2021
69371RP26	3602	PACCAR Financial Corp		04/05/2019	1,238,000.00	1,263,156.16	1,246,029.91	3.100	2.623	2.659	556 (05/10/2021
857477AV5	3561	State Street Corp		12/11/2018	5,000,000.00	5,007,700.00	4,900,506.95	1.950	3.251	3.296	565 (05/19/2021
857477AV5	3577	State Street Corp		12/28/2018	2,709,000.00	2,713,171.86	2,659,227.08	1.950	3.146	3.190	565 (05/19/2021
857477AV5	3618	State Street Corp		05/03/2019	5,000,000.00	5,007,700.00	4,959,135.60	1.950	2.460	2.494	565 (05/19/2021
24422ERE1	3562	John Deere		12/11/2018	5,000,000.00	5,170,200.00	5,047,843.07	3.900	3.261	3.306	619 (07/12/2021
14912L6E6	3563	Caterpillar Financial Service		12/11/2018	9,000,000.00	9,125,100.00	8,924,470.87	2.750	3.194	3.239	658 (08/20/2021
24422ERH4	3594	John Deere		03/27/2019	15,000,000.00	15,387,900.00	15,183,247.06	3.150	2.467	2.501	714 <i>'</i>	10/15/2021
63254ABB3	3596	National Australia Bank/NY		03/29/2019	10,000,000.00	10,332,500.00	10,191,073.05	3.700	2.671	2.708	734 <i>`</i>	11/04/2021
24422EUQ0	3597	John Deere		03/29/2019	15,000,000.00	15,439,200.00	15,238,000.55	3.200	2.412	2.446	801 (01/10/2022
084670BF4	3598	Berkshire Hathaway Finance	Cor	04/01/2019	10,000,000.00	10,369,400.00	10,242,223.65	3.400	2.246	2.278	822 (01/31/2022
084670BF4	3603	Berkshire Hathaway Finance	Cor	04/05/2019	5,000,000.00	5,184,700.00	5,109,792.86	3.400	2.348	2.381	822 (01/31/2022
89236TFX8	3609	Toyota Motor Credit Corp		04/12/2019	12,200,000.00	12,462,666.00	12,193,730.22	2.650	2.635	2.672	893 (04/12/2022
89236TFX8	3619	Toyota Motor Credit Corp		05/06/2019	6,000,000.00	6,129,180.00	6,013,265.06	2.650	2.520	2.555	893 (04/12/2022
69371RP83	3626	PACCAR Financial Corp		05/29/2019	9,845,000.00	10,041,210.85	9,914,775.04	2.650	2.382	2.415		05/10/2022
14912L5F4	3614	Caterpillar Financial Service		04/29/2019	5,506,000.00	5,638,914.84	5,544,542.50	2.850	2.531	2.566	943 (06/01/2022
49327M2S2	3616	Key Bank NA		04/30/2019	4,100,000.00	4,140,467.00	4,073,880.18	2.400	2.620	2.656		06/09/2022
88579YAF8	3617	3M Company		05/02/2019	10,000,000.00	10,084,000.00	9,867,108.47	2.000	2.489	2.524		06/26/2022
665859AN4	3629	Northern Trust Corp		05/31/2019	10,000,000.00	10,141,900.00	10,009,380.19	2.375	2.307	2.339		08/02/2022
05253JAU5	3638	AUST & NZ BANKING GRP	NY	08/21/2019	15,000,000.00	15,293,400.00	15,407,943.85	2.625	1.920	1.947	,	11/09/2022

Portfolio POOL AC PM (PRF_PM2) 7.3.0

CUSIP	Investmen	t # Issuer	Average Balance	Purchase Date	Par Value	Market Value	Book Value	Stated Rate	YTM 360		Days to Maturity	
Medium Term	Notes											
46625HJH4	3637	JP Morgan Chase B	ank	08/21/2019	15,000,000.00	15,529,200.00	15,559,032.63	3.200	2.046	2.074	1,181	01/25/2023
49327M2U7	3636	Key Bank NA		06/28/2019	22,200,000.00	23,157,930.00	22,971,164.86	3.375	2.256	2.287	1,222	03/07/2023
06406RAG2	3628	Bank of New York M	ellon Corp	05/30/2019	20,000,000.00	21,007,800.00	20,564,043.04	3.500	2.608	2.644	1,274	04/28/2023
	:	Subtotal and Average	375,763,550.34		356,456,000.00	363,589,483.27	359,074,333.87	_	2.661	2.698	713	
Money Market	Accounts											
SYS3505	3505	Dreyfus Treasury/Ag	ency Fund		15,059,142.07	15,059,142.07	15,059,142.07	1.700	1.677	1.700	1	
	:	Subtotal and Average	24,160,552.01		15,059,142.07	15,059,142.07	15,059,142.07		1.677	1.700	1	
		Total and Average	1,341,447,299.86		1,362,770,142.07	1,377,868,707.10	1,366,275,070.56		2.393	2.426	507	

Stanislaus County Pool 2019/20 Portfolio Management Activity By Type October 1, 2019 through October 31, 2019

Sest 3e43 Standard Chartered Bk NY 1,970 10/22/2019 15,000,000.00 0.00 Subtoral Subtoral 15,000,000.00 0.00 15,000,000.00 Commercial Pager Use:	CUSIP	Investment #	Issuer	Stated Rate	Transaction Date	Purchases or Deposits	Redemptions or Withdrawals	Balance		
Subtotal 15,000,00,00 0.00 150,000,00,00 Commercial Paper DiscAmortizing 24.79 M(XP) 361 MUFG Union Bank NA 2.50 10/25/2019 0.00 20,000,000.00 19,970,933.33 danaged Pool Account (Monthly Summary) 5000 25,000,000.00 25,000,000.00 65,000,000.00 Subtotal 25,000,000.00 25,000,000.00 65,000,000.00 65,000,000.00 Cederal Agency Investment Fund 2.140 25,000,000.00 65,000,000.00 Subtotal 2.140 25,000,000.00 65,000,000.00 rederal Agency Investment Fund 2.140 25,000,000.00 65,000,000.00 rederal Agency Events 5,786,370.00 0.00 65,000,000.00 rederal Agency Events 10/30/2019 5,786,370.00 0.000 1330AUX_J 3844 Federal Home Loan Bank 2.875 10/25/2019 21,115,800.00 0.000 1333SOUK3 3849 Federal Home Loan Bank 3.270 10/35/2019 0.00 20,000,000.00 112824759 3422 U S Treasury Securities 0.00	Negotiable CDs									
Commercial Paper DiscAmortizing 12479MXR9 3611 MUFG Union Bank NA 2.530 10/25/2019 0.00 20,000,000.00 19,970,933.33 Managed Pool Account (Monthly Summary) SYS61 61 Local Agency Investment Fund 2.140 25,000,000.00 25,000,000.00 65,000,000.00 Subtotal 25,000,000.00 25,000,000.00 65,000,000.00 Subtotal 25,000,000.00 25,000,000.00 65,000,000.00 Subtotal 25,000,000.00 25,000,000.00 65,000,000.00 65,000,000.00 Subtotal 25,000,000.00 25,000,000.00 65,000,000.00 65,000,000.00 65,000,000.00 65,000,000.00 65,000,000.00 65,000,000.00 65,000,000.00 65,000,000.00 65,000,000.00 65,000,000.00 65,000,000.00 65,000,000.00 <th colspan<="" td=""><td>85325T7E9</td><td>3643</td><td>Standard Chartered Bk NY</td><td>1.970</td><td>10/22/2019</td><td>15,000,000.00</td><td>0.00</td><td></td><td></td></th>	<td>85325T7E9</td> <td>3643</td> <td>Standard Chartered Bk NY</td> <td>1.970</td> <td>10/22/2019</td> <td>15,000,000.00</td> <td>0.00</td> <td></td> <td></td>	85325T7E9	3643	Standard Chartered Bk NY	1.970	10/22/2019	15,000,000.00	0.00		
start of MAR9 3611 MUFG Union Bank NA 2,530 10/25/2019 0.00 20,000,000.00 1 Subtoal 0.00 20,000,000.00 19,970,933.33 Wanaged Pool Account (Monthly Summary) 2 25,000,000.00 25,000,000.00 19,970,933.33 SYS61 61 Local Agency Investment Fund 2.140 25,000,000.00 25,000,000.00 65,000,000.00 Federal Agency Courties Subtoal 2140 25,000,000.00 0.00 65,000,000.00 Federal Mome Loan Bank 2.875 10/25/2019 21,111,800.00 0.00 1000 1330AUX/2 3844 Federal Home Loan Bank 2.875 10/25/2019 21,111,800.00 0.00 1333SQRRS 3849 Federal Home Loan Bank 2.875 10/25/2019 21,111,800.00 0.000 1333SQRRS 3849 Federal Home Loan Bank 2.875 10/25/2019 21,011,800.00 0.000 1333SQRRS 3849 Federal Home Loan Bank 3.260 10/30/2019 5,033,66.00 0.000 309,658,548.89			Subtotal			15,000,000.00	0.00	150,000,000.00		
Subtotal 0.00 20.000,000.00 19,970,933.33 Managed Pool Account (Monthly Summary) State 25,000,000.00 25,000,000.00 State 25,000,000.00 25,000,000.00 65,000,000.00 State 25,000,000.00 25,000,000.00 65,000,000.00 Federal Agency Courtes 3447 Farmer Mac 1.630 10/30/2019 5,766,370.00 0.00 1303A2UW4 3644 Federal Home Loan Bank 2.875 10/25/2019 21,111,800.00 0.00 13333ORS 3649 Federal Home Loan Bank 2.875 10/32/2019 5,683,966.60 0.000 13333ORS 3649 Federal Home Loan Bank 2.875 10/32/2019 5,633,966.60 0.000 1338G0RS 3649 Federal Home Loan Bank 3.250 10/31/2019 5,633,966.60 0.000 1338G0R43 3649 Federal More Loan Bank 2.201 10/32/2019 0.00 20,000,000.00 14282M59 3422 U S Treasury Securities 1.000 10/15/2019 0.000 20,000,000.00	Commercial Par	per DiscAmortizi	ng							
Maraged Pool Account (Monthly Summary) SYS61 61 Local Agency Investment Fund 2.140 25,000,000.00 25,000,000.00 65,000,000.00 SyS61 61 Local Agency Investment Fund 2.140 25,000,000.00 25,000,000.00 65,000,000.00 Subtotal 2,000,000.00 0,000 Subtotal 2,000,000,00 2,000,000,000 2,000,000,000 Subtotal 0,000 20,000,000,000 2,000,000,000 2,000,000,000 2,000,000,000 2,000,000,000 2,000,000,000 2,000,000,000 2,000,000,000	62479MXR9	3611	MUFG Union Bank NA	2.530	10/25/2019	0.00	20,000,000.00			
SYS61 61 Local Agency Investment Fund 2.140 25,000,000.00 25,000,000.00 65,000,000.00 rederal Agency Coupon Securities			Subtotal			0.00	20,000,000.00	19,970,933.33		
Subtotal 25,000,000.00 25,000,000.00 65,000,000.00 Federal Agency C-upon Securities 1422BNM8 3647 Farmer Mac 1.630 10/30/2019 5,786,370.00 0.00 1304/2014/// 3044 Federal Home Loan Bank 2.875 10/25/2019 21,115,800.00 0.00 1303/01/J2 3645 Federal Home Loan Bank 2.875 10/25/2019 21,115,800.00 0.00 1333030R5 3649 Federal Home Loan Bank 3.280 10/31/2019 5.638,986.60 0.00 1333030R5 3649 Federal Nome Loan Bank 3.280 10/30/2019 15.670.500.00 0.00 1338020K3 3646 Federal Note Loan Bank 3.280 10/30/2019 5.338,986.60 0.00 13560143 3646 Federal National Mortgage Asso 2.875 10/30/2019 0.00 309,658,548.89 Intersury Coupon Securities Intersury Coupon Securities Intersury Coupon Securities Intersury Coupon Securities Interasury Coupon Securities 1.000	Managed Pool A	Account (Monthly	Summary)							
Note Securities 11422BNM8 3647 Farmer Mac 1.630 10/30/2019 5,786,370.00 0.00 1130AUUV4 3644 Federal Home Loan Bank 2.875 10/25/2019 21,115,800.00 0.00 1130AUUV4 3645 Federal Home Loan Bank 2.875 10/25/2019 21,111,800.00 0.00 1130AUUV4 3646 Federal Home Loan Bank 2.875 10/31/2019 5,638,986.60 0.00 11333G0R5 3649 Federal Home Loan Bank 3.250 10/31/2019 5,638,986.60 0.00 11333G0R5 3646 Federal Home Loan Bank 3.250 10/31/2019 15,670,500.00 0.00 Subtotal 69,323,456.60 0.00 309,658,548.89 Treasury Coupon Securities Iterasury Socurities 10/22/2019 0.00 20.000,000.00 447,512,112.40 Medium Term Notes Iterasury / Morgan Chase Bank 2.200 10/22/2019 0.00 10,000,000.00 9236TDH5 3446	SYS61	61	Local Agency Investment Fund	2.140		25,000,000.00	25,000,000.00			
3647 Farmer Mac 1.630 10/30/2019 5,786,370.00 0.00 1130A2LWM4 3644 Federal Home Loan Bank 2.875 10/25/2019 21,115,800.00 0.000 1130A1XJ2 3645 Federal Home Loan Bank 2.875 10/25/2019 21,111,800.00 0.000 1130A1XJ2 3646 Federal Home Loan Bank 2.875 10/25/2019 21,111,800.00 0.000 11333302R5 3646 Federal Home Loan Bank 3.250 10/31/2019 5,638,986.60 0.000 1133500U43 3646 Federal Mational Mortgage Asso 2.875 10/30/2019 15,670,500.00 0.000 Treasury Coupon Securities 1/2828T59 3422 U S Treasury Securities 1/2828T59 3422 U S Treasury Securities 1/2828T59 3442 U S Treasury Securities 1/2828T59 3422 U S Treasury Securities 1/2828T59 3442 J Morgan Chase Bank 2.200 10/25/2019 0.00 10,000,000.00 447,512,112.40 Wedium Term Notes 1 <td colspa<="" td=""><td></td><td></td><td>Subtotal</td><td></td><td></td><td>25,000,000.00</td><td>25,000,000.00</td><td>65,000,000.00</td><td></td></td>	<td></td> <td></td> <td>Subtotal</td> <td></td> <td></td> <td>25,000,000.00</td> <td>25,000,000.00</td> <td>65,000,000.00</td> <td></td>			Subtotal			25,000,000.00	25,000,000.00	65,000,000.00	
3130A2UW4 3644 Federal Home Loan Bank 2.875 10/25/2019 21,115,800.00 0.00 3130A1XJ2 3645 Federal Home Loan Bank 2.875 10/25/2019 21,111,800.00 0.00 313363QR5 3649 Federal Home Loan Bank 2.875 10/25/2019 21,115,800.00 0.00 313363QR5 3649 Federal Home Loan Bank 3.250 10/31/2019 5,638,986.60 0.00 Interview Subotal subotal 2.875 10/30/2019 5,638,986.60 0.00 Subotal 2.875 10/30/2019 15,670,500.00 0.00 Subotal 2.875 10/30/2019 0.00 20,000,000.00 Freasury Coupon Securities 112828T59 3422 U S Treasury Securities 1.000 10/15/2019 0.00 20,000,000.00 447,512,112.40 Medium Term Notes IN12828T59 3445 Toyota Motor Credit Corp 1.550 10/18/2019 0.00 10,003,000.00 92,300,000.00 92,300,000.00 92,300,000.00 92,300,000.00 92,300,000.00	Federal Agency	Coupon Securitie	s							
3130A1XJ2 3645 Federal Home Loan Bank 2.875 10/25/2019 21,111,800.00 0.00 113383QR5 3649 Federal Home Loan Bank 3.250 10/31/2019 5,538,986.60 0.00 113383QR5 3646 Federal National Mortgage Asso 2.875 10/30/2019 15,670,500.00 0.00 Intersumption of the Loan Bank 3.287 10/30/2019 15,670,500.00 0.00 Intersumption of the Loan Bank 3.287 10/30/2019 15,670,500.00 0.00 Intersumption of the Loan Bank 3.287 10/30/2019 15,670,500.00 0.00 Intersumption of the Loan Bank 3.287 10/30/2019 10/30/2019 0.00 309,658,548.89 Intersumption of the Loan Bank 2.00 10/15/2019 0.00 20,000,000.00 447,512,112.40 Intersumption of the Loan Bank 2.00 10/22/2019 0.00 10,003,000.00 447,512,112.40 Intersumption of the Loan Bank 2.00 10/22/2019 0.00 10,000,000.00 10,000,000.00 10,000,000.00 10,000,000.00 10,000,000.00 10,000,000.00	31422BNM8	3647	Farmer Mac	1.630	10/30/2019	5,786,370.00	0.00			
313333QR5 3649 Federal Home Loan Bank 3.250 10/31/2019 5,638,986.60 0.00 3135G0U43 3646 Federal National Mortgage Asso 2.875 10/30/2019 15,670,500.00 0.00 Subtotal 69,323,456.60 0.00 309,658,548.89 Treasury Coupon Securities P1/2828T59 3422 U S Treasury Securities 1.000 10/15/2019 0.00 20,000,000.00 447,512,112.40 Medium Term Notes I8127HAA7 3490 JP Morgan Chase Bank 2.200 10/22/2019 0.00 10,000,000.00 447,512,112.40 Medium Term Notes I8127HAA7 3490 JP Morgan Chase Bank 2.200 10/22/2019 0.00 10,000,000.00 9236TDH5 3445 Toyota Motor Credit Corp 1.550 10/18/2019 0.00 7,930,000.00 9236TDH5 3446 Toyota Motor Credit Corp 1.550 10/18/2019 0.00 7,930,000.00 9236TDH5 3446 Toyota Motor Credit Corp 1.550 10/18/2019 0.00 7,930,000.00 359,074,333.87 9236TDH5 3446 <	3130A2UW4	3644	Federal Home Loan Bank	2.875	10/25/2019	21,115,800.00	0.00			
333560U43 3648 Federal National Mortgage Asso 2.875 10/30/2019 15,670,500.00 0.00	3130A1XJ2	3645	Federal Home Loan Bank	2.875	10/25/2019	21,111,800.00	0.00			
Subtotal 69,323,456.60 0.00 309,658,548.89 Treasury Coupon Securities 0.00 20,000,000.00 447,512,112.40 912828759 3422 U S Treasury Securities 1.000 10/15/2019 0.00 20,000,000.00 Subtotal 0.00 20,000,000.00 447,512,112.40 Medium Term Notes 1.000 10/22/2019 0.00 10,003,000.00 18127HAA7 3490 JP Morgan Chase Bank 2.200 10/22/2019 0.00 10,003,000.00 18127HAA7 3490 JP Morgan Chase Bank 2.200 10/22/2019 0.00 10,003,000.00 192326TDH5 3445 Toyota Motor Credit Corp 1.550 10/18/2019 0.00 7,930,000.00 192326TDH5 3446 Toyota Motor Credit Corp 1.550 10/18/2019 0.00 7,930,000.00 192326TDH5 3446 Toyota Motor Credit Corp 1.550 10/18/2019 0.00 27,933,000.00 359,074,333.87 Money Market Accounts (Money Market Streasury/Agency Fund 1.700 146,106,581.65 16	313383QR5	3649	Federal Home Loan Bank	3.250	10/31/2019	5,638,986.60	0.00			
Treasury Coupon Securities J12828T59 3422 U S Treasury Securities 1.000 10/15/2019 0.00 20,000,000.00 Subtotal 0.00 20,000,000.00 447,512,112.40 Medium Term Notes	3135G0U43	3646	Federal National Mortgage Asso	2.875	10/30/2019	15,670,500.00	0.00			
M12828T59 3422 U S Treasury Securities 1.00 10/15/2019 0.00 20,000,000.00 Wedium Term Notes Subtotal 0.00 20,000,000.00 447,512,112.40 Medium Term Notes 1.00 10/22/2019 0.00 10,003,000.00 18127HAA7 3490 JP Morgan Chase Bank 2.200 10/22/2019 0.00 10,003,000.00 19226TDH5 3445 Toyota Motor Credit Corp 1.550 10/18/2019 0.00 7,930,000.00 19226TDH5 3446 Toyota Motor Credit Corp 1.550 10/18/2019 0.00 7,930,000.00 19226TDH5 3446 Toyota Motor Credit Corp 1.550 10/18/2019 0.00 7,930,000.00 19226TDH5 3446 Toyota Motor Credit Corp 1.550 10/18/2019 0.00 7,933,000.00 Subtotal O O 7,933,000.00 359,074,333.87 Money Market Accounts (Monthly Summary) Subtotal 1.700 146,106,581.65 164,136,175.67 15,059,142.07 SyS3505 3505 Dreyfus Treasury/Agency Fund 1.700 146,106,581.65 164,136,175.67 15,059,142.0			Subtotal			69,323,456.60	0.00	309,658,548.89		
Subtotal 0.00 20,000,000.00 447,512,112.40 Medium Term Notes	Treasury Coupo	on Securities								
Medium Term Notes 3490 JP Morgan Chase Bank 2.200 10/22/2019 0.00 10,003,000.00 39236TDH5 3445 Toyota Motor Credit Corp 1.550 10/18/2019 0.00 10,000,000.00 39236TDH5 3446 Toyota Motor Credit Corp 1.550 10/18/2019 0.00 7,930,000.00 Subtotal Toyota Motor Credit Corp 1.550 10/18/2019 0.00 7,930,000.00 Subtotal Toyota Motor Credit Corp 1.550 10/18/2019 0.00 7,930,000.00 359,074,333.87 Money Market Accounts (Monthly Summary) SYS3505 Stybital 1.700 146,106,581.65 164,136,175.67 Subtotal 1.700 146,106,581.65 164,136,175.67 Subtotal 1.700 146,106,581.65 164,136,175.67 Subtotal 146,106,581.65 164,136,175.67 15,059,142.07	912828T59	3422	U S Treasury Securities	1.000	10/15/2019	0.00	20,000,000.00			
18127HAA7 3490 JP Morgan Chase Bank 2.200 10/22/2019 0.00 10,003,000.00 18127HAA7 3445 Toyota Motor Credit Corp 1.550 10/18/2019 0.00 10,000,000.00 39236TDH5 3446 Toyota Motor Credit Corp 1.550 10/18/2019 0.00 7,930,000.00 39236TDH5 3446 Toyota Motor Credit Corp 1.550 10/18/2019 0.00 7,930,000.00 39236TDH5 3446 Toyota Motor Credit Corp 1.550 10/18/2019 0.00 7,930,000.00 Subtotal Voney Market Accounts (Monthly summary) SYS3505 3505 Dreyfus Treasury/Agency Fund 1.700 146,106,581.65 164,136,175.67			Subtotal			0.00	20,000,000.00	447,512,112.40		
39236TDH5 3445 Toyota Motor Credit Corp 1.550 10/18/2019 0.00 10,000,000.00 39236TDH5 3446 Toyota Motor Credit Corp 1.550 10/18/2019 0.00 7,930,000.00 Subtotal 0.00 27,933,000.00 Money Market Accounts (Monthly Summary) SYS3505 3505 Dreyfus Treasury/Agency Fund 1.700 146,106,581.65 164,136,175.67	Medium Term N	lotes								
39236TDH5 3446 Toyota Motor Credit Corp 1.550 10/18/2019 0.00 7,930,000.00 Subtotal 0.00 27,933,000.00 359,074,333.87 Money Market Accounts (Monthly Summary) 1.700 146,106,581.65 164,136,175.67 SYS3505 3505 Dreyfus Treasury/Agency Fund 1.700 146,106,581.65 164,136,175.67 Subtotal 1.700 146,106,581.65 164,136,175.67 15,059,142.07	48127HAA7	3490	JP Morgan Chase Bank	2.200	10/22/2019	0.00	10,003,000.00			
Subtotal 0.00 27,933,000.00 359,074,333.87 Money Market Accounts (Monthly Summary)	89236TDH5	3445	Toyota Motor Credit Corp	1.550	10/18/2019	0.00	10,000,000.00			
Money Market Accounts (Monthly Summary) SYS3505 3505 Dreyfus Treasury/Agency Fund 1.700 146,106,581.65 164,136,175.67 SyS3505 Subtotal 146,106,581.65 164,136,175.67 15,059,142.07	89236TDH5	3446	Toyota Motor Credit Corp	1.550	10/18/2019	0.00	7,930,000.00			
SYS3505 3505 Dreyfus Treasury/Agency Fund 1.700 146,106,581.65 164,136,175.67 Subtotal 146,106,581.65 164,136,175.67 15,059,142.07			Subtotal			0.00	27,933,000.00	359,074,333.87		
Subtotal 146,106,581.65 164,136,175.67 15,059,142.07	Money Market A	Accounts (Monthly	v Summary)							
	SYS3505	3505	Dreyfus Treasury/Agency Fund	1.700		146,106,581.65	164,136,175.67			
Total 255,430,038.25 257,069,175.67 1,366,275,070.56			Subtotal			146,106,581.65	164,136,175.67	15,059,142.07		
			Total			255,430,038.25	257,069,175.67	1,366,275,070.56		

Stanislaus County Pool 2019/20 Portfolio Management Activity Summary October 2018 through October 2019

Month End				Yield t	o Maturity	Managed	Number	Number		
	Year	Number of Securities	Total Invested	360 Equivalent	365 Equivalent	Pool Rate	of Investments Purchased	of Investments Redeemed	Average Term	Average Days to Maturity
October	2018	74	1,226,299,259.44	2.111	2.141	2.190	1	4	660	258
November	2018	80	1,373,602,971.28	2.257	2.288	2.260	11	3	627	270
December	2018	100	1,479,729,520.48	2.376	2.409	2.320	23	6	678	358
January	2019	96	1,409,073,455.20	2.402	2.435	2.390	2	6	687	365
February	2019	97	1,393,281,279.33	2.355	2.387	2.430	7	11	668	357
March	2019	92	1,426,513,455.42	2.394	2.427	2.440	6	3	661	361
April	2019	106	1,544,486,654.00	2.415	2.448	2.450	17	5	679	411
Мау	2019	111	1,560,572,231.49	2.443	2.477	2.450	11	4	723	467
June	2019	109	1,533,381,692.08	2.440	2.474	2.390	2	4	737	470
July	2019	105	1,399,031,132.21	2.440	2.473	2.370	0	4	784	483
August	2019	104	1,352,060,569.69	2.429	2.462	2.320	3	6	779	471
September	2019	101	1,367,346,225.31	2.415	2.448	2.250	3	3	759	452
October	2019	104	1,366,275,070.56	2.393	2.426	2.140	6	5	809	507
	Average	e 98	1,417,819,501.27	2.374%	2.407%	2.338	7	5	712	402

Report Ver. 7.3.6.1

Stanislaus County Pool 2019/20 Portfolio Management Distribution of Investments By Type October 2018 through October 2019

	October 2018	November		January 2019	February 2019	March 2019	April 2019	May 2019	June 2019	July 2019	August September		October	Average
Security Type		2018									2019	2019	2019	by Period
Certificates of Deposit - Bank														
Negotiable CDs	26.9	25.8	17.6	14.9	15.1	15.8	12.6	12.5	10.4	7.9	9.6	9.9	11.0	14.6%
Commercial Paper DiscAmortizing	4.1	5.1	4.0	4.2	4.3	5.2	7.4	6.1	6.5	6.1	4.4	2.9	1.5	4.7%
Bankers Acceptances -Amortizing														
Managed Pool Account	4.5	4.7	2.4	2.5	4.3	4.6	3.6	4.2	4.2	1.4	3.0	4.8	4.8	3.8%
Federal Agency Coupon Securities	25.3	25.5	25.1	24.9	25.4	22.7	21.3	20.4	20.8	22.8	18.5	17.6	22.7	22.5%
Federal Agency DiscAmortizing														
Treasury Coupon Securities	21.5	20.6	29.2	32.0	33.9	33.1	34.1	33.8	33.1	34.8	34.6	34.2	32.8	31.3%
Treasury Discounts -Amortizing														
Rolling Repurchase Agreements														
Repurchase Agreements - Term														
Medium Term Notes	16.9	16.9	19.7	20.0	15.1	18.0	18.7	21.4	23.3	25.5	28.7	28.3	26.3	21.4%
California Registered Warrants														
Money Market Accounts	0.9	1.3	2.1	1.5	2.0	0.7	2.3	1.7	1.7	1.6	1.3	2.4	1.1	1.6%
Municipal Anticipation Note														
Municipal Bonds														
Calif Local Agency Indebtedness														